

## 2023 Canada Variable List

## Contents

CensusPlus 2021	2
DemoStats 2023	13
DemoStats Trends 2016-2043	48
DaytimePop 2023	54
PRIZM 2023	55
HouseholdSpend 2023	57




## CensusPlus 2021

0 1		la	
Order	Variable	Description Description 2024	Category
2	A21TOTPOP	Population, 2021 Private Dwellings Occupied by Usual Residents, 2021	Basics
2	A21PODTOT A21PTT	Total Population Age	Basics Total Population by 5 Year Age and Sex
<u>م</u>	A21PT 014	Total 0 to 14 years	Total Population by 5 Year Age and Sex
5	A21PT 0 4	Total 0 to 14 years	Total Population by 5 Year Age and Sex
6	A21PT 5 9	Total 5 to 9 years	Total Population by 5 Year Age and Sex
7	A21PT1014	Total 10 to 14 years	Total Population by 5 Year Age and Sex
8	A21PT1564	Total 15 to 64 years	Total Population by 5 Year Age and Sex
9	A21PT1519	Total 15 to 19 years	Total Population by 5 Year Age and Sex
10	A21PT2024	Total 20 to 24 years	Total Population by 5 Year Age and Sex
11	A21PT2529	Total 25 to 29 years	Total Population by 5 Year Age and Sex
12	A21PT3034	Total 30 to 34 years	Total Population by 5 Year Age and Sex
13	A21PT3539	Total 35 to 39 years	Total Population by 5 Year Age and Sex
14	A21PT4044	Total 40 to 44 years	Total Population by 5 Year Age and Sex
15	A21PT4549	Total 45 to 49 years	Total Population by 5 Year Age and Sex
16	A21PT5054	Total 50 to 54 years	Total Population by 5 Year Age and Sex
17	A21PT5559	Total 55 to 59 years	Total Population by 5 Year Age and Sex
18	A21PT6064	Total 60 to 64 years	Total Population by 5 Year Age and Sex
19	A21PT65P	Total 65 Plus years	Total Population by 5 Year Age and Sex
20	A21PT6569	Total 65 to 69 years	Total Population by 5 Year Age and Sex
21	A21PT7074	Total 70 to 74 years	Total Population by 5 Year Age and Sex
22	A21PT7579	Total 75 to 79 years	Total Population by 5 Year Age and Sex
23	A21PT8084	Total 80 to 84 years	Total Population by 5 Year Age and Sex
24	A21PT85P	Total 85 Plus years	Total Population by 5 Year Age and Sex
25	A21PT8589	Total 85 to 89 years	Total Population by 5 Year Age and Sex
26	A21PT9094	Total 90 to 94 years	Total Population by 5 Year Age and Sex
27	A21PT9599	Total 95 to 99 years	Total Population by 5 Year Age and Sex
28	A21PT100U	Total 100 years and over	Total Population by 5 Year Age and Sex
29	A21PTTAVG	Average age of total population	Total Population by 5 Year Age and Sex
30	A21PTTMED	Median age of total population	Total Population by 5 Year Age and Sex
31	A21PMT	Total Male+ Age	Male+ Population by 5 Year Age and Sex
32	A21PM_014	Male+ 0 to 14 years	Male+ Population by 5 Year Age and Sex
33	A21PM_0_4	Male+ 0 to 4 years	Male+ Population by 5 Year Age and Sex
34	A21PM_5_9	Male+ 5 to 9 years	Male+ Population by 5 Year Age and Sex
35	A21PM1014	Male+ 10 to 14 years	Male+ Population by 5 Year Age and Sex
36	A21PM1564	Male+ 15 to 64 years	Male+ Population by 5 Year Age and Sex
37	A21PM1519	Male+ 15 to 19 years	Male+ Population by 5 Year Age and Sex
38	A21PM2024	Male+ 20 to 24 years	Male+ Population by 5 Year Age and Sex
39	A21PM2529	Male+ 25 to 29 years	Male+ Population by 5 Year Age and Sex
40	A21PM3034	Male+ 30 to 34 years	Male+ Population by 5 Year Age and Sex
41	A21PM3539	Male+ 35 to 39 years	Male+ Population by 5 Year Age and Sex
42	A21PM4044	Male+ 40 to 44 years	Male+ Population by 5 Year Age and Sex
43	A21PM4549	Male+ 45 to 49 years	Male+ Population by 5 Year Age and Sex
44	A21PM5054	Male+50 to 54 years	Male+ Population by 5 Year Age and Sex
45	A21PM5559	Male+55 to 59 years	Male+ Population by 5 Year Age and Sex
46	A21PM6064	Male+ 60 to 64 years	Male+ Population by 5 Year Age and Sex
47	A21PM65P	Male+ 65 Plus years	Male+ Population by 5 Year Age and Sex
48	A21PM6569	Male+ 65 to 69 years	Male+ Population by 5 Year Age and Sex
49	A21PM7074	Male+ 70 to 74 years	Male+ Population by 5 Year Age and Sex
50 51	A21PM7579 A21PM8084	Male+ 75 to 79 years Male+ 80 to 84 years	Male+ Population by 5 Year Age and Sex
52	A21PM85P		Male+ Population by 5 Year Age and Sex
53	A21PM8589	Male+ 85 Plus years  Male+ 85 to 89 years	Male+ Population by 5 Year Age and Sex Male+ Population by 5 Year Age and Sex
54	A21PM9094	Male+ 90 to 94 years	Male+ Population by 5 Year Age and Sex
55	A21PM9599	Male+ 95 to 99 years	Male+ Population by 5 Year Age and Sex
56	A21PM100U	Male+100 years and over	Male+ Population by 5 Year Age and Sex
57	A21PMTAVG	Average age of Male+ population	Male+ Population by 5 Year Age and Sex
58	A21PMTMED	Median age of Male+ population	Male+ Population by 5 Year Age and Sex
59	A21PFT	Total Female+ Age	Female+ Population by 5 Year Age and Sex
60	A21PF_014	Female+ 0 to 14 years	Female+ Population by 5 Year Age and Sex
61	A21PF_0_4	Female+ 0 to 4 years	Female+ Population by 5 Year Age and Sex
62	A21PF_5_9	Female+ 5 to 9 years	Female+ Population by 5 Year Age and Sex
63	A21PF1014	Female+ 10 to 14 years	Female+ Population by 5 Year Age and Sex
64	A21PF1564	Female+ 15 to 64 years	Female+ Population by 5 Year Age and Sex
65	A21PF1519	Female+ 15 to 19 years	Female+ Population by 5 Year Age and Sex
66	A21PF2024	Female+ 20 to 24 years	Female+ Population by 5 Year Age and Sex
67	A21PF2529	Female+ 25 to 29 years	Female+ Population by 5 Year Age and Sex
68	A21PF3034	Female+ 30 to 34 years	Female+ Population by 5 Year Age and Sex
69	A21PF3539	Female+ 35 to 39 years	Female+ Population by 5 Year Age and Sex
70	A21PF4044	Female+ 40 to 44 years	Female+ Population by 5 Year Age and Sex
71	A21PF4549	Female+ 45 to 49 years	Female+ Population by 5 Year Age and Sex
72	A21PF5054	Female+ 50 to 54 years	Female+ Population by 5 Year Age and Sex
73	A21PF5559	Female+ 55 to 59 years	Female+ Population by 5 Year Age and Sex
74	A21PF6064	Female+ 60 to 64 years	Female+ Population by 5 Year Age and Sex
75	A21PF65P	Female+ 65 Plus years	Female+ Population by 5 Year Age and Sex
76	A21PF6569	Female+ 65 to 69 years	Female+ Population by 5 Year Age and Sex
77	A21PF7074	Female+ 70 to 74 years	Female+ Population by 5 Year Age and Sex
78	A21PF7579	Female+ 75 to 79 years	Female+ Population by 5 Year Age and Sex
79	A21PF8084	Female+ 80 to 84 years	Female+ Population by 5 Year Age and Sex
80	A21PF85P	Female+ 85 Plus years	Female+ Population by 5 Year Age and Sex



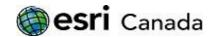
			In a
Order 81	Variable A21PF8589	Description Females 85 to 89 years	Category  Females Population by 5 Year Age and Sev
82	A21PF8589 A21PF9094	Female+ 85 to 89 years	Female+ Population by 5 Year Age and Sex Female+ Population by 5 Year Age and Sex
	A21PF9599	Female+ 90 to 94 years Female+ 95 to 99 years	Female+ Population by 5 Year Age and Sex
84	A21PF100U	Female+ 100 years and over	Female+ Population by 5 Year Age and Sex
85	A21PFTAVG	Average age of Female+ population	Female+ Population by 5 Year Age and Sex
86	A21PFTMED	Median age of Female+ population	Female+ Population by 5 Year Age and Sex
87	A21DWST	Total - Occupied private dwellings by structural type of dwelling	Occupied Private Dwellings by Structural Type
88	A21DWSSING	Single-detached house	Occupied Private Dwellings by Structural Type
89	A21DWSSEMI	Semi-detached house	Occupied Private Dwellings by Structural Type
90	A21DWSROW	Row house	Occupied Private Dwellings by Structural Type
91	A21DWSDPLEX	Apartment or flat in a duplex	Occupied Private Dwellings by Structural Type
92	A21DWSAPTU5	Apartment in a building that has fewer than five storeys	Occupied Private Dwellings by Structural Type
	A21DWSAPT5P	Apartment in a building that has five or more storeys	Occupied Private Dwellings by Structural Type
94	A21DWSOATT	Other single-attached house	Occupied Private Dwellings by Structural Type
	A21DWSMOVE	Movable dwelling	Occupied Private Dwellings by Structural Type
96	A21HST	Total number of private households by household size	Private Households by Household Size
97	A21HS1P	1 person	Private Households by Household Size
	A21HS2P	2 persons	Private Households by Household Size
99	A21HS3P	3 persons	Private Households by Household Size
	A21HS4P	4 persons	Private Households by Household Size
101 102	A21HS5PP A21MST	5 or more persons Total population 15 years and over by marital status	Private Households by Household Size  Marital Status
103	A21MSWP	Married or living with a common-law partner	Marital Status
103	A21MSMP	Married (and not separated)	Marital Status
104	A21MSCL	Living common law	Marital Status
106	A21MSNP	Not married and not living with a common-law partner	Marital Status
	A21MSSIN	Single (never legally married)	Marital Status
108	A21MSSEP	Separated Separated	Marital Status
109	A21MSDIV	Divorced	Marital Status
	A21MSWID	Widowed	Marital Status
111	A21TNT	Total number of private households by tenure	Occupied Private Dwellings by Tenure
112	A21TNOWN	Owner	Occupied Private Dwellings by Tenure
113	A21TNRENT	Renter	Occupied Private Dwellings by Tenure
	A21TNBAND	Band housing	Occupied Private Dwellings by Tenure
115	A21CONDOT	Total - Occupied private dwellings by condominium status	Condo Status
	A21CONDOY	Condominium	Condo Status
117	A21CONDON	Not condominium	Condo Status
	A21PCT	Total number of occupied private dwellings by period of construction	Occupied Private Dwellings by Period of Construction
119	A21PCT60	1960 or before	Occupied Private Dwellings by Period of Construction
	A21PCT6180	1961 to 1980	Occupied Private Dwellings by Period of Construction
121 122	A21PCT8190 A21PCT9100	1981 to 1990 1991 to 2000	Occupied Private Dwellings by Period of Construction
	A21PCT9100 A21PCT0105	2001 to 2005	Occupied Private Dwellings by Period of Construction Occupied Private Dwellings by Period of Construction
	A21PCT0610	2001 to 2003 2006 to 2010	Occupied Private Dwellings by Period of Construction
125	A21PCT1115	2011 to 2016	Occupied Private Dwellings by Period of Construction
	A21PCT1621	2016 to 2021	Occupied Private Dwellings by Period of Construction
127	A21MAT	Total number of private households by age group of primary household maintainers	Households by Maintainer Age
128	A21MA1524	15 to 24 years	Households by Maintainer Age
	A21MA2534	25 to 34 years	Households by Maintainer Age
130	A21MA3544	35 to 44 years	Households by Maintainer Age
131	A21MA4554	45 to 54 years	Households by Maintainer Age
132	A21MA5564	55 to 64 years	Households by Maintainer Age
133	A21MA6574	65 to 74 years	Households by Maintainer Age
	A21MA7584	75 to 84 years	Households by Maintainer Age
135	A21MA85P	85 years and over	Households by Maintainer Age
	A21HAT	Household After-tax Income groups for private households	Household Total Income After-Tax (Current Year)
	A21HAT_5	Household Income after-tax under 5,000 (Current Year \$)	Household Total Income After-Tax (Current Year)
138	A21HAT0510	Household Income after-tax \$5,000 to \$9,999 (Current Year \$)	Household Total Income After-Tax (Current Year)
139	A21HAT1015	Household Income after-tax \$10,000 to \$14,999 (Current Year \$)	Household Total Income After Tax (Current Year)
	A21HAT1520	Household Income after-tax \$15,000 to \$19,999 (Current Year \$)  Household Income after-tax \$20,000 to \$24,999 (Current Year \$)	Household Total Income After-Tax (Current Year)  Household Total Income After-Tax (Current Year)
141 142	A21HAT2025 A21HAT2530	Household Income after-tax \$20,000 to \$24,999 (Current Year \$)  Household Income after-tax \$25,000 to \$29,999 (Current Year \$)	Household Total Income After-Tax (Current Year)  Household Total Income After-Tax (Current Year)
	A21HAT3035	Household Income after-tax \$25,000 to \$29,999 (current Year \$)  Household Income after-tax \$30,000 to \$34,999 (Current Year \$)	Household Total Income After-Tax (Current Year)  Household Total Income After-Tax (Current Year)
	A21HAT3540	Household Income after-tax \$35,000 to \$34,999 (Current Year \$)	Household Total Income After-Tax (Current Year)  Household Total Income After-Tax (Current Year)
145	A21HAT4045	Household Income after-tax \$40,000 to \$44,999 (Current Year \$)	Household Total Income After-Tax (Current Year)
	A21HAT4550	Household Income after-tax \$45,000 to \$44,999 (Current Year \$)	Household Total Income After-Tax (Current Year)
	A21HAT5060	Household Income after-tax \$50,000 to \$59,999 (Current Year \$)	Household Total Income After-Tax (Current Year)
148	A21HAT6070	Household Income after-tax \$60,000 to \$69,999 (Current Year \$)	Household Total Income After-Tax (Current Year)
	A21HAT7080	Household Income after-tax \$70,000 to \$79,999 (Current Year \$)	Household Total Income After-Tax (Current Year)
	A21HAT8090	Household Income after-tax \$80,000 to \$89,999 (Current Year \$)	Household Total Income After-Tax (Current Year)
151	A21HAT90100	Household Income after-tax \$90,000 to \$99,999 (Current Year \$)	Household Total Income After-Tax (Current Year)
152	A21HAT100P	Household Income after-tax \$100,000 or over (Current Year \$)	Household Total Income After-Tax (Current Year)
	A21HAT10025	Household Income after-tax \$100,000 to \$124,999 (Current Year \$)	Household Total Income After-Tax (Current Year)
154	A21HAT12550	Household Income after-tax \$125,000 to \$149,999 (Current Year \$)	Household Total Income After-Tax (Current Year)
	A21HAT15000	Household Income after-tax \$150,000 or over (Current Year \$)	Household Total Income After-Tax (Current Year)
	A21HIT	Household Total Income groups for private households	Household Total Income (Current Year)
	A21HIT_5	Household Income under 5,000 (Current Year \$)	Household Total Income (Current Year)
156		Household Income under 5,000 (Current Year \$)  Household Income \$5,000 to \$9,999 (Current Year \$)	Household Total Income (Current Year) Household Total Income (Current Year)
156 157 158	A21HIT_5		



Order	Variable	Description	Category
161	A21HIT2025	Household Income \$20,000 to \$24,999 (Current Year \$)	Household Total Income (Current Year)
162	A21HIT2530	Household Income \$25,000 to \$29,999 (Current Year \$)	Household Total Income (Current Year)
163	A21HIT3035	Household Income \$30,000 to \$34,999 (Current Year \$)	Household Total Income (Current Year)
164	A21HIT3540	Household Income \$35,000 to \$39,999 (Current Year \$)	Household Total Income (Current Year)
165	A21HIT4045	Household Income \$40,000 to \$44,999 (Current Year \$)	Household Total Income (Current Year)
166 167	A21HIT4550	Household Income \$45,000 to \$49,999 (Current Year \$)	Household Total Income (Current Year)
168	A21HIT5060 A21HIT6070	Household Income \$50,000 to \$59,999 (Current Year \$)  Household Income \$60,000 to \$69,999 (Current Year \$)	Household Total Income (Current Year) Household Total Income (Current Year)
169	A21HIT7080	Household Income \$70,000 to \$79,999 (Current Year \$)	Household Total Income (Current Year)
	A21HIT8090	Household Income \$80,000 to \$79,999 (Current Year \$)	Household Total Income (Current Year)
171	A21HIT90100	Household Income \$90,000 to \$99,999 (Current Year \$)	Household Total Income (Current Year)
172	A21HIT100P	Household Income \$100,000 or over (Current Year \$)	Household Total Income (Current Year)
173	A21HIT10025	Household Income \$100,000 to \$124,999 (Current Year \$)	Household Total Income (Current Year)
174	A21HIT12550	Household Income \$125,000 to \$149,999 (Current Year \$)	Household Total Income (Current Year)
175	A21HIT15000	Household Income \$150,000 to \$199,000 (Current Year \$)	Household Total Income (Current Year)
176	A21HIT200P	Household Income \$200,000 or over (Current Year \$)	Household Total Income (Current Year)
177	A21HITAGG	Household Aggregate Income (Current Year \$)	Household Total Income (Current Year)
178	A21HITAVG	Household Average Income (Current Year \$)	Household Total Income (Current Year)
179	A21HPT	Total population in private households	Household Population by Age
180	A21HPT_014	Household Population - 0 to 14 years	Household Population by Age
181	A21HPT_0_4	Household Population - 0 to 4 years	Household Population by Age
182	A21HPT_5_9	Household Population - 5 to 9 years	Household Population by Age
183	A21HPT1014	Household Population - 10 to 14 years	Household Population by Age
184	A21HPT1564	Household Population - 15 to 64 years	Household Population by Age
185	A21HPT1519	Household Population - 15 to 19 years	Household Population by Age
186	A21HPT2024	Household Population - 20 to 24 years	Household Population by Age
187 188	A21HPT2529 A21HPT3034	Household Population - 25 to 29 years	Household Population by Age Household Population by Age
189		Household Population - 30 to 34 years	Household Population by Age Household Population by Age
190	A21HPT3539 A21HPT4044	Household Population - 35 to 39 years  Household Population - 40 to 44 years	Household Population by Age Household Population by Age
190	A21HPT4549	Household Population - 45 to 49 years	Household Population by Age
192	A21HPT5054	Household Population - 50 to 54 years	Household Population by Age
193	A21HPT5559	Household Population - 55 to 59 years	Household Population by Age
194	A21HPT6064	Household Population - 60 to 64 years	Household Population by Age
195	A21HPT65P	Household Population - 65 Plus years	Household Population by Age
196	A21HPT6569	Household Population - 65 to 69 years	Household Population by Age
197	A21HPT7074	Household Population - 70 to 74 years	Household Population by Age
198	A21HPT7579	Household Population - 75 to 79 years	Household Population by Age
199	A21HPT8084	Household Population - 80 to 84 years	Household Population by Age
200	A21HPT85P	Household Population - 85 Or Older	Household Population by Age
201	A21RELTOT	Total - Religion for the population in private households	Religion
201 202	A21RELBUD	Buddhist	Religion
201 202 203	A21RELBUD A21RELCHR	Buddhist Christian	Religion Religion
201 202 203 204	A21RELBUD A21RELCHR A21RELCHOTH	Buddhist Christian Christian, n.o.s.	Religion Religion Religion
201 202 203 204 205	A21RELBUD A21RELCHR A21RELCHOTH A21RELANA	Buddhist Christian Christian, n.o.s. Anabaptist	Religion Religion Religion Religion
201 202 203 204 205 206	A21RELBUD A21RELCHR A21RELCHOTH A21RELANA A21RELANG	Buddhist Christian Christian, n.o.s. Anabaptist Anglican	Religion Religion Religion Religion Religion Religion Religion
201 202 203 204 205 206 207	A21RELBUD A21RELCHR A21RELCHOTH A21RELANA A21RELANG A21RELBAP	Buddhist Christian Christian, n.o.s. Anabaptist Anglican Baptist	Religion Religion Religion Religion Religion Religion Religion Religion
201 202 203 204 205 206 207 208	A21RELBUD A21RELCHR A21RELCHOTH A21RELANA A21RELANG A21RELBAP A21RELCAT	Buddhist Christian Christian, n.o.s. Anabaptist Anglican Baptist Catholic	Religion Religion Religion Religion Religion Religion Religion Religion Religion
201 202 203 204 205 206 207 208 209	A21RELBUD A21RELCHR A21RELCHOTH A21RELANA A21RELANG A21RELBAP A21RELCAT A21RELCHOR	Buddhist Christian Christian, n.o.s. Anabaptist Anglican Baptist Catholic Christian Orthodox	Religion
201 202 203 204 205 206 207 208 209 210	A21RELBUD A21RELCHR A21RELCHOTH A21RELANA A21RELBAP A21RELBAP A21RELCAT A21RELCHOR A21RELCHOR	Buddhist Christian Christian, n.o.s. Anabaptist Anglican Baptist Catholic Christian Orthodox Jehovah's Witness	Religion
201 202 203 204 205 206 207 208 209	A21RELBUD A21RELCHR A21RELCHOTH A21RELANA A21RELANG A21RELBAP A21RELCAT A21RELCHOR	Buddhist Christian Christian, n.o.s. Anabaptist Anglican Baptist Catholic Christian Orthodox	Religion
201 202 203 204 205 206 207 208 209 210 211	A21RELBUD A21RELCHR A21RELCHOTH A21RELANA A21RELANG A21RELBAP A21RELCAT A21RELCHOR A21REUEH A21RELLAT A21RELLAT A21RELLAT	Buddhist Christian Christian, n.o.s. Anabaptist Anglican Baptist Catholic Christian Orthodox Jehovah's Witness Latter Day Saints Lutheran	Religion
201 202 203 204 205 206 207 208 209 210 211 212 213	A21RELBUD A21RELCHR A21RELCHOTH A21RELANA A21RELANG A21RELBAP A21RELCAT A21RELCHOR A21RELCHOR A21RELEH A21RELLHAT	Buddhist Christian Christian, n.o.s. Anabaptist Anglican Baptist Catholic Christian Orthodox Jehovah's Witness Latter Day Saints Lutheran Methodist and Wesleyan (Holiness)	Religion
201 202 203 204 205 206 207 208 209 210 211 212 213	A21RELBUD A21RELCHR A21RELCHOTH A21RELANA A21RELANG A21RELBAP A21RELCAT A21RELCHOR A21RELEH A21RELLAT A21RELLAT A21RELLAT A21RELLAT A21RELLUT A21RELLUT	Buddhist Christian Christian, n.o.s. Anabaptist Anglican Baptist Catholic Christian Orthodox Jehovah's Witness Latter Day Saints Lutheran	Religion
201 202 203 204 205 206 207 208 209 210 211 212 213 214	A21RELBUD A21RELCHR A21RELCHOTH A21RELANA A21RELANG A21RELBAP A21RELCHOR A21RELCHOR A21RELEH A21RELLAT A21RELLUT A21RELLUT A21RELMET A21RELPENT	Buddhist Christian, n.o.s. Anabaptist Anglican Baptist Catholic Christian Orthodox Jehovah's Witness Latter Day Saints Lutheran Methodist and Wesleyan (Holiness) Pentecostal and other Charismatic	Religion
201 202 203 204 205 206 207 208 209 210 211 212 213 214 215	A21RELBUD A21RELCHR A21RELCHOTH A21RELANG A21RELBAP A21RELBAP A21RELCHOR A21RELCHOR A21RELCHOR A21RELLH	Buddhist Christian Christian, n.o.s. Anabaptist Anglican Baptist Catholic Christian Orthodox Jehovah's Witness Latter Day Saints Lutheran Methodist and Wesleyan (Holiness) Pentecostal and other Charismatic Presbyterian	Religion
201 202 203 204 205 206 207 208 209 210 211 212 213 214 215	A21RELBUD A21RELCHR A21RELCHOTH A21RELANG A21RELANG A21RELBAP A21RELCHOR A21RELCHOR A21RELCHOR A21RELLEH A21RELLUT A21RELLUT A21RELLUT A21RELPENT A21RELPES A21RELREF	Buddhist Christian Christian, n.o.s. Anabaptist Anglican Baptist Catholic Christian Orthodox Jehovah's Witness Latter Day Saints Lutheran Methodist and Wesleyan (Holiness) Pentecostal and other Charismatic Presbyterian Reformed	Religion
201 202 203 204 205 206 207 208 209 210 211 212 213 214 215 216 217 218	A21RELBUD A21RELCHR A21RELCHOTH A21RELANA A21RELANG A21RELBAP A21RELCHOR A21RELCHOR A21RELLH A21RELLH A21RELLH A21RELLH A21RELLH A21RELBH	Buddhist Christian Christian, n.o.s. Anabaptist Anglican Baptist Catholic Christian Orthodox Jehovah's Witness Latter Day Saints Lutheran Methodist and Wesleyan (Holiness) Pentecostal and other Charismatic Presbyterian Reformed United Church Other Christian and Christian-related traditions Hindu	Religion
201 202 203 204 205 206 207 208 209 210 211 212 213 214 215 216 217 218 219 220	A21RELBUD A21RELCHR A21RELCHOTH A21RELANG A21RELANG A21RELBAP A21RELCHOR A21RELCHOR A21RELLEH A21RELLHT A21RELLHT A21RELLHT A21RELLUT A21RELBEPNT A21RELPENT A21RELPENT A21RELPENT A21RELUNI A21RELUNI A21RELUNI A21RELUNI A21RELUNI A21RELOTH A21RELOTH A21RELOTH A21RELHIND A21RELEWI	Buddhist Christian Christian, n.o.s. Anabaptist Anglican Baptist Catholic Christian Orthodox Jehovah's Witness Latter Day Saints Lutheran Methodist and Wesleyan (Holiness) Pentecostal and other Charismatic Presbyterian Reformed United Church Other Christian and Christian-related traditions Hindu Jewish	Religion
201 202 203 204 205 206 207 208 209 210 211 212 213 214 215 216 217 218 219 220 221	A21RELBUD A21RELCHR A21RELCHOTH A21RELANA A21RELANG A21RELANG A21RELANG A21RELANG A21RELCHOR A21RELCHOR A21RELUEH A21RELLUT A21RELLUT A21RELWET A21RELWET A21RELWET A21RELWET A21RELWET A21RELWERES A21RELWINI A21RELOTH A21RELOTH A21RELDEWI	Buddhist Christian Christian, n.o.s. Anabaptist Anglican Baptist Catholic Christian Orthodox Jehovah's Witness Latter Day Saints Lutheran Methodist and Wesleyan (Holiness) Pentecostal and other Charismatic Presbyterian Reformed United Church Other Christian and Christian-related traditions Hindu Jewish Muslim	Religion
201 202 203 204 205 206 207 208 209 210 211 212 213 214 215 216 217 218 219 220 220 221	A21RELBUD A21RELCHR A21RELCHOTH A21RELANA A21RELANG A21RELBAP A21RELCHOR A21RELCHOR A21RELLAT A21RELLUT A21RELLUT A21RELLUT A21RELPENT A21RELPENT A21RELPES A21RELPES A21RELBEF A21RELOTH A21RELUNI A21RELUNI A21RELUNI A21RELOTH A21RELEWUI A21RELEWUI A21RELEWUI A21RELEWUI A21RELEWUI A21RELEWUI A21RELEWUI A21RELBUNSL A21RELBUNSL	Buddhist Christian Christian, n.o.s. Anabaptist Anglican Baptist Catholic Christian Orthodox Jehovah's Witness Latter Day Saints Lutheran Methodist and Wesleyan (Holiness) Pentecostal and other Charismatic Presbyterian Reformed United Church Other Christian and Christian-related traditions Hindu Jewish Muslim Sikh	Religion
201 202 203 204 205 206 207 208 209 210 211 212 213 214 215 216 217 218 219 220 221	A21RELBUD A21RELCHR A21RELCHOTH A21RELANA A21RELANG A21RELANG A21RELANG A21RELCAT A21RELCHOR A21RELLAT A21RELLAT A21RELLAT A21RELLAT A21RELLAT A21RELBET	Buddhist Christian Christian, n.o.s. Anabaptist Anglican Baptist Catholic Christian Orthodox Jehovah's Witness Latter Day Saints Lutheran Methodist and Wesleyan (Holiness) Pentecostal and other Charismatic Presbyterian Reformed United Church Other Christian and Christian-related traditions Hindu Jewish Muslim Sikh Traditional (North American Indigenous) spirituality	Religion
201 202 203 204 205 206 207 208 209 210 211 212 213 214 215 216 217 218 219 220 221 222 223	A21RELBUD A21RELCHR A21RELCHOTH A21RELANG A21RELBAP A21RELBAP A21RELCHOR A21RELCHOR A21RELCHOR A21RELCHOR A21RELLHT A21RELLHT A21RELLHT A21RELLHT A21RELLHT A21RELBET A21RELPENT A21RELSENT	Buddhist Christian Christian, n.o.s. Anabaptist Anglican Baptist Catholic Christian Orthodox Jehovah's Witness Latter Day Saints Lutheran Methodist and Wesleyan (Holiness) Pentecostal and other Charismatic Presbyterian Reformed United Church Other Christian and Christian-related traditions Hindu Jewish Muslim Sikh Traditional (North American Indigenous) spirituality Other religions and spiritual traditions	Religion
201 202 203 204 205 206 207 208 209 210 211 212 213 214 215 216 217 218 219 220 221 222 223 224 225	A21RELBUD A21RELCHR A21RELCHOTH A21RELANG A21RELANG A21RELANG A21RELBAP A21RELCHOR A21RELCHOR A21RELUEH A21RELLUT A21RELLUT A21RELLUT A21RELPENT A21RELPENT A21RELPENT A21RELBEREF A21RELWIN A21RELBEREF A21RELWIN A21RELBEREF A21RELWIN A21RELBEREF A21RELWIN A21RELBEREF	Buddhist Christian, n.o.s. Christian, n.o.s. Anabaptist Anglican Baptist Catholic Christian Orthodox Jehovah's Witness Latter Day Saints Lutheran Methodist and Wesleyan (Holiness) Pentecostal and other Charismatic Presbyterian Reformed United Church Other Christian and Christian-related traditions Hindu Jewish Muslim Sikh Traditional (North American Indigenous) spirituality Other religions and spiritual traditions No religion and secular perspectives	Religion
201 202 203 204 205 206 207 208 209 210 211 212 213 214 215 216 217 218 219 220 221 222 223 224 225	A21RELBUD A21RELCHR A21RELCHOTH A21RELANA A21RELANG A21RELANG A21RELANG A21RELCHOR A21RELCHOR A21RELCHOR A21RELUEH A21RELLUT A21RELLUT A21RELUT A21RELWIT A21RELWIT A21RELWIT A21RELWINI A21RELUNI A21RELWINI A21RELWINI A21RELWINI A21RELWINI A21RELWINI A21RELWINI A21RELSIKH A21RELSIKH A21RELSIKH A21RELSIKH A21RELOTHE A21RELOTHE A21RELONN A21RELOTHE A21RELONN A21RELNON A21RELNON	Buddhist Christian Christian, n.o.s. Anabaptist Anglican Baptist Catholic Christian Orthodox Jehovah's Witness Latter Day Saints Lutheran Methodist and Wesleyan (Holiness) Pentecostal and other Charismatic Presbyterian Reformed United Church Other Christian and Christian-related traditions Hindu Jewish Muslim Sikh Traditional (North American Indigenous) spirituality Other religions and spiritual traditions No religion and secular perspectives Total number of census families in private households	Religion
201 202 203 204 205 206 207 208 209 210 211 212 213 214 215 216 217 218 219 220 220 221 222 223 224 225 226 227	A21RELBUD A21RELCHR A21RELCHOTH A21RELANA A21RELANG A21RELANG A21RELANG A21RELCHOR A21RELCHOR A21RELLAT A21RELLUT A21RELLUT A21RELLUT A21RELPENT A21RELPENT A21RELPENT A21RELPENT A21RELPENT A21RELOTH A21RELUNI A21RELOTH A21RELOTHE A21RELOTHE A21RELOTHE A21RELOTHE A21RELOTHE A21RELONN A21CFT A21CF2P	Buddhist Christian Christian, n.o.s. Anabaptist Anglican Baptist Catholic Christian Orthodox Jehovah's Witness Latter Day Saints Lutheran Methodist and Wesleyan (Holiness) Pentecostal and other Charismatic Presbyterian Reformed United Church Other Christian and Christian-related traditions Hindu Jewish Muslim Sikh Traditional (North American Indigenous) spirituality Other religions and spiritual traditions No religion and secular perspectives Total number of census families in private households Size of census family - 2 persons	Religion
201 202 203 204 205 206 207 208 209 210 211 212 213 214 215 216 217 218 219 220 221 222 223 224 225 226 227	A21RELBUD A21RELCHR A21RELCHOTH A21RELANG A21RELANG A21RELBAP A21RELBAP A21RELCHOR A21RELCHOR A21RELCHOR A21RELLOT A21RELLOT A21RELLOT A21RELLOT A21RELLOT A21RELLOT A21RELLOT A21RELLOT A21RELLOT A21RELPENT A21RELPENT A21RELPENT A21RELPENT A21RELPENT A21RELPENT A21RELPENT A21RELPENT A21RELOTH A21RELOTH A21RELOTH A21RELOTH A21RELOTH A21RELSIKH A21RELTRAD A21RELOTHE A21CETT A21CEP	Buddhist Christian Christian, n.o.s. Anabaptist Anglican Baptist Catholic Christian Orthodox Jehovah's Witness Latter Day Saints Lutheran Methodist and Wesleyan (Holiness) Pentecostal and other Charismatic Presbyterian Reformed United Church Other Christian and Christian-related traditions Hindu Jewish Muslim Sikh Traditional (North American Indigenous) spirituality Other religions and spiritual traditions No religion and secular perspectives Total number of census family - 2 persons Size of census family - 2 persons	Religion
201 202 203 204 205 206 207 208 209 210 211 212 213 214 215 216 217 218 220 221 222 223 224 225 226 227 228	A21RELBUD A21RELCHR A21RELCHOTH A21RELANG A21RELANG A21RELANG A21RELBAP A21RELCHOR A21RELLAT A21RELLOTH A21RELLAT A21RELLAT A21RELLUT A21RELLUT A21RELLOTH A21RELPENT A21RELPENT A21RELPENT A21RELPENT A21RELOTH A21RELOTH A21RELOTH A21RELIWI A21RELIWI A21RELIWI A21RELOTH A21RELOTHE A21RELOTHE A21RELOTHE A21RELOTHE A21RELOTHE A21RELOTHE A21RELOTHE A21RELOTHE A21CFT A21CF2P A21CF3P A21CF4P	Buddhist Christian Christian, n.o.s. Anabaptist Anglican Baptist Catholic Christian Orthodox Jehovah's Witness Latter Day Saints Lutheran Methodist and Wesleyan (Holiness) Pentecostal and other Charismatic Presbyterian Reformed United Church Other Christian and Christian-related traditions Hindu Jewish Muslim Sikh Traditional (North American Indigenous) spirituality Other religions and spiritual traditions No religion and secular perspectives Total number of census family - 2 persons Size of census family - 2 persons Size of census family - 4 persons	Religion
201 202 203 204 205 206 207 208 209 210 211 212 213 214 215 216 217 218 220 221 222 223 224 225 226 227 228 229 230	A21RELBUD A21RELCHR A21RELCHOTH A21RELANG A21RELANG A21RELANG A21RELBAP A21RELCHOR A21RELLEH A21RELLUT A21RELLUT A21RELLUT A21RELUT A21RELWIT A21RELWIT A21RELWIN A21RELWIN A21RELWIN A21RELWIN A21RELWIN A21RELWIN A21RELWIN A21RELWIN A21RELWIN A21RELOTH A21RELWIN A21RELOTH A21RELOTH A21RELOTH A21RELOTH A21RELOTH A21RELOTH A21RELOTH A21RELOTHE A21CF3P A21CF3P A21CF4P	Buddhist Christian Christian, n.o.s. Anabaptist Anglican Baptist Catholic Christian Orthodox Jehovah's Witness Latter Day Saints Lutheran Methodist and Wesleyan (Holiness) Pentecostal and other Charismatic Presbyterian Reformed United Church Other Christian and Christian-related traditions Hindu Jewish Muslim Sikh Traditional (North American Indigenous) spirituality Other religions and spiritual traditions No religion and secular perspectives Total number of census family - 2 persons Size of census family - 2 persons Size of census family - 3 persons Size of census family - 4 persons Size of census family - 5 or more persons	Religion
201 202 203 204 205 206 207 208 209 210 211 212 213 214 215 216 217 218 219 220 221 222 223 224 225 226 227 228 229 230 231	A21RELBUD A21RELCHR A21RELCHR A21RELCHOTH A21RELANA A21RELANG A21RELANG A21RELBAP A21RELCHOR A21RELLAT A21RELLUT A21RELLUT A21RELLUT A21RELBERF A21RELUT A21RELBERF A21RELWI A21RELWI A21RELWI A21RELWI A21RELWI A21RELOTH A21RELWI A21RELOTH A21CF2P A21CF3P A21CF3P A21CF5PP A21FSFAMT	Buddhist Christian Christian, n.o.s. Anabaptist Anglican Baptist Catholic Christian Orthodox Jehovah's Witness Latter Day Saints Lutheran Methodist and Wesleyan (Holiness) Pentecostal and other Charismatic Presbyterian Reformed United Church Other Christian and Christian-related traditions Hindu Jewish Muslim Sikh Traditional (North American Indigenous) spirituality Other religions and spiritual traditions No religion and secular perspectives Total number of census familiy - 3 persons Size of census family - 2 persons Size of census family - 4 persons Size of census family - 5 or more persons Total number of census familiy - 5 or more persons Size of census family - 5 or more persons Total number of census families in private households	Religion
201 202 203 204 205 206 207 208 209 210 211 212 213 214 215 216 217 218 219 220 221 222 223 224 225 226 227 228 229 230	A21RELBUD A21RELCHR A21RELCHR A21RELCHOTH A21RELANA A21RELANG A21RELBAP A21RELCHOR A21RELLAT A21RELLUT A21RELLUT A21RELLUT A21RELLUT A21RELPENT A21RELPENT A21RELPENT A21RELPES A21RELBEREF A21RELBUNI A21RELUNI A21RELOTH A21RELBUNI A21RELOTH A21RELBUNI A21RELOTH A21RELBUNI A21RELOTH A21RELOTHE A21RELOTHE A21RELOTHE A21RELOTHE A21RELOTHE A21CF3P A21CF3P A21CF3P A21CF5PP A21FSFAMT A21FSCOUP	Buddhist Christian, n.o.s. Christian, n.o.s. Anabaptist Anglican Baptist Catholic Christian Orthodox Jehovah's Witness Latter Day Saints Lutheran Methodist and Wesleyan (Holiness) Pentecostal and other Charismatic Presbyterian Reformed United Church Other Christian and Christian-related traditions Hindu Jewish Muslim Sikh Traditional (North American Indigenous) spirituality Other religions and spiritual traditions No religion and secular perspectives Total number of census familjes in private households Size of census family - 4 persons Size of census family - 5 or more persons Total number of census familjes in private households Total number of census familjes to private households	Religion
201 202 203 204 205 206 207 208 209 210 211 212 213 214 215 216 217 218 220 221 222 223 224 225 226 227 228 229 230 231	A21RELBUD A21RELCHR A21RELCHOTH A21RELANG A21RELANG A21RELBAP A21RELBAP A21RELCHOR A21RELCHOR A21RELGHOR A21RELGHOR A21RELUT A21RELUT A21RELUT A21RELPENT A21RELPENT A21RELPENT A21RELOTH A21RELOTHE A21RELOTHE A21RELOTHE A21RELOTHE A21RELOTHE A21RELOTHE A21RELOTHE A21RELOTHE A21RELOTHE A21RESHON A21CFT A21CF2P A21CF3P A21CF3P A21CF5PP A21FSFAMT A21FSGOUP A21FSMART	Buddhist Christian Christian, n.o.s. Anabaptist Anglican Baptist Catholic Christian Orthodox Jehovah's Witness Latter Day Saints Lutheran Methodist and Wesleyan (Holiness) Pentecostal and other Charismatic Presbyterian Reformed United Church Other Christian and Christian-related traditions Hindu Jewish Muslim Sikh Traditional (North American Indigenous) spirituality Other religions and spiritual traditions No religion and secular perspectives Total number of census families in private households Size of census family - 3 persons Size of census family - 5 or more persons Total number of census family - 5 or more persons Size of census family - 5 or more persons Total number of census family - 5 or more persons Total number of census family - 5 or more persons Total number of census family - 5 or more persons Total number of census family - 5 or more persons Total number of census family - 5 or more persons Total number of census families in private households Total couple families by family structure Family Households - Couples - Married	Religion Rel
201 202 203 204 205 206 207 208 209 210 211 212 213 214 215 216 217 218 219 220 221 222 223 224 225 226 227 228 229 230 231 233	A21RELBUD A21RELCHR A21RELCHOTH A21RELANG A21RELANG A21RELANG A21RELANG A21RELBAP A21RELCHOR A21RELUGH A21RELUGH A21RELUT A21RELUT A21RELUT A21RELPENT A21RELPENT A21RELPENT A21RELPENT A21RELWIN A21RELWIN A21RELWIN A21RELWIN A21RELOTH A21RELWIN A21RELOTH A21RELOTH A21RELOTH A21RELOTH A21RELOTH A21RELSIKH A21RELOTH A21RELOTHE A21RELOTHE A21RELOTHE A21RELOTHE A21RESING A21RESI	Buddhist Christian Christian, n.o.s. Anabaptist Anglican Baptist Catholic Christian Orthodox Jehovah's Witness Latter Day Saints Lutheran Methodist and Wesleyan (Holiness) Pentecostal and other Charismatic Presbyterian Reformed United Church Other Christian and Christian-related traditions Hindu Jewish Muslim Sikh Traditional (North American Indigenous) spirituality Other religions and spiritual traditions No religion and secular perspectives Total number of census familie s in private households Size of census family - 2 persons Size of census family - 3 persons Size of census family - 5 or more persons Total number of census family - 5 or more persons Total number of census families in private households Total couple families by family structure Family Households - Couples - Married Family Households - Married - without children	Religion Rel
201 202 203 204 205 206 207 208 209 210 211 212 213 214 215 216 217 218 220 221 222 223 224 225 226 227 228 229 230 231 231 232 233 234 235	A21RELBUD A21RELCHR A21RELCHOTH A21RELANG A21RELANG A21RELANG A21RELANG A21RELANG A21RELANG A21RELCHOR A21RELLEH A21RELLUT A21RELLUT A21RELLUT A21RELLUT A21RELWET A21RELWET A21RELWET A21RELWES A21RELWES A21RELWIN A21RELWINI A21RELWINI A21RELWINI A21RELOTH A21RELWINI A21RELOTH A21RELOTH A21RELOTH A21RELOTH A21RELOTH A21RELOTH A21RELOTHE A21RELOTHE A21RESISH A21RESI	Buddhist Christian, n.o.s. Anabaptist Anglican Baptist Catholic Christian Orthodox Jehovah's Witness Latter Day Saints Lutheran Methodist and Wesleyan (Holiness) Pentecostal and other Charismatic Presbyterian Reformed United Church Other Christian and Christian-related traditions Hindu Jewish Muslim Sikh Traditional (North American Indigenous) spirituality Other religions and spiritual traditions No religion and secular perspectives Total number of census families in private households Size of census family - 3 persons Size of census family - 3 persons Size of census family - 4 persons Size of census family - 5 or more persons Total number of census families in private households Total couple families by family structure Family Households - Married - without children Family Households - Married - without children Family Households - Married - without children	Religion Rel
201 202 203 204 205 206 207 208 209 210 211 212 213 214 215 216 217 218 219 220 221 222 223 224 225 226 227 228 229 230 231 232 233 234 235 236	A21RELBUD A21RELCHR A21RELCHR A21RELCHOTH A21RELANA A21RELANA A21RELANG A21RELBAP A21RELCHOR A21RELGHR A21RESGOUP A21CFSPP A21CFSPP A21CFSPP A21FSFAMT A21FSCOUP A21FSMARNC A21FSMARNC A21FSMARNC A21FSCOT	Buddhist Christian Christian, n.o.s. Anabaptist Anglican Baptist Catholic Christian Orthodox Jehovah's Witness Latter Day Saints Lutheran Methodist and Wesleyan (Holiness) Pentecostal and other Charismatic Presbyterian Reformed United Church Other Christian and Christian-related traditions Hindu Jewish Muslim Sikh Traditional (North American Indigenous) spirituality Other religions and spiritual traditions No religion and secular perspectives Total number of census familie in private households Size of census family - 2 persons Size of census family - 3 persons Size of census family - 5 or more persons Total number of census families in private households Total couple families by family structure Family Households - Married - with out children Family Households - Couples - Common-law	Religion Rel
201 202 203 204 205 206 207 208 209 210 211 212 213 214 215 216 217 218 219 220 221 222 223 224 225 226 227 228 229 230 231 232 233 234 235 236 237	A21RELBUD A21RELCHR A21RELCHR A21RELCHOTH A21RELANG A21RELANG A21RELBAP A21RELCHOR A21RELCHOR A21RELCHOR A21RELCHOR A21RELLOT A21RELLOT A21RELLOT A21RELLOT A21RELLOT A21RELLOT A21RELLOT A21RELWET A21RELPENT A21RELPENT A21RELPENT A21RELPENT A21RELPENT A21RELOTH A21RELOTH A21RELOTH A21RELOTH A21RELOTH A21RELOTHE A21RESPANT A21CF2P A21CF3P A21CF3P A21CF5PP A21CF5PP A21FSMARNC A21FSMARNC A21FSMARNC A21FSMARNC A21FSMARNC A21FSCPT A21FSCPT A21FSCPT A21FSCPT	Buddhist Christian Christian, n.o.s. Anabaptist Anglican Baptist Catholic Christian Orthodox Jehovah's Witness Latter Day Saints Lutheran Methodist and Wesleyan (Holiness) Pentecostal and other Charismatic Presbyterian Reformed United Church Other Christian and Christian-related traditions Hindu Jewish Muslim Sikh Traditional (North American Indigenous) spirituality Other religions and spiritual traditions No religion and secular perspectives Total number of census family - 2 persons Size of census family - 3 persons Size of census family - 5 or more persons Total number of census families in private households Total couple families p family structure Family Households - Couples - Married Family Households - Married - with children Family Households - Married - with children Family Households - Married - with children Family Households - Couples - Common-law Family Households - Compon-law Family Households - Common-law - without children	Religion Rel
201 202 203 204 205 206 207 208 209 210 211 212 213 214 215 216 217 2218 229 220 221 222 223 224 225 226 227 228 229 230 231 232 233 234 235 236 237 238	A21RELBUD A21RELCHR A21RELCHOTH A21RELANG A21RELANG A21RELANG A21RELANG A21RELANG A21RELANG A21RELANG A21RELAT A21RELUT A21RELUT A21RELUT A21RELUT A21RELPNT A21RELPENT A21RELPENT A21RELPENT A21RELPENT A21RELOTH A21RELWI A21RELWI A21RELWI A21RELWI A21RELOTH A21RELOTH A21RELOTH A21RELOTH A21RELOTH A21RELOTH A21RELOTH A21RESIKH A21RELOTH A21RELOTH A21RESIKH	Buddhist Christian Christian, n.o.s. Anabaptist Anglican Baptist Catholic Christian Orthodox Jehovah's Witness Latter Day Saints Lutheran Methodist and Wesleyan (Holiness) Pentecostal and other Charismatic Presbyterian Reformed United Church Other Christian and Christian-related traditions Hindu Jewish Muslim Sikh Traditional (North American Indigenous) spirituality Other religions and spiritual traditions No religion and secular perspectives Total number of census family - 2 persons Size of census family - 3 persons Size of census family - 4 persons Size of census family - 5 or more persons Total number of census families in private households Total couple families by family structure Family Households - Couples - Married Family Households - Married - without children Family Households - Married - without children Family Households - Common-law - without children	Religion Rel
201 202 203 204 205 206 207 208 210 211 212 213 214 215 216 217 221 221 221 222 223 224 225 226 227 228 229 230 231 232 233 234 235 236 237	A21RELBUD A21RELCHR A21RELCHR A21RELCHOTH A21RELANG A21RELANG A21RELBAP A21RELCHOR A21RELCHOR A21RELCHOR A21RELCHOR A21RELLOT A21RELLOT A21RELLOT A21RELLOT A21RELLOT A21RELLOT A21RELLOT A21RELWET A21RELPENT A21RELPENT A21RELPENT A21RELPENT A21RELPENT A21RELOTH A21RELOTH A21RELOTH A21RELOTH A21RELOTH A21RELOTHE A21RESPANT A21CF2P A21CF3P A21CF3P A21CF5PP A21CF5PP A21FSMARNC A21FSMARNC A21FSMARNC A21FSMARNC A21FSMARNC A21FSCPT A21FSCPT A21FSCPT A21FSCPT	Buddhist Christian Christian, n.o.s. Anabaptist Anglican Baptist Catholic Christian Orthodox Jehovah's Witness Latter Day Saints Lutheran Methodist and Wesleyan (Holiness) Pentecostal and other Charismatic Presbyterian Reformed United Church Other Christian and Christian-related traditions Hindu Jewish Muslim Sikh Traditional (North American Indigenous) spirituality Other religions and spiritual traditions No religion and secular perspectives Total number of census family - 2 persons Size of census family - 3 persons Size of census family - 5 or more persons Total number of census families in private households Total couple families p family structure Family Households - Couples - Married Family Households - Married - with children Family Households - Married - with children Family Households - Married - with children Family Households - Couples - Common-law Family Households - Compon-law Family Households - Common-law - without children	Religion Rel



	Variable	Description	Category
	A21FSMLPT	Male+ parent	Census Families by Family Structure
	A21FHFAMT A21FHCOUT	Total number of census family households in private households  Total couple family households by family structure and number of children	Census Family Households by Family Structure
	A21FHCOOT A21FHMART	Married couples	Census Family Households by Family Structure Census Family Households by Family Structure
	A21FHMARNC	Without children at home	Census Family Households by Family Structure
	A21FHMARWC	With children at home	Census Family Households by Family Structure
	A21FHCOMLT	Common-law couples	Census Family Households by Family Structure
248	A21FHCOMNC	Without children at home	Census Family Households by Family Structure
249	A21FHCOMWC	With children at home	Census Family Households by Family Structure
250	A21FHLPT	Total lone-parent families by sex of parent	Census Family Households by Family Structure
251	A21FHFLPT	Female+ parent	Census Family Households by Family Structure
_	A21FHMLPT	Male+ parent	Census Family Households by Family Structure
	A21CHTOT	Total Number of Children At Home	Total Children At Home by Age
	A21CH_0_4	Children At Home - 0 to 4 years	Total Children At Home by Age
	A21CH_5_9 A21CH1014	Children At Home - 5 to 9 years Children At Home - 10 to 14 years	Total Children At Home by Age Total Children At Home by Age
	A21CH1014 A21CH1519	Children At Home - 15 to 19 years	Total Children At Home by Age
	A21CH2024	Children At Home - 20 to 24 years	Total Children At Home by Age
	A21CH2529	Children At Home - 25 to 29 years	Total Children At Home by Age
	A21CH3034	Children At Home - 30 to 34 years	Total Children At Home by Age
261	A21CH3539	Children At Home - 35 to 39 years	Total Children At Home by Age
262	A21CH4044	Children At Home - 40 to 44 years	Total Children At Home by Age
	A21CH4549	Children At Home - 45 to 49 years	Total Children At Home by Age
	A21CH5054	Children At Home - 50 to 54 years	Total Children At Home by Age
	A21CH5559	Children At Home - 55 to 59 years	Total Children At Home by Age
	A21CH6064	Children At Home - 60 to 64 years	Total Children At Home by Age
	A21CH6569	Children At Home - 65 to 69 years	Total Children At Home by Age
	A21CH7074 A21CH7579	Children At Home - 70 to 74 years Children At Home - 75 to 79 years	Total Children At Home by Age Total Children At Home by Age
	A21CH7579 A21CH8084	Children At Home - 75 to 79 years  Children At Home - 80 to 84 years	Total Children At Home by Age  Total Children At Home by Age
	A21CH85P	Children At Home - 85 Or Older	Total Children At Home by Age
	A21HTCHHD		Households by Household Type
	A21HTCF1	One-Census family households without additional persons	Households by Household Type
	A21HTCF1P		Households by Household Type
	A21HTCFMULT		Households by Household Type
276	A21HTMULTGEN	Multigenerational households	Households by Household Type
277	A21HTCFNON	Non-census family households	Households by Household Type
	A21HTCFNON1P	One-person non-census family households	Households by Household Type
279	A21HTCFNON2PP	Two-or-more-person non-census family households	Households by Household Type
	A21AIDT	Total Household Population for Indigenous Identity	Indigenous Identity
	A21AIDABOR	Indigenous identity	Indigenous Identity
-	A21AIDSINR A21AIDFNAT	Single Indigenous responses First Nations (North American Indian)	Indigenous Identity Indigenous Identity
	A21AIDMETI	Métis	Indigenous Identity
	A21AIDINUK	Inuk (Inuit)	Indigenous Identity
	A21AIDMULT	Multiple Indigenous responses	Indigenous Identity
	A21AIDAIDX	Indigenous responses not included elsewhere	Indigenous Identity
288	A21AIDNAID	Non-Indigenous identity	Indigenous Identity
289	A21KOLT	Total Household Population for Knowledge of Official Languages	Knowledge of Official Languages
	A21KOLENGL	Official Languages - English only	Knowledge of Official Languages
	A21KOLFREN	Official Languages - French only	Knowledge of Official Languages
	A21KOLEF	Official Languages - English and French	Knowledge of Official Languages
	A21KOLNEF	Official Languages - Neither English nor French	Knowledge of Official Languages
	A21VMTT		Population by Visible Minority Status
$\overline{}$	A21VMTVMT A21VMTSASI	Visible Minority - Total visible minority population  Visible Minority - South Asian	Population by Visible Minority Status Population by Visible Minority Status
	A21VMTCHIN		Population by Visible Minority Status
	A21VMTBLAC	Visible Minority - Black	Population by Visible Minority Status
	A21VMTFILI	Visible Minority - Filipino	Population by Visible Minority Status
	A21VMTLAME		Population by Visible Minority Status
	A21VMTARAB		Population by Visible Minority Status
	A21VMTSEAS	Visible Minority - Southeast Asian	Population by Visible Minority Status
	A21VMTWASI	Visible Minority - West Asian	Population by Visible Minority Status
	A21VMTKORE	Visible Minority - Korean	Population by Visible Minority Status
	A21VMTJAPA	Visible Minority - Japanese	Population by Visible Minority Status
	A21VMTVMX		Population by Visible Minority Status
	A21VMTMULT A21VMTNVM	Visible Minority - Multiple visible minorities Visible Minority - Not a visible minority	Population by Visible Minority Status Population by Visible Minority Status
	A21VMTNVIVI A21CITT	Total Household Population for Citizenship	Population by Visible Minority Status Population by Citizenship
	A21CITCA		Population by Citizenship
	A21CITCU18		Population by Citizenship
	A21CITC18P	Citizenship - Canadian citizens aged 18 and over	Population by Citizenship
	A21CITNC		Population by Citizenship
	A21GENT	Total Household Population for Generation Status	Population by Generation Status
315	A21GEN1	Generation Status - First generation	Population by Generation Status
	A21GEN2		Population by Generation Status
	A21GEN3U	Generation Status - Third generation or more	Population by Generation Status
	A21IPTT	Total Household Population for Immigrant Status and Period of Immigration	Population by Period of Immigration
	A21IPTNIM		Population by Period of Immigration
320	A21IPTIMT	Immigrant Status and Period of Immigration - Immigrants	Population by Period of Immigration



Order	Variable	Description	Category
	A21IPTB80	Immigrant Status and Period of Immigration - Before 1980	Population by Period of Immigration
322	A21IPT8090	Immigrant Status and Period of Immigration - 1980 to 1990	Population by Period of Immigration
323	A21IPT9100	Immigrant Status and Period of Immigration - 1991 to 2000	Population by Period of Immigration
324	A21IPT0110	Immigrant Status and Period of Immigration - 2001 to 2010	Population by Period of Immigration
325	A21IPT1121	Immigrant Status and Period of Immigration - 2011 to 2021	Population by Period of Immigration
326	A21IPT1115	Immigrant Status and Period of Immigration - 2011 to 2015	Population by Period of Immigration
	A21IPT1621	Immigrant Status and Period of Immigration - 2016 to 2021	Population by Period of Immigration
328	A21IPTNPR	Immigrant Status and Period of Immigration - Non-permanent residents	Population by Period of Immigration
329	A21IMT	Total Household Population for Immigrant Status and Place of Birth	Total Immigrant Population by Place of Birth
330	A21IMAMER	Immigrant Status by Place of Birth - Americas	Total Immigrant Population by Place of Birth
331	A21IMBRAZ	Immigrant Status by Place of Birth - Brazil	Total Immigrant Population by Place of Birth
332	A21IMCOLO	Immigrant Status by Place of Birth - Colombia	Total Immigrant Population by Place of Birth
333	A21IMHAITI	Immigrant Status by Place of Birth - Haiti	Total Immigrant Population by Place of Birth
334	A21IMJAMA	Immigrant Status by Place of Birth - Jamaica	Total Immigrant Population by Place of Birth
335	A21IMMEXI	Immigrant Status by Place of Birth - Mexico	Total Immigrant Population by Place of Birth
336	A21IMUSA	Immigrant Status by Place of Birth - United States	Total Immigrant Population by Place of Birth
337	A21IMOAME	Immigrant Status by Place of Birth - Americas Other	Total Immigrant Population by Place of Birth
338	A21IMEURO	Immigrant Status by Place of Birth - Europe	Total Immigrant Population by Place of Birth
	A21IMFRAN	Immigrant Status by Place of Birth - France	Total Immigrant Population by Place of Birth
340	A21IMGERM	Immigrant Status by Place of Birth - Germany	Total Immigrant Population by Place of Birth
	A21IMITAL	Immigrant Status by Place of Birth - Italy	Total Immigrant Population by Place of Birth
	A21IMRUSS	Immigrant Status by Place of Birth - Russian Federation	Total Immigrant Population by Place of Birth
	A21IMUKRA	Immigrant Status by Place of Birth - Ukraine	Total Immigrant Population by Place of Birth
	A21IMUK	Immigrant Status by Place of Birth - United Kingdom	Total Immigrant Population by Place of Birth
	A21IMOEUR	Immigrant Status by Place of Birth - Europe Other	Total Immigrant Population by Place of Birth
_	A21IMAFRI	Immigrant Status by Place of Birth - Africa	Total Immigrant Population by Place of Birth
	A21IMALGE	Immigrant Status by Place of Birth - Algeria	Total Immigrant Population by Place of Birth
	A21IMCONG	Immigrant Status by Place of Birth - Congo, Democratic Republic of the	Total Immigrant Population by Place of Birth
	A21IMEGYP	Immigrant Status by Place of Birth - Egypt	Total Immigrant Population by Place of Birth
	A21IMERIT	Immigrant Status by Place of Birth - Eritrea	Total Immigrant Population by Place of Birth
	A21IMETHI	Immigrant Status by Place of Birth - Ethiopia	Total Immigrant Population by Place of Birth
	A21IMMORO	Immigrant Status by Place of Birth - Morocco	Total Immigrant Population by Place of Birth
_	A21IMNIGE	Immigrant Status by Place of Birth - Nigeria	Total Immigrant Population by Place of Birth
	A21IMSOMA	Immigrant Status by Place of Birth - Somalia	Total Immigrant Population by Place of Birth
	A21IMSAFR	Immigrant Status by Place of Birth - South Africa, Republic of	Total Immigrant Population by Place of Birth
	A21IMOAFR	Immigrant Status by Place of Birth - Africa Other	Total Immigrant Population by Place of Birth
	A21IMASIA	Immigrant Status by Place of Birth - Asia	Total Immigrant Population by Place of Birth
	A21IMAFGH	Immigrant Status by Place of Birth - Afghanistan	Total Immigrant Population by Place of Birth
	A21IMIRAN	Immigrant Status by Place of Birth - Iran	Total Immigrant Population by Place of Birth
	A21IMIRAQ	Immigrant Status by Place of Birth - Iraq	Total Immigrant Population by Place of Birth
	A21IMLEBA	Immigrant Status by Place of Birth - Lebanon	Total Immigrant Population by Place of Birth
	A21IMSYRI	Immigrant Status by Place of Birth - Syria	Total Immigrant Population by Place of Birth
	A21IMTURK A21IMCHIN	Immigrant Status by Place of Birth - Turkey	Total Immigrant Population by Place of Birth
_	A21IMCHIN A21IMHONG	Immigrant Status by Place of Birth - China Immigrant Status by Place of Birth - Hong Kong	Total Immigrant Population by Place of Birth  Total Immigrant Population by Place of Birth
	A21IMINONG A21IMSKOR	Immigrant Status by Place of Birth - Hong Kong  Immigrant Status by Place of Birth - Korea, South	Total Immigrant Population by Place of Birth
_	A21IMPHIL	Immigrant Status by Place of Birth - Philippines	Total Immigrant Population by Place of Birth
	A21IMVIET	Immigrant Status by Place of Birth - Viet Nam	Total Immigrant Population by Place of Birth
	A21IMBANG	Immigrant Status by Place of Birth - Bangladesh	Total Immigrant Population by Place of Birth
	A21IMINDI	Immigrant Status by Place of Birth - India	Total Immigrant Population by Place of Birth
	A21IMPAKI	Immigrant Status by Place of Birth - Pakistan	Total Immigrant Population by Place of Birth
	A21IMI AKI	Immigrant Status by Place of Birth - Sri Lanka	Total Immigrant Population by Place of Birth
	A21IMOASI	Immigrant Status by Place of Birth - Asia Other	Total Immigrant Population by Place of Birth
	A21IMOCEA	Immigrant Status by Place of Birth - Oceania and Other	Total Immigrant Population by Place of Birth
	A21RIMT	Total Household Population for Recent Immigrants by Place of Birth	Recent Immigrant Population by Place of Birth
	A21RIMAMER	Recent Immigrants by Place of Birth - Americas	Recent Immigrant Population by Place of Birth
	A21RIMBRAZ	Recent Immigrants by Place of Birth - Brazil	Recent Immigrant Population by Place of Birth
	A21RIMCOLO	Recent Immigrants by Place of Birth - Colombia	Recent Immigrant Population by Place of Birth
	A21RIMHAITI	Recent Immigrants by Place of Birth - Haiti	Recent Immigrant Population by Place of Birth
	A21RIMJAMA	Recent Immigrants by Place of Birth - Jamaica	Recent Immigrant Population by Place of Birth
	A21RIMMEXI	Recent Immigrants by Place of Birth - Mexico	Recent Immigrant Population by Place of Birth
382	A21RIMUSA	Recent Immigrants by Place of Birth - United States	Recent Immigrant Population by Place of Birth
383	A21RIMOAME	Recent Immigrants by Place of Birth - Americas Other	Recent Immigrant Population by Place of Birth
	A21RIMEURO	Recent Immigrants by Place of Birth - Europe	Recent Immigrant Population by Place of Birth
	A21RIMFRAN	Recent Immigrants by Place of Birth - France	Recent Immigrant Population by Place of Birth
386	A21RIMGERM	Recent Immigrants by Place of Birth - Germany	Recent Immigrant Population by Place of Birth
387	A21RIMITAL	Recent Immigrants by Place of Birth - Italy	Recent Immigrant Population by Place of Birth
	A21RIMRUSS	Recent Immigrants by Place of Birth - Russian Federation	Recent Immigrant Population by Place of Birth
	A21RIMUKRA	Recent Immigrants by Place of Birth - Ukraine	Recent Immigrant Population by Place of Birth
	A21RIMUK	Recent Immigrants by Place of Birth - United Kingdom	Recent Immigrant Population by Place of Birth
	A21RIMOEUR	Recent Immigrants by Place of Birth - Europe Other	Recent Immigrant Population by Place of Birth
	A21RIMAFRI	Recent Immigrants by Place of Birth - Africa	Recent Immigrant Population by Place of Birth
	A21RIMALGE	Recent Immigrants by Place of Birth - Algeria	Recent Immigrant Population by Place of Birth
	A21RIMCONG	Recent Immigrants by Place of Birth - Congo, Democratic Republic of the	Recent Immigrant Population by Place of Birth
	A21RIMEGYP	Recent Immigrants by Place of Birth - Egypt	Recent Immigrant Population by Place of Birth
	A21RIMERIT	Recent Immigrants by Place of Birth - Eritrea	Recent Immigrant Population by Place of Birth
	A21RIMETHI	Recent Immigrants by Place of Birth - Ethiopia	Recent Immigrant Population by Place of Birth
	A21RIMMORO	Recent Immigrants by Place of Birth - Morocco	Recent Immigrant Population by Place of Birth
	A DA DIA ANUCE	Recent Immigrants by Place of Birth - Nigeria	Recent Immigrant Population by Place of Birth
	A21RIMNIGE A21RIMSOMA	Recent Immigrants by Place of Birth - Somalia	Recent Immigrant Population by Place of Birth



Section   Sect				
Security	Order	Variable	Description	Category
Big   13   13   14   14   14   14   14   14			Recent Immigrants by Place of Birth - South Africa, Republic of	
Section   Programme   Progra				
See all EMBANES   Secret Invergent Springer of firm   Segret Inver				
Recent transgrate Stopp also by Place of Birth - Chron.   Recent transgr				
See 11. MINION Secret Immigrant Population by Parise of Birth - United Secret Immigrant Population by Parise of Birth - United Secret Immigrant Population by Parise of Birth - Secret I				
Recent transgrant Physical ord Print - Index   Recent Physical ord Print - Index   Recent transgrant Physical ord Pri				
Month   Recent transing and by Prince of Birth. Income   Recent transing and position by Prince of Birth. Income   Recent transing and position by Prince of Birth. Income   Recent transing and position by Prince of Birth. Income   Recent transing and position by Prince of Birth. Income   Recent transing and position by Prince of Birth. Income   Recent transing and position by Prince of Birth. Income   Recent transing and position by Prince of Birth. Income   Recent transing and position by Prince of Birth. Income   Recent transing and position by Prince of Birth. Position by Prince of Bi				
Security				
Statistics   Recent imarginary by False of Birth   Second Image and Pysics of Birth				
Securit immigrant by Place of Birth				
State   Aptitional   Recent image and the plant of Birth - Policy plant				
1814 A.2 (IMPORT) 182 PORT CONTROL   Recent Immigrant by Prace of Birth - Political parts   183 P.2 (IMPORT) 183 P.2 (IMPORT) 183 P.2 (IMPORT) 184 Recent Immigrant by Prace of Birth - Strip and Recent Immigrant by Prace of Birth - Strip and Recent Immigrant by Prace of Birth - Strip and Recent Immigrant by Prace of Birth - Strip and Recent Immigrant by Prace of Birth - Strip and Recent Immigrant by Prace of Birth - Strip and Recent Immigrant by Prace of Birth - Strip and Recent Immigrant by Prace of Birth - Strip and Recent Immigrant by Prace of Birth - Strip and Recent Immigrant by Prace of Birth - Strip and Recent Immigrant by Prace of Birth - Strip and Recent Immigrant by Prace of Birth - Strip and Recent Immigrant by Prace of Birth - Rec				
181 A JERSSENI  182 A JERSSENI  183 B A JERSSENI  184 Recent immigrant by Pales of Birth  185 A JERSSENI  185 Recent immigrant by Pales of Birth  186 A JERSSENI  185 Recent immigrant by Pales of Birth  186 A JERSSENI  186 A JERSSENI  186 A JERSSENI  186 Recent immigrant by Pales of Birth  186 A JERSSENI  186 A JERSSE				
Statistics   Recent immigrants by pitace of litch. Turking   Recent immigrants by pitace of litch. Turking   Recent immigrants by pitace of litch. Turking   Recent immigrants by pitace of litch. We flavor.				
131 AJ PANDURE   Recent immigrants by Paiss of Birth Viet Name   Recent immigrant on the Paiss of Birth Viet Name   Viet Nam				
Application   Proceedings   Proceding of the College of Brith				
Application   Process				
Secret Intergrants by Place of Birth   Oceania and Other   Secret Intergrant by Place of Birth   Oceania and Other   Population   Total Industry   Total Industr				
to the state of th				
122 AJTERNO				
123 ALTOTIVAD  Figurational Attainment 15 Plus - Secondary (high) school diploma or equivalency certificate  Population 15 Years or Over by Educational Attainment  15 Plus - Postsecondary certificate or diploma below before freed  Population 15 Years or Over by Educational Attainment  15 Plus - Postsecondary certificate or diploma below before freed  Population 15 Years or Over by Educational Attainment  15 Plus - Postsecondary certificate or diploma below before or population 15 Years or Over by Educational Attainment  127 ALTOTIVADO  Bousdood Attainment 15 Plus - Trace Let 0 dipl , other than Cert of Approximation 15 Plus - Over by Educational Attainment  128 Plus - Trace Let 0 diploma below before or diploma  129 ALTOTIVADI  Refurctional Attainment 15 Plus - Trace Let 0 diploma below because or the cert of diploma 15 Plus - Over by Educational Attainment  120 ALTOTIVADI  Refurctional Attainment 15 Plus - Subversity certificate or diploma below bachdor level  121 ALTOTIVADI  Educational Attainment 15 Plus - Subversity certificate or diploma below bachdor level  122 ALTOTIVADI  Educational Attainment 15 Plus - Subversity certificate or diploma above bachdor level  123 ALTOTIVADI  Educational Attainment 15 Plus - Subversity certificate or diploma above bachdor level  124 ALTOTIVADI  Educational Attainment 15 Plus - Subversity certificate or diploma above bachdor level  125 ALTOTIVADI  Educational Attainment 15 Plus - University certificate or diploma above bachdor level  126 Population 15 Years or Over by Educational Attainment  127 ALTOTIVADI  128 ALTOTIVADI  128 ALTOTIVADI  129 ALTOTIVADI  129 ALTOTIVADI  129 ALTOTIVADI  129 ALTOTIVADI  129 ALTOTIVADI  129 ALTOTIVADI  120 ALTOTIV				
123 ALTOTPST Geuestional Attainment 15 Piles - Postsecondary certificate, diploma or degree   Population 15 Years on Over by Educational Attainment 15 Piles - Postsecondary certificate or diploma below bachdor level   Sepulation 15 Years or Over by Educational Attainment 15 Piles - Postsecondary certificate or diploma   Population 15 Years or Over by Educational Attainment 15 Piles - Postsecondary Certificate or diploma   Population 15 Years or Over by Educational Attainment 15 Piles - Postsecondary Certificate or diploma   Population 15 Years or Over by Educational Attainment 15 Piles - Postsecondary Certificate or Certificate				
125 ALTOPYTRIB  Columnia and Attainment 15 Plus. Pear Secondary certificate or diploma before bacterior level  226 ALTOPYTRIA  Columnia and Attainment 15 Plus. Trained next or diploma before bacterior or cert. of Qual.  227 ALTOPYTRIA  228 ALTOPYTRIA  229 ALTOPYTRIA  229 ALTOPYTRIA  230 ALTOPYTRIA  230 ALTOPYTRIA  230 ALTOPYTRIA  231 ALTOPYTRIA  232 ALTOPYTRIA  233 ALTOPYTRIA  233 ALTOPYTRIA  234 ALTOPYTRIA  235 ALTOPYTRIA  235 ALTOPYTRIA  236 ALTOPYTRIA  236 ALTOPYTRIA  237 ALTOPYTRIA  237 ALTOPYTRIA  238 ALTOPYTRIA  238 ALTOPYTRIA  238 ALTOPYTRIA  238 ALTOPYTRIA  239 ALTOPYTRIA  239 ALTOPYTRIA  230 ALTOPYTRIA  230 ALTOPYTRIA  230 ALTOPYTRIA  230 ALTOPYTRIA  230 ALTOPYTRIA  230 ALTOPYTRIA  231 ALTOPYTRIA  232 ALTOPYTRIA  233 ALTOPYTRIA  234 ALTOPYTRIA  234 ALTOPYTRIA  235 ALTOPYTRIA  236 ALTOPYTRIA  236 ALTOPYTRIA  237 ALTOPYTRIA  238 ALTOPYTRIA  239 ALTOPYTRIA  230 ALTOPYTRIA  23				
125 ALECTRIADO Educational Attainment 15 Plus - Page report of only other than fore of Apprent or Cert of Qual.  226 ALECTRIADO Educational Attainment 15 Plus - Teather art or of pill other than fore of Apprent or Cert of Qual.  227 ALECTRIADO Educational Attainment 15 Plus - Certificate of Apprentic Cert of Qual.  228 ALECTRIADO Educational Attainment 15 Plus - Certificate of Apprentic Certificate of Qualification  239 ALECTRIADO Educational Attainment 15 Plus - Certificate of Apprentic certificate or dipoline Propulation 15 Years or Over by Educational Attainment  230 ALECTRIADO Educational Attainment 15 Plus - University certificate or diploma below backed or level  231 ALECTRIADO Educational Attainment 15 Plus - University certificate or diploma below backed or level  232 ALECTRIADO Educational Attainment 15 Plus - University certificate or diploma above backed or level  233 ALECTRIADO Educational Attainment 15 Plus - University certificate or diploma above backed or level  234 ALECTRIADO Educational Attainment 15 Plus - University certificate or diploma above backed or level  235 ALECTRIADO Educational Attainment 15 Plus - University certificate or diploma above backed or level  236 ALECTRIADO Educational Attainment 15 Plus - University certificate or diploma above backed or level  237 ALECTRIADO Educational Attainment 15 Plus - University certificate or diploma above backed or level  238 ALECTRIADO Educational Attainment 15 Plus - University certificate or diploma above backed or level  239 ALECTRIADO Educational Attainment 15 Plus - University certificate or diploma above backed or level  230 ALECTRIADO Educational Attainment 15 Plus - Depte or honorido degree  230 ALECTRIADO Educational Attainment 15 Plus - Depte or honorido or degree  230 ALECTRIADO Educational Attainment 15 Plus - Depte or honorido or degree  231 ALECTRIADO Educational Attainment 15 Plus - Depte or honorido or degree  232 ALECTRIADO Educational Attainment 15 Plus - Depte or honorido or degree  233 ALECTRIADO Educational Attainment 15				
127 ALTEDTAMO  6 Selectational Attainment 15 Plas. Terificate of apprentic professor (or feet of Qualitation 15 Years or Over by Educational Attainment 15 Plas. Certificate of Agentification of Central Confessor (or Population 15 Years or Over by Educational Attainment 15 Plas. Certificate of Agentification of Population 15 Years or Over by Educational Attainment 15 Plas. Certificate (or other non-university certificate or diploma Population 15 Years or Over by Educational Attainment 15 Plas. Certificate (or other non-university certificate or diploma Population 15 Years or Over by Educational Attainment 15 Plas. University certificate or diploma does not				
129 ALIEDTOLI  Educational Attainment 15 Plus - College, CEGE or other non-university certificate or diploram  ALIEDTONIST  Educational Attainment 15 Plus - University certificate or diplorab below bachelor level  Population 15 Years or Over by Educational Attainment 13  ALIEDTONIST  Educational Attainment 15 Plus - University certificate, diplorad or degree at bachelor level or above  Population 15 Years or Over by Educational Attainment 13  ALIEDTONISM  Educational Attainment 15 Plus - University certificate, diplorad above bachelor level or above  Population 15 Years or Over by Educational Attainment 13  ALIEDTONISM  Educational Attainment 15 Plus - University certificate or diplorad above bachelor level Population 15 Years or Over by Educational Attainment 13  ALIEDTONISM  Educational Attainment 15 Plus - University certificate or diplorad above bachelor level Population 15 Years or Over by Educational Attainment 13  ALIEDTONISM  Total Report of Population 15 Years or Over by Educational Attainment 15 Plus - University certificate or diplorad above bachelor level Population 15 Years or Over by Educational Attainment 15 Plus - University certificate or diplorad above bachelor level Population 15 Years or Over by Educational Attainment 15 Plus - University of Population 15 Years or Over by Educational Attainment 15 Plus - University of Population 15 Years or Over by Educational Attainment 15 Plus - University of Population 15 Years or Over by Educational Attainment 15 Plus - University of Population 15 Years or Population 15 Years or Over by Educational Attainment 15 Plus - University of Population 15 Years or Over by Educational Attainment 15 Years or Population 15 Years or Over by Educational Attainment 15 Years or Population 15 Years or Over by Educational Attainment 15 Years or Population 15 Years or P	427	A21EDTTRADO	Educational Attainment 15 Plus - Trades cert. or dipl. other than Cert. of Apprent. or Cert. of Qual.	Population 15 Years or Over by Educational Attainment
330 ALEDTUNBS  504 ALEDTUNBS  504 ALEDTUNBS  505 ALEDTUNBS  506 ALEDTUNBS  506 ALEDTUNBS  506 ALEDTUNBS  506 ALEDTUNBS  506 ALEDTUNBS  507 AL	428	A21EDTCACQ	Educational Attainment 15 Plus - Certificate of Apprenticeship or Certificate of Qualification	Population 15 Years or Over by Educational Attainment
131 AZIEDTUNEY  Educational Attainment 15 Plus - University certificate, diploma or degree at bachder level or a bow  Population 15 Years or Over by Educational Attainment 13 Plus - Stackhol of George  132 AZIEDTUNER  Educational Attainment 15 Plus - Otherwise of diploma above bachder level  Population 15 Years or Over by Educational Attainment 13 Plus - Stackhol or Over Diploma above bachder level  Population 15 Years or Over by Educational Attainment 13 Plus - Otherwise of diploma above bachder level  Population 15 Years or Over by Educational Attainment 13 Plus - Otherwise of Diploma or Diploma	429	A21EDTCOLL	Educational Attainment 15 Plus - College, CEGEP or other non-university certificate or diploma	Population 15 Years or Over by Educational Attainment
132 ALIEDTUNIAN Educational Attainment 15 Pius - Bachelor's degree   Population 15 Years or Over by Educational Attainment 133 ALIEDTUNEP Educational Attainment 15 Pius - Degree in medicine, demistry, veterinary medicine or optometry   Population 15 Years or Over by Educational Attainment 15 Pius - Degree in medicine, demistry, veterinary medicine or optometry   Population 15 Years or Over by Educational Attainment 15 Pius - Steam See Segree   Population 15 Years or Over by Educational Attainment 15 Pius - Steam See Segree   Population 15 Years or Over by Educational Attainment 15 Pius - Steam See Segree   Population 15 Years or Over by Educational Attainment 15 Pius - Steam See Segree   Population 15 Years or Over by Educational Attainment 15 Pius - Steam See Secretary   Population 15 Years or Over by Educational Attainment 15 Pius - Steam See Secretary   Population 15 Years or Over by Educational Attainment 15 Pius - Steam See Secretary   Population 15 Years or Over by Educational Attainment 15 Pius - Steam See Secretary   Population 15 Years or Over by Educational Attainment 15 Pius - Steam See Secretary   Population 15 Years or Over by Educational Attainment 15 Pius - Steam See Secretary   Population 15 Years or Over by Educational Attainment 15 Pius - Steam See Secretary   Population 15 Years or Over by Educational Attainment 15 Years - Approximately   Population 15 Years or Over by Educational Attainment 15 Years - Approximately   Population 15 Years or Over by Educational Attainment 15 Years - Approximately   Population 15 Years or Over by Educational Attainment 15 Years - Approximately   Population 15 Years or Over by Educational Attainment 15 Years - Approximately   Population 15 Years or Over by Educational Attainment 15 Years or Years   Population 15 Years or Over by Educational Attainment 15 Years or Years   Population 15 Years or Years   Populati	430	A21EDTUNBB		Population 15 Years or Over by Educational Attainment
A 21EDTNABP Educational Attainment 15 Pius - University certificate or diploma above bachelor level ASS ALIEDTNABC Educational Attainment 15 Pius - Master's degree Population 15 Years or Over by Educational Attainment ASS ALIEDTNAST Educational Attainment 15 Pius - Stander of medicine, dendistry, veterinary medicine or optometry Population 15 Years or Over by Educational Attainment ASS ALIEDTNAST Educational Attainment 15 Pius - Stande declorate Population 15 Years or Over by Educational Attainment Population 15 Years or Years by Educational Attainment Population 15 Years or Years by Educational Attainment Population 15 Years or Years	431	A21EDTUNBT	Educational Attainment 15 Plus - University certificate, diploma or degree at bachelor level or above	Population 15 Years or Over by Educational Attainment
334 ALTEDMANT Educational Attainment 15 Plus - Degree in medicine, demistry, veterinary medicine or optometry  335 ALTEDMANT Educational Attainment 15 Plus - Starter Segree  336 ALTEDMANT Educational Attainment 15 Plus - Starter Segree  337 ALTEDMANT Total Household Population 15 Plus - Starter Segree  338 ALTEDMANT Total Household Population 15 Plus - Starter Segree  339 ALTEDMANT Total Household Population 15 Plus - Starter Segree  340 ALTEDMANT Total Household Population 15 Plus - Starter Segree  341 EDAMS Educational Attainment 2-64 - No certificate, diploma or degree  341 EDAMS Educational Attainment 2-64 - No certificate, diploma or degree  341 EDAMS Educational Attainment 2-64 - Secondary (high school diploma or equivalency certificate  341 EDAMS Educational Attainment 2-64 - Secondary (high school diploma or degree  342 ALTEDMANTS Educational Attainment 2-64 - Secondary (high school diploma or degree  343 ALTEDMANTS Educational Attainment 2-64 - Posterondary certificate or diploma  344 ALTEDMANTS Educational Attainment 2-64 - Posterondary certificate or diploma  345 ALTEDMANTS Educational Attainment 2-64 - Posterondary certificate or diploma  346 ALTEDMANTS Educational Attainment 2-64 - Posterondary certificate or diploma  347 ALTEDMANTS Educational Attainment 2-64 - Posterondary certificate or diploma  348 ALTEDMANTS Educational Attainment 2-64 - Posterondary certificate or diploma  349 ALTEDMANTS Educational Attainment 2-64 - Fortificate or Apprenticeship or Certificate or diploma  340 ALTEDMANTS Educational Attainment 2-64 - Fortificate or Apprenticeship or Certificate or diploma  341 ALTEDMANTS Educational Attainment 2-64 - Fortificate or Apprenticeship or Certificate or diploma  341 ALTEDMANTS Educational Attainment 2-64 - Fortificate or Apprenticeship or Certificate or diploma  341 ALTEDMANTS Educational Attainment 2-64 - Fortificate or Apprenticeship or Certificate or diploma  341 ALTEDMANTS Educational Attainment 2-64 - Fortificate or Apprenticeship or Certificate or diploma  341 ALTEDMANTS Educ	432	A21EDTUNBA	Educational Attainment 15 Plus - Bachelor's degree	Population 15 Years or Over by Educational Attainment
432 AJEDIMAST Educational Attainment 15 Plus - Enrock degree  AJEDIMAST Total Household Population 15 Years of Over by Educational Attainment  AJEDAMO Educational Attainment 15 Plus - Enrock (ploma or degree  AJEDAMO Educational Attainment 25-64 - Secondary (high) school diploma or equivalency certificate  AJEDAMO Educational Attainment 25-64 - Secondary (high) school diploma or equivalency certificate  AJEDAMS Educational Attainment 25-64 - Secondary (high) school diploma or equivalency certificate  AJEDAMST Educational Attainment 25-64 - Secondary (high) school diploma or equivalency certificate  AJEDAMST Educational Attainment 25-64 - Secondary (retificate or diploma below bachelor level  AJEDAMSTAD Educational Attainment 25-64 - Postsecondary certificate or diploma below bachelor level  AJEDAMSTAD Educational Attainment 25-64 - Trades cert or dipl other than Cert of Apprents or Cert. of Qual.  AJEDAMSTAD Educational Attainment 25-64 - Trades cert or dipl other than Cert of Apprents or Cert. of Qual.  AJEDAMSTAD Educational Attainment 25-64 - Trades cert or dipl other than Cert of Apprents or Cert. of Qual.  AJEDAMSTAD Educational Attainment 25-64 - University certificate or diploma below bachelor level  AJEDAMSTAD Educational Attainment 25-64 - University certificate or diploma  AJEDAMSTAD Educational Attainment 25-64 - University certificate or diploma  AJEDAMSTAD Educational Attainment 25-64 - University certificate or diploma  AJEDAMSTAD Educational Attainment 25-64 - University certificate or diploma  AJEDAMSTAD Educational Attainment 25-64 - University certificate or diploma  AJEDAMSTAD Educational Attainment 25-64 - University certificate or diploma  AJEDAMSTAD Educational Attainment 25-64 - University certificate or diploma  AJEDAMSTAD Educational Attainment 25-64 - University certificate or diploma  AJEDAMSTAD Educational Attainment 25-64 - University certificate or diploma  AJEDAMSTAD Educational Attainment 25-64 - University certificate or diploma  AJEDAMSTAD Educational Attainment 25-64 - Univers	433	A21EDTUNBP	Educational Attainment 15 Plus - University certificate or diploma above bachelor level	Population 15 Years or Over by Educational Attainment
216 ZIEDTOCT Educational Attainment 15 Plus - Farned doctorate  7 A21EDAT Total Household Population 55 64 versi or Age by Educational Attainment  838 A21EDANS Educational Attainment 25-64 - Recent Age by Educational Attainment  839 A21EDANS Educational Attainment 25-64 - Secondary (high) school diploma or equivalency certificate  840 A21EDAYS Educational Attainment 25-64 - Secondary (certificate, diploma or equivalency certificate)  841 A21EDAYSTB Educational Attainment 25-64 - Fostescondary certificate of polloma below bachelor level  842 A21EDAYSTB Educational Attainment 25-64 - Postescondary certificate or diploma below bachelor level  843 A21EDAYSTB Educational Attainment 25-64 - Postescondary certificate or diploma below bachelor level  844 A21EDAYSTB Educational Attainment 25-64 - Postescondary certificate or diploma below bachelor level  845 A21EDACACO Educational Attainment 25-64 - Certificate of Apprenticeship or Certificate or diploma  846 A21EDACACO Educational Attainment 25-64 - Certificate of Apprenticeship or Certificate or diploma Population 25-64 versi or Age by Educational Attainment  847 A21EDALINAB Educational Attainment 25-64 - Certificate or Apprenticeship or Certificate or diploma Population 25-64 versi or Age by Educational Attainment  848 A21EDALINAB Educational Attainment 25-64 - University certificate or diploma below bachelor level  849 A21EDALINAB Educational Attainment 25-64 - University certificate or diploma below bachelor level  840 A21EDALINAB Educational Attainment 25-64 - University certificate or diploma below bachelor level  841 A21EDALINAB Educational Attainment 25-64 - University certificate or diploma below bachelor level  842 A21EDALINAB Educational Attainment 25-64 - University certificate or diploma below bachelor level  843 A21EDALINAB Educational Attainment 25-64 - University certificate or diploma below bachelor level  844 A21EDALINAB Educational Attainment 25-64 - University certificate or diploma below bachelor level  845 A21EDALINAB Educational Attainment 25-64	434	A21EDTMED	Educational Attainment 15 Plus - Degree in medicine, dentistry, veterinary medicine or optometry	
ASTENATOR   Total Household Population 25-64 Vears of Age by Educational Attainment   Population 25-64 Vears of Age by Educational	435	A21EDTMAST	Educational Attainment 15 Plus - Master's degree	Population 15 Years or Over by Educational Attainment
325 AZEDANO  Educational Attainment 25-64 - No certificate, diploma or degree  Population 25-64 Versor of Age by Educational Attainment 240 AZEDAYS  Educational Attainment 25-64 - Postsecondary certificate, diploma or degree  Population 25-64 Versor of Age by Educational Attainment 241 AZEDAYSB  Educational Attainment 25-64 - Postsecondary certificate or diploma below bachelor level  Population 25-64 Versor of Age by Educational Attainment 25-64 - Apprenticeship or trades certificate or diploma  Population 25-64 Versor of Age by Educational Attainment 25-64 - Apprenticeship or trades certificate or diploma  Population 25-64 Versor of Age by Educational Attainment 25-64 - Apprenticeship or certificate or diploma  Population 25-64 Versor of Age by Educational Attainment 25-64 - Certificate or diploma  Population 25-64 Versor of Age by Educational Attainment 25-64 - Certificate or diploma  Population 25-64 Versor of Age by Educational Attainment 25-64 - Certificate or diploma  Population 25-64 Versor of Age by Educational Attainment 25-64 - Certificate or diploma below bachelor level  Population 25-64 Versor of Age by Educational Attainment 25-64 - University certificate or diploma or degree at bachelor level  Population 25-64 Versor of Age by Educational Attainment 25-64 - Sachelor's degree  Population 25-64 Versor of Age by Educational Attainment 25-64 - Sachelor's degree  Population 25-64 Versor of Age by Educational Attainment 25-64 - Sachelor's degree  Population 25-64 Versor of Age by Educational Attainment 25-65 - AZIEDANDE  Educational Attainment 25-64 - Degree in medicine, dentistry, veterinary medicine or optometry  Population 25-64 Versor of Age by Educational Attainment 25-64 Versor of				Population 15 Years or Over by Educational Attainment
329 AZIEDANSO Educational Attainment 25-64 - Secondary (high) school diploma or equivalency certificate Population 25-64 Verair of Age by Educational Attainment 40 AZIEDASTBB Educational Attainment 25-64 - Postsecondary certificate or diploma below bachelor level Population 25-64 Verair of Age by Educational Attainment 25-64 - Postsecondary certificate or diploma below bachelor level Population 25-64 Verair of Age by Educational Attainment 25-64 - Postsecondary certificate or diploma Population 25-64 Verair of Age by Educational Attainment 25-64 - Trades cert. or dipl. other than Cert. of Ageret. or Cert. of Age by Educational Attainment 25-64 - Trades cert. or diplo other than Cert. of Ageret. or Cert. of Columbia 25-64 Verair of Age by Educational Attainment 25-64 - Trades cert. or diploma Population 25-64 Verair of Age by Educational Attainment 25-64 - Trades cert. or diploma Population 25-64 Verair of Age by Educational Attainment 25-64 - University certificate or diploma Population 25-64 Verair of Age by Educational Attainment 25-64 - University certificate or diploma Population 25-64 Verair of Age by Educational Attainment 25-64 - University certificate or diploma Population 25-64 Verair of Age by Educational Attainment 25-64 - University certificate or diploma population 25-64 Verair of Age by Educational Attainment 25-64 - University certificate or diploma population 25-64 Verair of Age by Educational Attainment 25-64 - University certificate or diploma population 25-64 Verair of Age by Educational Attainment 25-64 Verair of Age by Educational Attainment 25-64 - University certificate or diploma population 25-64 Verair of Age by Educational Attainment 25-64 Verair of Age by Educational A			Total Household Population 25-64 Years of Age by Educational Attainment	
AUD AZEDAPST B Educational Attainment 25-64 - Postsecondary certificate of oliptoma below bachelor level Population 25-64 Versor Age by Educational Attainment 42-64 - Apprenticeship or trades certificate or diploma below bachelor level Population 25-64 Versor Age by Educational Attainment 42-64 - Apprenticeship or trades certificate or diploma Population 25-64 Versor Age by Educational Attainment 42-64 - Apprenticeship or trades certificate or diploma Population 25-64 Versor Age by Educational Attainment 42-64 - Apprenticeship or certificate or diploma Population 25-64 Versor Age by Educational Attainment 42-64 - Certificate of Apprenticeship or Certificate of Qualification Population 25-64 Versor Age by Educational Attainment 42-64 - Certificate of Apprenticeship or Certificate or diploma Population 25-64 Versor Age by Educational Attainment 42-64 - Certificate or diploma Population 25-64 Versor Age by Educational Attainment 42-64 - AZIEDAURB Educational Attainment 25-64 - Certificate or diploma below bached revel Population 25-64 Versor Age by Educational Attainment 42-64 - AZIEDAURB Educational Attainment 25-64 - University certificate or diploma below bached revel or above Population 25-64 Versor Age by Educational Attainment 42-64 - AZIEDAURB Educational Attainment 25-64 - University certificate or diploma above bached revel Population 25-64 Versor Age by Educational Attainment 42-64 - AZIEDAURB Educational Attainment 25-64 - University certificate or diploma above bached revel Population 25-64 Versor Age by Educational Attainment 42-64 - AZIEDAURB Educational Attainment 25-64 - University certificate or diploma above bached revel Population 25-64 Versor Age by Educational Attainment 42-64 - AZIEDAURB Educational Attainment 25-64 - ASIET AGE AZIETAURB Educ				
### ### ### ### ### ### ### ### ### ##				
422 AZIEDARAD  Educational Attainment 2.56.4 - Apprenticeship or trades certificate or diploma  3.71EDARADO  Educational Attainment 2.56.4 - Certificate of Apprentication or Certificate of Qualitational Sea (Years of Age by Educational Attainment 2.56.4 - Certificate of Apprentication or Population 2.56.4 Years of Age by Educational Attainment 2.56.4 - Certificate of Apprentication or Population 2.56.4 Years of Age by Educational Attainment 2.56.4 - Certificate of Apprenticate of Qualitation and Population 2.56.4 Years of Age by Educational Attainment 2.56.4 - Certificate of Certificate of Certificate of Developing of Population 2.56.4 Years of Age by Educational Attainment 2.56.4 - Certificate of Certificate of Certificate of Certificate of Developing of Population 2.56.4 Years of Age by Educational Attainment 2.56.4 - Certificate of Certificate Official Attainment 2.56.4 Personal Attainment 2.5				
### A2TEDATRADO ### Educational Attainment 25-64 - Certificate of Agriculture Cert. of Qual. ### A2TEDACQC ### Educational Attainment 25-64 - Certificate of Agriculture Cert. of Qualification ### Population 25-64 Years of Age by Educational Attainment ### A2TEDACOL ### A2TEDACOL ### Educational Attainment 25-64 - University certificate or diploma ### A2TEDAUNBB ### Educational Attainment 25-64 - University certificate or diploma below bachelor level ### A2TEDAUNBB ### Educational Attainment 25-64 - University certificate or diploma below bachelor level ### A2TEDAUNBB ### Educational Attainment 25-64 - University certificate or diploma below bachelor level ### A2TEDAUNBB ### Educational Attainment 25-64 - University certificate or diploma below bachelor level ### A2TEDAUNBB ### Educational Attainment 25-64 - University certificate or diploma below bachelor level ### A2TEDAUNBB ### Educational Attainment 25-64 - University certificate or diploma above bachelor level ### A2TEDAUNBB ### Educational Attainment 25-64 - University certificate or diploma above bachelor level ### A2TEDAUNBB ### Educational Attainment 25-64 - University certificate or diploma above bachelor level ### A2TEDAUNBB ### Educational Attainment 25-64 - University certificate or diploma above bachelor level ### A2TEDAUNBB ### Educational Attainment 25-64 - University certificate or diploma above bachelor level ### A2TEDAUNBB ### Educational Attainment 25-64 - University certificate or diploma above bachelor level ### A2TEDAUNBB ### Educational Attainment 25-64 - University certificate or diploma above bachelor level ### A2TEDAUNBB ### Educational Attainment 25-64 - University certificate or diploma above bachelor level ### A2TEDAUNBB ### Educational Attainment 25-64 - University certificate or diploma above bachelor level ### A2TEDAUNBB ### Educational Attainment 25-64 - University certificate or diploma above bachelor level ### A2TEDAUNBB ### Educational Attainment 25-64 - University certificate or diploma above bachelor level ### A2TEDAUNBB ##				
### ### ### ### ### ### ### ### ### ##				
431EDACOLL  601EDALNIBB  601EDA				
ASIEDAUNBB Educational Attainment 25-64 - University certificate or diploma below bachelor level Population 25-64 Vears of Age by Educational Attainment 47 ALIEDAUNBT Educational Attainment 25-64 - University certificate, diploma or degree at bachelor level or above Population 25-64 Vears of Age by Educational Attainment 484 AZIEDAUNBA Educational Attainment 25-64 - University certificate or diploma above bachelor level Population 25-64 Vears of Age by Educational Attainment 25-64 - University certificate or diploma above bachelor level Population 25-64 Vears of Age by Educational Attainment 25-64 - University certificate or diploma above bachelor level Population 25-64 Vears of Age by Educational Attainment 25-64 - Master's degree Population 25-64 Vears of Age by Educational Attainment 25-64 - Master's degree Population 25-64 Vears of Age by Educational Attainment 25-64 - ALIEDAUNAST Educational Attainment 25-64 - Earned doctorate Population 25-64 Vears of Age by Educational Attainment 25-64 - ALIEDAUNAST Educational Attainment 25-64 - Earned doctorate Population 25-64 Vears of Age by Educational Attainment 25-64 - ALIEDAUNAST Educational Attainment 25-64 - Earned doctorate Population 25-64 Vears of Age by Educational Attainment 25-64 - Earned doctorate Population 25-64 Vears of Age by Educational Attainment 25-64 - ALIEDAUNAST Professional Attainment 25-64 - Earned doctorate Population 25-64 Vears of Age by Educational Attainment 25-64 - Earned doctorate Population 25-64 Vears of Age by Educational Attainment 25-64 Vears of				
421EDAUNBT Educational Attainment 25-64 - University certificate, diploma or degree at bachelor level or above Population 25-64 Years of Age by Educational Attainment 24-84 A21EDAUNBA Educational Attainment 25-64 - University certificate or diploma above bachelor level Population 25-64 Years of Age by Educational Attainment 25-64 - University certificate or diploma above bachelor level Population 25-64 Years of Age by Educational Attainment 25-64 - University certificate or diploma above bachelor level Population 25-64 Years of Age by Educational Attainment 25-64 - University certificate or diploma above bachelor level Population 25-64 Years of Age by Educational Attainment 25-64 - University certificate or diploma above bachelor level Population 25-64 Years of Age by Educational Attainment 25-64 A21EDAUNED Population 25-64 Years of Age by Educational Attainment 25-64 A21EDAUNED Population 25-64 Years of Age by Educational Attainment 25-64 A21EDAUNED Population 25-64 Years of Age by Educational Attainment 25-64 Years of Age by Educational A				
A21EDAUNBA Educational Attainment 25-64 - Bachelor's degree  A21EDAUNBP Educational Attainment 25-64 - University certificate or diploma above bachelor level  A21EDAUNBP Educational Attainment 25-64 - University certificate or diploma above bachelor level  A21EDAUNBP Educational Attainment 25-64 - Degree in medicine, dentistry, veterinary medicine or optometry  Population 25-64 Years of Age by Educational Attainment  A21EDAUNAST Educational Attainment 25-64 - Master's degree  Population 25-64 Years of Age by Educational Attainment  A21EDAUNAST Educational Attainment 25-64 - Master's degree  Population 25-64 Years of Age by Educational Attainment  A21EDAUNAST Educational Attainment 25-64 - Master's degree  Population 25-64 Years of Age by Educational Attainment  A21EDAUNAST Educational Attainment 25-64 - Master's degree  Population 25-64 Years of Age by Educational Attainment  A21EDAUNAST Educational Attainment 25-64 - Master's degree  Population 25-64 Years of Age by Educational Attainment  A21EDAUNAST Total Household Population 15 Years or Over by Labour Force Status  Labour Force Status  Labour Force Status  Labour Force Status - Unemployed  Labour Force Status  A21EPTINEM Labour Force Status - Unemployed  Labour Force Status  A21EPTINEM Labour Force Population 15 Years or Over by Occupation (NOC 2021)  A21EDAUNAST Occupation (NOC 2021) - All occupations  A21EDAUNAST Occupation (NOC 2021) - All occupations  A21EDAUNAST Occupation (NOC 2021) - All occupations  Labour Force by Occupation  A21EDAUNAST Occupation (NOC 2021) - All occupations  Labour Force by Occupation  A21EDAUNAST Occupation (NOC 2021) - Basiative and senior management occupations  Labour Force by Occupation  A21EDAUNAST Occupation (NOC 2021) - Basiative and senior management occupations  Labour Force by Occupation  A21EDAUNAST Occupation (NOC 2021) - Basiative and senior management occupations  Labour Force by Occupation  A21EDAUNAST Occupation (NOC 2021) - Basiative and senior management occupations  Labour Force by Occupation  A21EDAUNAST OCc				
A21EDANNBP Educational Attainment 25-64 - University certificate or diploma above bachelor level Population 25-64 Years of Age by Educational Attainment 25-64 - Degree in medicine, dentistry, veterinary medicine or optometry Population 25-64 Years of Age by Educational Attainment 25-64 - Barned floor or potential process of Age by Educational Attainment 25-64 - Barned doctorate Population 25-64 Years of Age by Educational Attainment 25-64 - Barned doctorate Population 25-64 Years of Age by Educational Attainment 25-64 - Barned doctorate Population 25-64 Years of Age by Educational Attainment 25-64 - Barned doctorate Population 25-64 Years of Age by Educational Attainment 25-64 Years of A				
AZIEDAMED Educational Attainment 25-64 - Degree in medicine, dentistry, veterinary medicine or optometry  Population 25-64 Years of Age by Educational Attainment 25-64 - Master's degree  Population 25-64 Years of Age by Educational Attainment 25-64 - Educational Attainment 25-64			,	
### ### ### ### ######################				
A21ETINDOCT Educational Attainment 25-64 - Earned doctorate A21ETI Total Household Population 15 Years or Over by Labour Force Status Labour Force				
A21LFTINLF Labour Force Status - In the labour force Status - Intelligence Status -				
A21LFTINLF Labour Force Status - In the labour force Labour Force Status - Not in the labour force - Labour Force Status - Not in the labour Force by Occupation - Status - Not in the labour Force by Occupation - Status - Not applicable - Labour Force by Occupation - Not applicable - Not Allocation				
A21FTEMP   Labour Force Status - Employed   Labour Force Status			·	
A21LFTUNEM Labour Force Status - Unemployed Labour Force Status - Labour Force Status A21LFTOSEF Labour Force Status - Not in the labour force Status A21LFTOSEF Labour Force Status A21CCTT Total Labour Force Population 15 Years or Over by Occupation (NOC 2021) Labour Force by Occupation A21OCTTAL Cocupation (NOC 2021) - Occupation - Not applicable Labour Force by Occupation A21OCTALL Occupation (NOC 2021) - All occupations Labour Force by Occupation Cocupation A21OCTMGMT Cocupation (NOC 2021) - 1 Degislative and senior management occupations Labour Force by Occupation A21OCTMGMT Cocupation (NOC 2021) - 1 Business, finance and administration occupations Labour Force by Occupation A21OCTMSCI Occupation (NOC 2021) - 1 Business, finance and administration occupations Labour Force by Occupation A21OCTMSCI Occupation (NOC 2021) - 2 Natural and applied sciences and related occupations Labour Force by Occupation A21OCTMSCI Occupation (NOC 2021) - 3 Health occupations Labour Force by Occupation A21OCTMSCI Occupation (NOC 2021) - 4 Decupations in advacation, law and social, community and government services Labour Force by Occupation A21OCTSSER Occupation (NOC 2021) - 5 Occupations in art, culture, recreation and sport Labour Force by Occupation A21OCTSSERV Occupation (NOC 2021) - 5 Sales and service occupations Labour Force by Occupation A21OCTSRAV Occupation (NOC 2021) - 5 Trades, transport and equipment operators and related occupations Labour Force by Occupation A21OCTSCND Occupation (NOC 2021) - 7 Trades, transport and equipment operators and related occupations Labour Force by Occupation A21OCTSCND Occupation (NOC 2021) - 9 Occupations in manufacturing and utilities Labour Force by Occupation A21OCTSCND Occupation (NOC 2021) - 9 Occupations in manufacturing and utilities Labour Force by Industry A21INTAL Industry (NAICS 2017) - Industry - Not applicable Labour Force by Industry A21INTAL Industry (NAICS 2017) - 11 Agriculture, forestry, fishing and hunting Labour Force by Industry A21INTAL Industry (NAICS 2017) - 21				
457 A21LFTOSLF Labour Force Status - Not in the labour force 458 A21OCTT Total Labour Force Population 15 Years or Over by Occupation (NOC 2021) Labour Force by Occupation 459 A21OCTNAT Occupation (NOC 2021) - Occupation - Not applicable Labour Force by Occupation 460 A21OCTALL Occupation (NOC 2021) - All occupations Labour Force by Occupation 461 A21OCTMOMIT Occupation (NOC 2021) - Designative and senior management occupations Labour Force by Occupation 462 A21OCTSFAD Occupation (NOC 2021) - 1 Business, finance and administration occupations Labour Force by Occupation 463 A21OCTNSCI Occupation (NOC 2021) - 2 Natural and applied sciences and related occupations Labour Force by Occupation 464 A21OCTHITH Occupation (NOC 2021) - 3 Health occupations Labour Force by Occupation 465 A21OCTSSER Occupation (NOC 2021) - 4 Occupations in education, law and social, community and government services Labour Force by Occupation 466 A21OCTARTS Occupation (NOC 2021) - 5 Occupations in art, culture, recreation and sport Labour Force by Occupation 467 A21OCTSERV Occupation (NOC 2021) - 5 Occupations in art, culture, recreation and sport Labour Force by Occupation 468 A21OCTTRAD Occupation (NOC 2021) - 6 Sales and service occupations Labour Force by Occupation 469 A21OCTPRIM Occupation (NOC 2021) - 7 Trades, transport and equipment operators and related occupations Labour Force by Occupation 460 A21OCTPRIM Occupation (NOC 2021) - 8 Natural resources, agriculture and related production occupations Labour Force by Occupation 461 A21OCTSCND Occupation (NOC 2021) - 9 Occupations in manufacturing and utilities Labour Force by Occupation 462 A21OCTSCND Occupation (NOC 2021) - 9 Occupations in manufacturing and utilities Labour Force by Industry 463 A21INTNAT Industry (NAICS 2017) - Industry - Not applicable Labour Force by Industry 464 A21INTAGRI Industry (NAICS 2017) - 12 (Industry - Not applicable Labour Force by Industry 465 A21INTURIL Industry (NAICS 2017) - 22 Utilities Labour Force by Industry 466 A21INTURIL Industry (NAICS 2017)				
458 A21OCTTAT Total Labour Force Population 15 Years or Over by Occupation (NOC 2021) Labour Force by Occupation 459 A21OCTNAT Occupation (NOC 2021) - Occupation - Not applicable 460 A21OCTMAI Occupation (NOC 2021) - O Legislative and senior management occupations 461 A21OCTMGMT Occupation (NOC 2021) - D Legislative and senior management occupations 462 A21OCTMGMT Occupation (NOC 2021) - D Legislative and senior management occupations 463 A21OCTMSCI Occupation (NOC 2021) - 1 Business, finance and administration occupations 464 A21OCTHISTO Occupation (NOC 2021) - 2 Natural and applied sciences and related occupations 465 A21OCTSSCI Occupation (NOC 2021) - 3 Health occupations 466 A21OCTHITH Occupation (NOC 2021) - 4 Occupations in education, law and social, community and government services 467 A21OCTSSER Occupation (NOC 2021) - 5 Occupations in art, culture, recreation and sport 468 A21OCTRAD Occupation (NOC 2021) - 5 Occupations in art, culture, recreation and sport 469 A21OCTSERV Occupation (NOC 2021) - 5 Occupations in art, culture, recreation and sport 460 A21OCTRAD Occupation (NOC 2021) - 5 Occupations in art, culture, recreation and sport 461 A21OCTRAD Occupation (NOC 2021) - 5 Occupations 462 A21OCTRAD Occupation (NOC 2021) - 7 Trades, transport and equipment operators and related occupations 463 A21OCTRAD Occupation (NOC 2021) - 8 Natural resources, agriculture and related production occupations 464 A21OCTRAD Occupation (NOC 2021) - 9 Occupations in manufacturing and utilities 465 A21INTTM Total Labour Force by Industry 470 A21INTT Total Labour Force Population 15 Years or Over by Industry (NAICS 2017) 471 A21INTT Industry (NAICS 2017) - 14 Industries Industry (NAICS 2017) - 14 Industry (NAICS 2017) - 12 Mining, quarrying, and oil and gas extraction 472 A21INTMINE Industry (NAICS 2017) - 22 Utilities 473 A21INTMINE Industry (NAICS 2017) - 31-33 Manufacturing 474 A21INTGSTR Industry (NAICS 2017) - 31-33 Manufacturing 475 A21INTMANU Industry (NAICS 2017) - 31-33 Manufacturing 476 A21INTWHOL Industry (NAIC				
A21OCTNAT Occupation (NOC 2021) - All occupations Not applicable Labour Force by Occupation A21OCTALL Occupation (NOC 2021) - All occupations Labour Force by Occupation Description (NOC 2021) - All occupations Labour Force by Occupation Description (NOC 2021) - Descripti				
A21OCTMLM Occupation (NOC 2021) - All occupations A21OCTMGMT Occupation (NOC 2021) - 1 Legislative and senior management occupations Labour Force by Occupation A21OCTBFAD Occupation (NOC 2021) - 2 Natural and applied sciences and related occupations Labour Force by Occupation A21OCTNSCI Occupation (NOC 2021) - 3 Natural and applied sciences and related occupations Labour Force by Occupation A21OCTNSCI Occupation (NOC 2021) - 3 Natural and applied sciences and related occupations Labour Force by Occupation A21OCTSSER Occupation (NOC 2021) - 3 Health occupations Labour Force by Occupation A21OCTSSER Occupation (NOC 2021) - 4 Occupations in education, law and social, community and government services labour Force by Occupation A21OCTSERV Occupation (NOC 2021) - 5 Occupations in art, culture, recreation and sport A21OCTSERV Occupation (NOC 2021) - 5 Occupations in art, culture, recreation and sport A21OCTSERV Occupation (NOC 2021) - 5 Sales and service occupations Labour Force by Occupation A21OCTRRAD Occupation (NOC 2021) - 7 Trades, transport and equipment operators and related occupations Labour Force by Occupation A21OCTSCND Occupation (NOC 2021) - 9 Occupations and related production occupations Labour Force by Occupation A21OCTSCND Occupation (NOC 2021) - 9 Occupations A21NTTAT Total Labour Force Population 15 Years or Over by Industry (NAICS 2017) Labour Force by Industry A21INTALL Industry (NAICS 2017) - All industries Labour Force by Industry Labour Force by Industry A21INTALL Industry (NAICS 2017) - 11 Minustry (NAICS 2017) - 11 Minustry (NAICS 2017) - 12 Mining, quarrying, and oil and gas extraction Labour Force by Industry Labour Force				
A21OCTMGMT Occupation (NOC 2021) - 0 Legislative and senior management occupations Labour Force by Occupation A21OCTBFAD Occupation (NOC 2021) - 1 Business, finance and administration occupations Labour Force by Occupation A21OCTNSCI Occupation (NOC 2021) - 2 Natural and applied sciences and related occupations Labour Force by Occupation A21OCTHITH Occupation (NOC 2021) - 3 Health occupations Labour Force by Occupation A21OCTSSER Occupation (NOC 2021) - 3 Health occupations Cocupation (NOC 2021) - 4 Occupations in education, law and social, community and government services Labour Force by Occupation Cocupation (NOC 2021) - 5 Occupations in art, culture, recreation and sport Cocupation (NOC 2021) - 5 Occupations in art, culture, recreation and sport Cocupation (NOC 2021) - 6 Sales and service occupations Cocupation (NOC 2021) - 6 Sales and service occupations Cocupation (NOC 2021) - 6 Sales and service occupations Cocupation (NOC 2021) - 7 Trades, transport and equipment operators and related occupations Cocupation (NOC 2021) - 8 Natural resources, agriculture and related production occupations Cocupation (NOC 2021) - 8 Natural resources, agriculture and related production occupations Cocupation (NOC 2021) - 9 Occupations in manufacturing and utilities Cocupation (NOC 2021) - 9 Occupation (NOC 2021) - 10 Labour Force by Occupation Cocupation (NOC 2021) - 9 Occupations in manufacturing and utilities Cocupation (NOC 2021) - 10 Labour Force by Industry Cocupation (NOC 2021) - 11 Agriculture, forestry, fishing and hunting Cocupation (NOC 2021) - 11 Agriculture, forestry, fishing and hunting Cocupation (NOC 2021) - 11 Agriculture, forestry, fishing and hunting Cocupation (NOC 2021) - 21 Mining, quarrying, and oil and gas extraction Cocupation (NOC 2021) - 21 Mining, quarrying, and oil and gas extraction Cocupation (NOC 2021) - 21 Mining, quarrying, and oil and gas extraction Cocupation (NOC 2021) - 21 Mining, quar				
A21OCTBFAD Occupation (NOC 2021) - 1 Business, finance and administration occupations Labour Force by Occupation A21OCTNSCI Occupation (NOC 2021) - 2 Natural and applied sciences and related occupations A21OCTNSCI Occupation (NOC 2021) - 3 Health occupations A21OCTSSER Occupation (NOC 2021) - 4 Occupations in education, law and social, community and government services Labour Force by Occupation A21OCTSSER Occupation (NOC 2021) - 5 Occupations in education, law and social, community and government services Labour Force by Occupation A21OCTSSER Occupation (NOC 2021) - 5 Occupations in art, culture, recreation and sport Labour Force by Occupation A21OCTSERV Occupation (NOC 2021) - 6 Sales and service occupations A21OCTSERV Occupation (NOC 2021) - 7 Trades, transport and equipment operators and related occupations A21OCTRAD Occupation (NOC 2021) - 7 Trades, transport and equipment operators and related occupations A21OCTSERV Occupation (NOC 2021) - 8 Natural resources, agriculture and related production occupations A21OCTSEND Occupation (NOC 2021) - 9 Occupations in manufacturing and utilities Labour Force by Occupation A21OCTSCND Occupation (NOC 2021) - 9 Occupations in manufacturing and utilities Labour Force by Industry A21INTTM Total Labour Force Population 15 Years or Over by Industry (NAICS 2017) Labour Force by Industry A21INTALL Industry (NAICS 2017) - 11 Industry - Not applicable Labour Force by Industry Labour Force by Industry A21INTAGRI Industry (NAICS 2017) - 11 Agriculture, forestry, fishing and hunting Labour Force by Industry Labour Force by Industry Industry (NAICS 2017) - 22 Utilities Labour Force by Industry Industry (NAICS 2017) - 3 - 23 Construction Labour Force by Industry Industry (NAICS 2017) - 3 - 33 Manufacturing Labour Force by Industry Labour Force by Industry Industry (NAICS 2017) - 3 - 33 Manufacturing Labour Force by Industry Labour For				
A21OCTNSCI Occupation (NOC 2021) - 2 Natural and applied sciences and related occupations Labour Force by Occupation A21OCTNLTH Occupation (NOC 2021) - 3 Health occupations A21OCTSSER Occupation (NOC 2021) - 4 Occupations in education, law and social, community and government services. Labour Force by Occupation A21OCTSERY Occupation (NOC 2021) - 5 Occupations in art, culture, recreation and sport Labour Force by Occupation A21OCTSERY Occupation (NOC 2021) - 6 Sales and service occupations A21OCTSERY Occupation (NOC 2021) - 7 Trades, transport and equipment operators and related occupations A21OCTRAD Occupation (NOC 2021) - 8 Natural resources, agriculture and related production occupations A21OCTSCND Occupation (NOC 2021) - 9 Occupations in annufacturing and utilities A21OCTSCND Occupation (NOC 2021) - 9 Occupations in manufacturing and utilities A21INTT Total Labour Force by Occupation A21INTAT Industry (NAICS 2017) - Industry - Not applicable Labour Force by Industry A21INTALL Industry (NAICS 2017) - All industries Labour Force by Industry A21INTAGRI Industry (NAICS 2017) - 11 Agriculture, forestry, fishing and hunting Labour Force by Industry A21INTUIL Industry (NAICS 2017) - 21 Mining, quarrying, and oil and gas extraction Labour Force by Industry A21INTUIL Industry (NAICS 2017) - 22 Utilities Labour Force by Industry A21INTUIL Industry (NAICS 2017) - 23 Construction Labour Force by Industry A21INTOSTR Industry (NAICS 2017) - 31-33 Manufacturing Labour Force by Industry				
A21OCTSERV Occupation (NOC 2021) - 3 Health occupations leabour Force by Occupation Occupation (NOC 2021) - 4 Occupations in education, law and social, community and government services Labour Force by Occupation Occupation (NOC 2021) - 5 Occupations in art, culture, recreation and sport labour Force by Occupation Occupation (NOC 2021) - 6 Sales and service occupations labour Force by Occupation Occupation (NOC 2021) - 7 Trades, transport and equipment operators and related occupations labour Force by Occupation Occupation (NOC 2021) - 8 Natural resources, agriculture and related production occupations labour Force by Occupation Occupation (NOC 2021) - 9 Occupation in manufacturing and utilities labour Force by Occupation Occupation (NOC 2021) - 9 Occupation in manufacturing and utilities labour Force by Industry Occupation Occupation (NOC 2021) - 9 Occupation in manufacturing and utilities labour Force by Industry Industry (NAICS 2017) - Industry - Not applicable labour Force by Industry Industry (NAICS 2017) - Industry - Not applicable labour Force by Industry Industry (NAICS 2017) - 11 Agriculture, forestry, fishing and hunting labour Force by Industry Industry (NAICS 2017) - 21 Mining, quarrying, and oil and gas extraction labour Force by Industry Industry Industry (NAICS 2017) - 22 Utilities labour Force by Industry Industry (NAICS 2017) - 23 Construction labour Force by Industry Industry (NAICS 2017) - 31-33 Manufacturing labour Force by Industry Industry Industry (NAICS 2017) - 41 Wholesale trade labour Force by Industry Industry Industry (NAICS 2017) - 41 Wholesale trade labour Force by Industry I				
A21OCTSSER Occupation (NOC 2021) - 4 Occupations in education, law and social, community and government services Labour Force by Occupation (A66 A21OCTARTS Occupation (NOC 2021) - 5 Occupations in art, culture, recreation and sport Labour Force by Occupation (A67 A21OCTSERV Occupation (NOC 2021) - 6 Sales and service occupations Labour Force by Occupation (NOC 2021) - 7 Trades, transport and equipment operators and related occupations Labour Force by Occupation (NOC 2021) - 8 Natural resources, agriculture and related production occupations Labour Force by Occupation (NOC 2021) - 8 Natural resources, agriculture and related production occupations Labour Force by Occupation (NOC 2021) - 9 Occupation (NOC 2021) - 9 Occupation in manufacturing and utilities Labour Force by Occupation (NOC 2021) - 9 Occupation (NOC 2021) - 9 Occupation in manufacturing and utilities Labour Force by Occupation (NOC 2021) - 12 Natural Proceed by Industry (NAICS 2017) - 12 Labour Force by Industry (NAICS 2017) - 12 Labour Force by Industry (NAICS 2017) - 12 Labour Force by Industry (NAICS 2017) - 14 Industry (NAICS 2017) - 14 Industry (NAICS 2017) - 14 Industry (NAICS 2017) - 21 Mining, quarrying, and oil and gas extraction Labour Force by Industry Industry (NAICS 2017) - 22 Utilities Labour Force by Industry (NAICS 2017) - 23 Construction Labour Force by Industry (NAICS 2017) - 24 Utilities Labour Force by Industry (NAICS 2017) - 24 Utilities Labour Force by Industry (NAICS 2017) - 24 Utilities Labour Force by Industry (NAICS 2017) - 25 Construction Labour Force by Industry (NAICS 2017) - 24 Utilities Labour Force by Industry (NAICS 2017) - 24 Utilities Labour Force by Industry (NAICS 2017) - 24 Utilities Labour Force by Industry (NAICS 2017) - 24 Utilities Labour Force by Industry (NAICS 2017) - 24 Utilities Labour Force by Industry (NAICS 2017) - 24 Utilities Labour Force by Industry (NAICS 2017) - 24 Utilities Labour Force by Industry (NAICS 2017) - 24 Utilities Labour Force by Industry (NAICS 2017) - 24 Utilities Labour Force by				
A21OCTSERV Occupation (NOC 2021) - 6 Sales and service occupations  Labour Force by Occupation  A21OCTRAD Occupation (NOC 2021) - 7 Trades, transport and equipment operators and related occupations  Labour Force by Occupation  A21OCTRAD Occupation (NOC 2021) - 8 Natural resources, agriculture and related production occupations  Labour Force by Occupation  A21OCTSCND Occupation (NOC 2021) - 9 Occupations in manufacturing and utilities  Labour Force by Occupation  A21NTTT Total Labour Force Population 15 Years or Over by Industry (NAICS 2017)  Labour Force by Industry  A21NTNAT Industry (NAICS 2017) - Industry - Not applicable  Labour Force by Industry	465	A21OCTSSER		
A21OCTTRAD Occupation (NOC 2021) - 7 Trades, transport and equipment operators and related occupations Labour Force by Occupation (NOC 2021) - 8 Natural resources, agriculture and related production occupations Labour Force by Occupation (NOC 2021) - 9 Occupation in manufacturing and utilities Labour Force by Occupation (NOC 2021) - 9 Occupation in manufacturing and utilities Labour Force by Industry (NAICS 2017) - 1 Labour Force Population 15 Years or Over by Industry (NAICS 2017) Labour Force by Industry (NAICS 2017) - 1 Labour Force by Industry (NAICS 2017) - 1 Labour Force by Industry (NAICS 2017) - 1 Labour Force by Industry (NAICS 2017) - 21 Industry (NAICS 2017) - 21 Industry (NAICS 2017) - 21 Industry (NAICS 2017) - 22 Utilities Labour Force by Industry (NAICS 2017) - 23 Construction Labour Force by Industry (NAICS 2017) - 24 Utilities Labour Force by Industry (NAICS 2017) - 24 Utilities Labour Force by Industry (NAICS 2017) - 23 Construction Labour Force by Industry (NAICS 2017) - 24 Utilities Labour Force by Industry (NAICS 2017) - 24 Utilities Labour Force by Industry (NAICS 2017) - 24 Utilities Labour Force by Industry (NAICS 2017) - 25 Construction Labour Force by Industry (NAICS 2017) - 24 Utilities Labour Force by Industry (NAICS 2017) - 24 Utilities Labour Force by Industry (NAICS 2017) - 24 Utilities Labour Force by Industry (NAICS 2017) - 24 Utilities Labour Force by Industry (NAICS 2017) - 24 Utilities Labour Force by Industry (NAICS 2017) - 24 Utilities Labour Force by Industry (NAICS 2017) - 24 Utilities Labour Force by Industry (NAICS 2017) - 24 Utilities Labour Force by Industry (NAICS 2017) - 24 Utilities Labour Force by Industry (NAICS 2017) - 24 Utilities Labour Force by Industry (NAICS 2017) - 24 Utilities Labour Force by Industry (NAICS 2017) - 24 Utilities Labour Force by Industry (NAICS 2017) - 24 Utilities Labour Force by Industry (NAICS 2017) - 24 Utilities Labour Force by Industry (NAICS 2017) - 24 Utilities Labour Force by Industry (NAICS 2017) - 24 Utilities Labour Force by In	466	A21OCTARTS	Occupation (NOC 2021) - 5 Occupations in art, culture, recreation and sport	Labour Force by Occupation
A21OCTRIM Occupation (NOC 2021) - 8 Natural resources, agriculture and related production occupations Labour Force by Occupation A21OCTSCND Occupation (NOC 2021) - 9 Occupations in manufacturing and utilities Labour Force by Occupation A21INTT Total Labour Force Population 15 Years or Over by Industry (NAICS 2017) Labour Force by Industry A21INTAIT Industry (NAICS 2017) - Industry - Not applicable Labour Force by Industry A21INTAIL Industry (NAICS 2017) - All industries Labour Force by Industry A21INTAGRI Industry (NAICS 2017) - 11 Agriculture, forestry, fishing and hunting Labour Force by Industry A21INTMINE Industry (NAICS 2017) - 21 Mining, quarrying, and oil and gas extraction Labour Force by Industry A21INTUTIL Industry (NAICS 2017) - 22 Utilities Labour Force by Industry A21INTCSTR Industry (NAICS 2017) - 23 Construction Labour Force by Industry A21INTMANU Industry (NAICS 2017) - 31-33 Manufacturing Labour Force by Industry A21INTMANU Industry (NAICS 2017) - 41 Wholesale trade Labour Force by Industry	467	A21OCTSERV	Occupation (NOC 2021) - 6 Sales and service occupations	
470 A21OCTSCND Occupation (NOC 2021) - 9 Occupations in manufacturing and utilities Labour Force by Occupation 471 A21INTT Total Labour Force Population 15 Years or Over by Industry (NAICS 2017) Labour Force by Industry 472 A21INTAIT Industry (NAICS 2017) - Industry - Not applicable Labour Force by Industry 473 A21INTAIL Industry (NAICS 2017) - All industries Labour Force by Industry 474 A21INTAGRI Industry (NAICS 2017) - 11 Agriculture, forestry, fishing and hunting Labour Force by Industry 475 A21INTMINE Industry (NAICS 2017) - 21 Mining, quarrying, and oil and gas extraction Labour Force by Industry 476 A21INTUIL Industry (NAICS 2017) - 22 Utilities Labour Force by Industry 477 A21INTCSTR Industry (NAICS 2017) - 23 Construction Labour Force by Industry 478 A21INTMANU Industry (NAICS 2017) - 31-33 Manufacturing Labour Force by Industry 479 A21INTWHOL Industry (NAICS 2017) - 41 Wholesale trade Labour Force by Industry	468	A21OCTTRAD		Labour Force by Occupation
471 A21INTT Total Labour Force Population 15 Years or Over by Industry (NAICS 2017) Labour Force by Industry 472 A21INTAT Industry (NAICS 2017) - Industry - Not applicable Labour Force by Industry 473 A21INTALL Industry (NAICS 2017) - All industries Labour Force by Industry 474 A21INTAGRI Industry (NAICS 2017) - 11 Agriculture, forestry, fishing and hunting Labour Force by Industry 475 A21INTMINE Industry (NAICS 2017) - 21 Mining, quarrying, and oil and gas extraction Labour Force by Industry 476 A21INTUTIL Industry (NAICS 2017) - 22 Utilities Labour Force by Industry 477 A21INTCSTR Industry (NAICS 2017) - 23 Construction Labour Force by Industry 478 A21INTMANU Industry (NAICS 2017) - 31-33 Manufacturing Labour Force by Industry 479 A21INTWHOL Industry (NAICS 2017) - 41 Wholesale trade Labour Force by Industry				
472 A21INTAAT Industry (NAICS 2017) - Industry - Not applicable Labour Force by Industry 473 A21INTALL Industry (NAICS 2017) - All industries Labour Force by Industry 474 A21INTAGRI Industry (NAICS 2017) - 11 Agriculture, forestry, fishing and hunting Labour Force by Industry 475 A21INTMINE Industry (NAICS 2017) - 21 Mining, quarrying, and oil and gas extraction Labour Force by Industry 476 A21INTUTIL Industry (NAICS 2017) - 22 Utilities Labour Force by Industry 477 A21INTCSTR Industry (NAICS 2017) - 23 Construction Labour Force by Industry 478 A21INTMANU Industry (NAICS 2017) - 31-33 Manufacturing Labour Force by Industry 479 A21INTWHOL Industry (NAICS 2017) - 41 Wholesale trade Labour Force by Industry				Labour Force by Occupation
473 A21INTALL Industry (NAICS 2017) - All industries Labour Force by Industry 474 A21INTAGRI Industry (NAICS 2017) - 11 Agriculture, forestry, fishing and hunting Labour Force by Industry 475 A21INTMINE Industry (NAICS 2017) - 21 Mining, quarrying, and oil and gas extraction Labour Force by Industry 476 A21INTUTIL Industry (NAICS 2017) - 22 Utilities Labour Force by Industry 477 A21INTCSTR Industry (NAICS 2017) - 23 Construction Labour Force by Industry 478 A21INTMANU Industry (NAICS 2017) - 31-33 Manufacturing 479 A21INTWHOL Industry (NAICS 2017) - 41 Wholesale trade Labour Force by Industry Labour Force by Industry				
474 A21INTAGRI Industry (NAICS 2017) - 11 Agriculture, forestry, fishing and hunting Labour Force by Industry 475 A21INTMINE Industry (NAICS 2017) - 21 Mining, quarrying, and oil and gas extraction Labour Force by Industry 476 A21INTUTIL Industry (NAICS 2017) - 22 Utilities Labour Force by Industry 477 A21INTCSTR Industry (NAICS 2017) - 23 Construction Labour Force by Industry 478 A21INTMANU Industry (NAICS 2017) - 31-33 Manufacturing Labour Force by Industry 479 A21INTWHOL Industry (NAICS 2017) - 41 Wholesale trade Labour Force by Industry				
475 A21INTMINE Industry (NAICS 2017) - 21 Mining, quarrying, and oil and gas extraction Labour Force by Industry 476 A21INTUTIL Industry (NAICS 2017) - 22 Utilities Labour Force by Industry 477 A21INTCSTR Industry (NAICS 2017) - 23 Construction Labour Force by Industry 478 A21INTMANU Industry (NAICS 2017) - 31-33 Manufacturing Labour Force by Industry 479 A21INTWHOL Industry (NAICS 2017) - 41 Wholesale trade Labour Force by Industry				
476 A21INTUTIL Industry (NAICS 2017) - 22 Utilities Labour Force by Industry 477 A21INTCSTR Industry (NAICS 2017) - 23 Construction Labour Force by Industry 478 A21INTMANU Industry (NAICS 2017) - 31-33 Manufacturing Labour Force by Industry 479 A21INTWHOL Industry (NAICS 2017) - 41 Wholesale trade Labour Force by Industry				
477 A21INTCSTR Industry (NAICS 2017) - 23 Construction Labour Force by Industry 478 A21INTMANU Industry (NAICS 2017) - 31-33 Manufacturing Labour Force by Industry 479 A21INTWHOL Industry (NAICS 2017) - 41 Wholesale trade Labour Force by Industry				Labour Force by Industry
478 A21INTMANU Industry (NAICS 2017) - 31-33 Manufacturing Labour Force by Industry 479 A21INTWHOL Industry (NAICS 2017) - 41 Wholesale trade Labour Force by Industry				
479 A21INTWHOL Industry (NAICS 2017) - 41 Wholesale trade Labour Force by Industry				
480   A21INTRETL   Industry (NAICS 2017) - 44-45 Retail trade   Labour Force by Industry				
	480	A21INTRETL	Industry (NAICS 2017) - 44-45 Retail trade	Labour Force by Industry



	Variable	Description	Category
	A21INTTRAN	Industry (NAICS 2017) - 48-49 Transportation and warehousing	Labour Force by Industry
	A21INTINFO	Industry (NAICS 2017) - 51 Information and cultural industries	Labour Force by Industry
	A21INTFINA	Industry (NAICS 2017) - 52 Finance and insurance	Labour Force by Industry
	A21INTREAL	Industry (NAICS 2017) - 53 Real estate and rental and leasing Industry (NAICS 2017) - 54 Professional, scientific and technical services	Labour Force by Industry
	A21INTPROF		Labour Force by Industry
	A21INTMGMT A21INTADMN	Industry (NAICS 2017) - 55 Management of companies and enterprises  Industry (NAICS 2017) - 56 Administrative and support, waste management and remediation services	Labour Force by Industry Labour Force by Industry
	A21INTEDUC	Industry (NAICS 2017) - 50 Administrative and support, waste management and remediation services	Labour Force by Industry
	A21INTHLTH	Industry (NAICS 2017) - 62 Health care and social assistance	Labour Force by Industry
	A21INTARTS	Industry (NAICS 2017) - 71 Arts, entertainment and recreation	Labour Force by Industry
	A21INTACCO	Industry (NAICS 2017) - 72 Accommodation and food services	Labour Force by Industry
	A21INTOTHE	Industry (NAICS 2017) - 81 Other services (except public administration)	Labour Force by Industry
493	A21INTPUBL	Industry (NAICS 2017) - 91 Public administration	Labour Force by Industry
494	A21PWTT	Total Employed Population 15 Years or Over by Place of Work Status	Labour Force by Place of Work
495	A21PWTHOME	Place of Work Status - Worked at home	Labour Force by Place of Work
496	A21PWTOSCA	Place of Work Status - Worked outside Canada	Labour Force by Place of Work
	A21PWTNFIX	Place of Work Status - No fixed workplace address	Labour Force by Place of Work
	A21PWTUSUL	Place of Work Status - Worked at usual place	Labour Force by Place of Work
	A21TRTT	Total Employed Population 15 Years or Over by Mode of Transportation	Labour Force by Mode of Transportation
	A21TRTMOTR	Mode of Transportation - Car, truck or van	Labour Force by Mode of Transportation
	A21TRTDRIV	Mode of Transportation - Car, truck or van - as a driver	Labour Force by Mode of Transportation
	A21TRTPSGR	Mode of Transportation - Car, truck or van - as a passenger	Labour Force by Mode of Transportation
	A21TRTPUBL	Mode of Transportation - Public transit	Labour Force by Mode of Transportation
-	A21TRTWALK A21TRTBIKE	Mode of Transportation - Walked	Labour Force by Mode of Transportation Labour Force by Mode of Transportation
	A21TRTBIKE A21TRTOTHE	Mode of Transportation - Bicycle  Mode of Transportation - Other methods	Labour Force by Mode of Transportation  Labour Force by Mode of Transportation
	A21M1T	Total Population for Mobility Status 1 Year	Mobility Status - 1 Year
	A21M1NMOV	Mobility Status 1 Year - Non-movers	Mobility Status - 1 Year
	A21M1MOV	Mobility Status 1 Year - Movers	Mobility Status - 1 Year
	A21M1NMIG	Mobility Status 1 Year - Non-migrants	Mobility Status - 1 Year
511	A21M1MIG	Mobility Status 1 Year - Migrants	Mobility Status - 1 Year
512	A21M1IMIG	Mobility Status 1 Year - Internal migrants	Mobility Status - 1 Year
513	A21M1TRAPR	Mobility Status 1 Year - Intraprovincial migrants	Mobility Status - 1 Year
514	A21M1TERPR	Mobility Status 1 Year - Interprovincial migrants	Mobility Status - 1 Year
515	A21M1EMIG	Mobility Status 1 Year - External migrants	Mobility Status - 1 Year
	A21M5T	Total Population for Mobility Status 5 Year	Mobility Status - 5 Year
	A21M5NMOV	Mobility Status 5 Year - Non-movers	Mobility Status - 5 Year
	A21M5MOV	Mobility Status 5 Year - Movers	Mobility Status - 5 Year
	A21M5NMIG	Mobility Status 5 Year - Non-migrants	Mobility Status - 5 Year
	A21M5MIG	Mobility Status 5 Year - Migrants	Mobility Status - 5 Year
	A21M5IMIG	Mobility Status 5 Year - Internal migrants	Mobility Status - 5 Year
	A21M5TRAPR A21M5TERPR	Mobility Status 5 Year - Intraprovincial migrants	Mobility Status - 5 Year
	A21M5TERPR A21M5EMIG	Mobility Status 5 Year - Interprovincial migrants  Mobility Status 5 Year - External migrants	Mobility Status - 5 Year  Mobility Status - 5 Year
	A21W3EWIG	Total Labour Force Population 15 Years or Over by Class of Worker	Labour Force by Class of Worker
	A21CWNAT	Class of Worker - Not applicable	Labour Force by Class of Worker
	A21CWALLT	Class of Worker - All classes of workers	Labour Force by Class of Worker
	A21CWEMP	Class of Worker - Employee	Labour Force by Class of Worker
	A21CWPERM	Class of Worker - Permanent position	Labour Force by Class of Worker
530	A21CWTEMP	Class of Worker - Temporary position	Labour Force by Class of Worker
531	A21CWFIX	Class of Worker - Fixed term (1 year or more)	Labour Force by Class of Worker
	A21CWSHRT	Class of Worker - Casual, seasonal or short-term position (less than 1 year)	Labour Force by Class of Worker
533	A21CWPSEI	Class of Worker - Self-employed	Labour Force by Class of Worker
	A21FLT	Total Household Population for First Official Language Spoken	First Official Language Spoken
	A21FLENGL	First Official Language Spoken - English only	First Official Language Spoken
	A21FLFREN	First Official Language Spoken - French only	First Official Language Spoken
	A21FLEF	First Official Language Spoken - English and French	First Official Language Spoken
	A21FLNEF	First Official Language Spoken - Neither English nor French Total Household Regulation for Methor Tongue	First Official Language Spoken
	A21MTT	Total Household Population for Mother Tongue	Detailed Mother Tongue
	A21MTSIN	Mother Tongue - Single Responses	Detailed Mother Tongue
	A21MTOFF A21MTENGL	Mother Tongue - Official Languages  Mother Tongue - English	Detailed Mother Tongue
	A21MTENGL A21MTFREN	Mother Tongue - English  Mother Tongue - French	Detailed Mother Tongue  Detailed Mother Tongue
	A21MTFREN A21MTNON	Mother Tongue - French  Mother Tongue - Non-Official Languages	Detailed Mother Tongue  Detailed Mother Tongue
$\overline{}$	A21MTINDGT	Mother Tongue - Indigenous Languages	Detailed Mother Tongue
	A21MTATIK	Mother Tongue - Hungerious Languages  Mother Tongue - Atikamekw	Detailed Mother Tongue
	A21MTINNU	Mother Tongue - Innu/Montagnais	Detailed Mother Tongue
	A21MTCREEINNOS	Mother Tongue - Cree-Innu Languages, n.i.e	Detailed Mother Tongue
	A21MTMIKM	Mother Tongue - Mi'kmaq	Detailed Mother Tongue
	A21MTOJCREE	Mother Tongue - Ojibway	Detailed Mother Tongue
	A21MTATHA	Mother Tongue - Oji-Cree	Detailed Mother Tongue
	A21MTOJIB	Mother Tongue - Athabaskan Languages, n.i.e	Detailed Mother Tongue
	A21MTDENE	Mother Tongue - Dene	Detailed Mother Tongue
	A21MTINUK	Mother Tongue - Inuktitut	Detailed Mother Tongue
$\overline{}$	A21MTINDG	Mother Tongue - Indigenous Languages, n.i.e	Detailed Mother Tongue
	A21MTNINDG	Mother tongue - Non-Indigenous Languages	Detailed Mother Tongue
	A21MTKABY	Mother Tongue - Kabyle	Detailed Mother Tongue
	A21MTBERB	Mother Tongue - Berber languages, n.i.e.	Detailed Mother Tongue
	A21MTAFAS	Mother Tongue - Afro-Asiatic Languages, n.i.e	Detailed Mother Tongue
560	A21MTOROM	Mother Tongue - Oromo	Detailed Mother Tongue



Order	Variable	Description	Category
561	A21MTSOMA	Mother Tongue - Somali	Detailed Mother Tongue
	A21MTAMHA	Mother Tongue - Amharic	Detailed Mother Tongue
563	A21MTARAB	Mother Tongue - Arabic	Detailed Mother Tongue
	A21MTASSY	Mother Tongue - Assyrian Neo-Aramitc	Detailed Mother Tongue
565	A21MTCHAL	Mother Tongue - Chaldean Neo-Aramitc	Detailed Mother Tongue
566	A21MTHEBR	Mother Tongue - Hebrew	Detailed Mother Tongue
567	A21MTMALT	Mother Tongue - Maltese	Detailed Mother Tongue
568	A21MTTIGR	Mother Tongue - Tigrigna	Detailed Mother Tongue
	A21MTKHME	Mother Tongue - Khmer (Cambodian)	Detailed Mother Tongue
570	A21MTVIET	Mother Tongue - Vietnamese	Detailed Mother Tongue
	A21MTAUSO	Mother Tongue - Austronesian Languages, n.i.e	Detailed Mother Tongue
	A21MTCEBU	Mother Tongue - Cenuano	Detailed Mother Tongue
573	A21MTHILI	Mother Tongue - Hiligaynon	Detailed Mother Tongue
	A21MTILOC	Mother Tongue - Ilocano	Detailed Mother Tongue
	A21MTMALY A21MTTAGA	Mother Tongue - Malagasy  Mother Tongue - Tagalog (Pilipino, Filipino)	Detailed Mother Tongue
	A21MTCNIE	Mother Tongue - Creole Languages, n.i.e	Detailed Mother Tongue  Detailed Mother Tongue
	A21MTCREO	Mother Tongue - Creole Languages, nine  Mother Tongue - Creole, n.o.s	Detailed Mother Tongue
579	A21MTDRAV	Mother Tongue - Dravidian Languages, n.i.e.	Detailed Mother Tongue
	A21MTMALA	Mother Tongue - Malayalam	Detailed Mother Tongue
	A21MTTAMI	Mother Tongue - Tamil	Detailed Mother Tongue
	A21MTTELU	Mother Tongue - Telugu	Detailed Mother Tongue
583	A21MTALBA	Mother Tongue - Albanian	Detailed Mother Tongue
584	A21MTARME	Mother Tongue - Armenian	Detailed Mother Tongue
	A21MTLATV	Mother Tongue - Latvian	Detailed Mother Tongue
	A21MTLITH	Mother Tongue - Lithuanian	Detailed Mother Tongue
	A21MTSLAV	Mother Tongue - Slavic languages, n.i.e.	Detailed Mother Tongue
	A21MTBULG	Mother Tongue - Bulgarian	Detailed Mother Tongue
589	A21MTCZEC	Mother Tongue - Czech	Detailed Mother Tongue
	A21MTMACE	Mother Tongue - Macedonian	Detailed Mother Tongue
	A21MTPOLI	Mother Tongue - Polish	Detailed Mother Tongue
592	A21MTRUSS	Mother Tongue - Russian	Detailed Mother Tongue
	A21MTBOSN	Mother Tongue - Bosnian	Detailed Mother Tongue
	A21MTCROA	Mother Tongue - Croatian	Detailed Mother Tongue
595 596	A21MTSERB A21MTSBCR	Mother Tongue - Serbian	Detailed Mother Tongue  Detailed Mother Tongue
	A21MTSLOK	Mother Tongue - Serbo-Croatian, n.i.e.  Mother Tongue - Slovak	Detailed Mother Tongue
	A21MTSLOV	Mother Tongue - Slovene (Slovenian)	Detailed Mother Tongue
599	A21MTUKRA	Mother Tongue - Ukrainian	Detailed Mother Tongue
	A21MTYIDD	Mother Tongue - Yiddish	Detailed Mother Tongue
	A21MTAFRK	Mother Tongue - Afrikaans	Detailed Mother Tongue
602	A21MTGRMO	Mother Tongue - Germanic languages, n.i.e.	Detailed Mother Tongue
	A21MTGERM	Mother Tongue - German	Detailed Mother Tongue
604	A21MTDUTC	Mother Tongue - Dutch	Detailed Mother Tongue
605	A21MTDANI	Mother Tongue - Danish	Detailed Mother Tongue
606	A21MTNORW	Mother Tongue - Norwegian	Detailed Mother Tongue
	A21MTSWED	Mother Tongue - Swedish	Detailed Mother Tongue
	A21MTGREE	Mother Tongue - Greek	Detailed Mother Tongue
609	A21MTBENG	Mother Tongue - Bengali	Detailed Mother Tongue
	A21MTGUJA	Mother Tongue - Gujarati	Detailed Mother Tongue
	A21MTHIND	Mother Tongue - Hindi	Detailed Mother Tongue
612	A21MTINIR	Mother Tongue - Indo-Iranian languages, n.i.e.	Detailed Mother Tongue
	A21MTMARA	Mother Tongue - Marathi	Detailed Mother Tongue
_	A21MTNEPA	Mother Tongue - Nepali	Detailed Mother Tongue  Detailed Mother Tongue
	A21MTPANJ A21MTSIND	Mother Tongue - Punjabi (Panjabi)	Š
	A21MTSIND A21MTSINH	Mother Tongue - Sindhi Mother Tongue - Sinhala (Sinhalese)	Detailed Mother Tongue  Detailed Mother Tongue
	A21MTURDU	Mother Tongue - Urdu	Detailed Mother Tongue  Detailed Mother Tongue
	A21MTKURD	Mother Tongue - Kurdish	Detailed Mother Tongue
	A21MTPASH	Mother Tongue - Pashto	Detailed Mother Tongue
	A21MTPERS	Mother Tongue - Persian, n.i.e.	Detailed Mother Tongue
622	A21MTITAL	Mother Tongue - Italian	Detailed Mother Tongue
	A21MTPORT	Mother Tongue - Portuguese	Detailed Mother Tongue
	A21MTROMA	Mother Tongue - Romanian	Detailed Mother Tongue
625	A21MTSPAN	Mother Tongue - Spanish	Detailed Mother Tongue
626	A21MTJAPA	Mother Tongue - Japanese	Detailed Mother Tongue
	A21MTKORE	Mother Tongue - Korean	Detailed Mother Tongue
	A21MTNIGC	Mother Tongue - Niger-Congo languages, n.i.e.	Detailed Mother Tongue
	A21MTAKAN	Mother Tongue - Akan (Twi)	Detailed Mother Tongue
	A21MTRWAN	Mother Tongue - Kinyarwanda (Rwanda)	Detailed Mother Tongue
	A21MTRUND	Mother Tongue - Rundi (Kirundi)	Detailed Mother Tongue
	A21MTSWAH	Mother Tongue - Swahili	Detailed Mother Tongue
	A21MTYORU	Mother Tongue - Yoruba	Detailed Mother Tongue
	A21MTNISA	Mother Tongue - Nilo-Saharan languages	Detailed Mother Tongue
635	A21MTSIGN	Mother Tongue - Sign languages	Detailed Mother Tongue
636	A21MTHAKK	Mother Tongue - Hakka	Detailed Mother Tongue
627			
	A21MTMAND	Mother Tongue - Mandarin	Detailed Mother Tongue
638	A21MTMAND A21MTSINO	Mother Tongue - Sino-Tibetan languages, n.i.e.	Detailed Mother Tongue
638 639	A21MTMAND		-



Schen Western Company (Contracted)  4.1 ALENTRIE Makes Topics, Text Contracted)  4.2 ALENTRIE Makes Topics, Text Contracted (Contracted)  4.3 ALENTRIE Makes Topics, Text Contracted (Contracted)  4.4 ALENTRIE Makes Topics, Text Contracted (Contracted)  4.5 ALENTRIE Makes Topics, Text Contracted (Contracted)  4.6 ALENTRIE Makes Topics, Text Contracted (Contracted)  4. ALENTRIE Makes Topics, Text Contracted (Co				
Applied   Mether Imprace Cimens on no.		Variable	Description	Category
Marie   Motor Toppe   The September   Toppe   Motor Motor Toppe   Motor Motor Toppe   Motor				
See   Martin   Description   See   Martin   Torque - Land				
Section   Desired Member Troppe   Personal Improvement   Desired Membe				
Section   Desire   Months Tongue - Extrains				
ADMINISTOR   ADM	646	A21MTTUKO	Mother Tongue - Turkic languages, n.i.e.	Detailed Mother Tongue
Mother Torgoe, Empirical Mother Torgoe, Empirical Mother Torgoe (1997)   Mother Torgoe Empirical Mother Torgoe (1997)   Mother Torgoe, Empirical and rich official Impage)				Detailed Mother Tongue
Monther Tongon - Other Programmer   Design Memory Tongon - Other Strong - Other				
Statistics   Methods Tongon Chies   Ontailed Mother Tongon				
Application				
Mother Forgue - Fight is an effection				
Section   Sect				
Mother Tongue - Segrits, French and non-official languages   Destailed Mother Tongue	654	A21MTMEN	Mother Tongue - English and non-official language	Detailed Mother Tongue
Application   Desiration   De				
Season   Comment   Comme				
Desire   Language at Home - English   Language   Language   Desire   Language   Language at Home - English   Desire   Language at Home - English   Language   La				
Language at Home - Official Languages   Desirable Languages (Speck Most Officer at Home   Desirable Languages (Speck Most Officer at Home   Desirable Languages at Home - French   Control				
Set   Aphilicity   Company of Normal Company o	-			
Second Comment				
Description		A21HLFREN		
STITEMEN   Language at Home - Notward Montage as				
Set   STHENMS   Language at Home - From Montagrans   Detailed Language Spoker Most Offer at Home				
Control   Cont				
College   California   Language at Home - Olivery   Detailed Language Spoken Most Offen at Home				
Detailed Language Stoken Most Offer at Home				
Detailed Language Solem Most Offen at Home				
AZI-HLENK   Language at Home - Involvibil   Detailed Language Spoker Most Often at Home				
AZHHNIK Language at Home - Indigenous Languages, n.i.e Detailed Language gober Most Often at Home D74 AZHHNING Language at Home - Indigenous Languages, n.i.e Detailed Language gober Most Often at Home D75 AZHHNINGS Language at Home - Kebyle Detailed Language gober Most Often at Home D76 AZHHKABY Language at Home - Kebyle D77 AZHHKABY Language at Home - Rober Languages, n.i.e Detailed Language gober Most Often at Home D78 AZHHKABY Language at Home - Mor-A-slatic Languages, n.i.e Detailed Language gober Most Often at Home D78 AZHHKABY Language at Home - Arm-A-slatic Languages, n.i.e Detailed Language gober Most Often at Home D79 AZHHKABY Language at Home - Arm-A-slatic Languages, n.i.e Detailed Language gober Most Often at Home D79 AZHHKABY Language at Home - Armbrid D79 AZHHKABY Language at Home - Mostrid Langua			Language at Home - Athabaskan Languages, n.i.e	Detailed Language Spoken Most Often at Home
AZTHUNDS   Language at Home - Hordingsmout Languages   Detailed Language Spoken Most Offers at Home	_			
AZIHLINING   Language at Home - Mon-Indigenous Languages   Detailed Language Solower Most Often at Home				
AZHIKARY   Language at Home - Kabyle   Detailed Language Sooken Most Often at Home				
AZHHERBR   Language at Home - Berber languages, n.i.e.   Detailed Language Spoken Most Often at Home				
AZ1HARAS   Language at Home - Ormon				
BAZHHSDMA   Language at Home - Somali   Detailed Language Spoken Most Often at Home				
B231 A21HAMHA   Language at Home - Ambit   Detailed Language Spoken Most Often at Home	679	A21HLOROM	Language at Home - Oromo	Detailed Language Spoken Most Often at Home
BAZIHLARAB   Language at Home - Arabic   Detailed Language Spoken Most Offen at Home				
A21HLASSY   Language at Home - Assyrian Neo-Aramitc   Detailed Language Spoken Most Often at Home				
A21HLCHAL   Language at Home - Chaldean Neo-Aramite   Detailed Language Spoken Most Often at Home	-			
A21HLHERR   Language at Home - Hebrew   Detailed Language Spoken Most Offer at Home				
Betailed Language Spoken Most Often at Home				
Bas   A21HLKHME   Language at Home - Khmer (Cambodian)   Detailed Language Spoken Most Often at Home	-			
A21HLVIET   Language at Home - Vectnamese   Detailed Language Spoken Most Often at Home	687	A21HLTIGR	Language at Home - Tigrigna	Detailed Language Spoken Most Often at Home
A21HLAUSO   Language at Home - Austronesian Languages, n.i.e   Detailed Language Spoken Most Often at Home				
A21HLCEBU   Language at Home - Cenuano   Detailed Language Spoken Most Often at Home				
A21HLHIU   Language at Home - Hiligaynon   Detailed Language Spoken Most Often at Home				
Detailed Language Spoken Most Often at Home   Detailed Language Spoken Most Often at Home				
A21HLMALY   Language at Home - Malagasy   Detailed Language Spoken Most Often at Home				
A21HLTAGA   Language at Home - Tagalog (Pilipino, Filipino)   Detailed Language Spoken Most Often at Home				
697 A21HLDRAV Language at Home - Creole, n.o.s  698 A21HLDRAV Language at Home - Dravidian Languages, n.i.e.  699 A21HLDRAV Language at Home - Malayalam  690 A21HLTAMI Language at Home - Malayalam  691 A21HLTAMI Language at Home - Tamil  692 A21HLTAMI Language at Home - Tamil  693 A21HLTAMI Language at Home - Tamil  694 A21HLTAMI Language at Home - Tamil  695 A21HLTAMI Language at Home - Tamil  696 A21HLTAMI Language at Home - Tamil  697 A21HLTAMI Language at Home - Tamil  698 A21HLTAMI Language at Home - Tamil  699 A21HLTAMI Language at Home - Albanian  700 A21HLTAMI Language at Home - Albanian  701 A21HLTAMI Language at Home - Albanian  702 A21HLABME Language at Home - Albanian  703 A21HLARME Language at Home - Latvian  704 A21HLATV Language at Home - Latvian  705 A21HLUTH Language at Home - Litvianian  706 A21HLSLAV Language at Home - Slavic languages, n.i.e.  707 A21HLBUIG Language at Home - Slavic languages, n.i.e.  708 A21HLBUIG Language at Home - Bulgarian  709 A21HLBUIG Language at Home - Bulgarian  709 A21HLBUIG Language at Home - Macedonian  709 A21HLBUIG Language at Home - Macedonian  700 A21HLBUIG Language at Home - Macedonian  700 A21HLBUIS Language at Home - Macedonian  700 A21HLBUIS Language at Home - Macedonian  700 A21HLBUIS Language at Home - Polish  700 A21HLBUIS Language at Home - Macedonian  700 Detailed Language Spoken Most Often at Home  700 A21HLBUIS Language at Home - Polish  700 Detailed Language Spoken Most Often at Home  700 A21HLBUIS Language at Home - Polish  700 Language at Home - Polish  700 Language at Home - Serboian  700 Detailed Language Spoken Most Often at Home  700 A21HLBOIS Language at Home - Serboian  700 Detailed Language Spoken Most Often at Home  700 Language at Home - Serboian  700 Language at Home - Serboian  700 Detailed Language Spoken Most Often at Home  700 Language at Home - Serboian  700 Language at Home - Slovak  700 Language at Home - Slovak  700 Language at Home - Slovak  700 Language Spoken Most Often at Home  700 Language Spoken Most Often at Home  700 La				Detailed Language Spoken Most Often at Home
A21HLDRAV				
A21HLMALA   Language at Home - Malayalam   Detailed Language Spoken Most Often at Home				
A21HLTAMI				
A21HLTELU				
702A21HLALBALanguage at Home - AlbanianDetailed Language Spoken Most Often at Home703A21HLARMELanguage at Home - ArmenianDetailed Language Spoken Most Often at Home704A21HLLATVLanguage at Home - LatvianDetailed Language Spoken Most Often at Home705A21HLLITHLanguage at Home - LithuanianDetailed Language Spoken Most Often at Home706A21HLSLAVLanguage at Home - Slavic languages, n.i.e.Detailed Language Spoken Most Often at Home707A21HLBULGLanguage at Home - BulgarianDetailed Language Spoken Most Often at Home708A21HLCZECLanguage at Home - MacedonianDetailed Language Spoken Most Often at Home709A21HLPOLILanguage at Home - PolishDetailed Language Spoken Most Often at Home710A21HLRDSLanguage at Home - RussianDetailed Language Spoken Most Often at Home711A21HLBOSNLanguage at Home - RussianDetailed Language Spoken Most Often at Home712A21HLCROALanguage at Home - CroatianDetailed Language Spoken Most Often at Home713A21HLCROALanguage at Home - SerbianDetailed Language Spoken Most Often at Home715A21HLSERBLanguage at Home - SerbianDetailed Language Spoken Most Often at Home716A21HLSLOKLanguage at Home - SlovakDetailed Language Spoken Most Often at Home717A21HLSLOVLanguage at Home - Slovaen (Slovenian)Detailed Language Spoken Most Often at Home718A21HLSLOVLanguage at Home - Slovene (Slovenian)Detailed Language Spoken M				
A21HLARME   Language at Home - Armenian   Detailed Language Spoken Most Often at Home	-			
A21HLIATV				
706A21HLSLAVLanguage at Home - Slavic languages, n.i.e.Detailed Language Spoken Most Often at Home707A21HLBULGLanguage at Home - BulgarianDetailed Language Spoken Most Often at Home708A21HLCZECLanguage at Home - CzechDetailed Language Spoken Most Often at Home709A21HLMACELanguage at Home - MacedonianDetailed Language Spoken Most Often at Home710A21HLPOULLanguage at Home - PolishDetailed Language Spoken Most Often at Home711A21HLRUSSLanguage at Home - RussianDetailed Language Spoken Most Often at Home712A21HLBOSNLanguage at Home - BosnianDetailed Language Spoken Most Often at Home713A21HLCROALanguage at Home - CroatianDetailed Language Spoken Most Often at Home714A21HLSERBLanguage at Home - SerbianDetailed Language Spoken Most Often at Home715A21HLSBCRLanguage at Home - SerbianDetailed Language Spoken Most Often at Home716A21HLSLOKLanguage at Home - SlovakDetailed Language Spoken Most Often at Home717A21HLSLOKLanguage at Home - Slovaen (Slovenian)Detailed Language Spoken Most Often at Home718A21HLUKRALanguage at Home - UkrainianDetailed Language Spoken Most Often at Home	704	A21HLLATV		Detailed Language Spoken Most Often at Home
A21HLBULG   Language at Home - Bulgarian   Detailed Language Spoken Most Often at Home				
708     A21HLCZEC     Language at Home - Czech     Detailed Language Spoken Most Often at Home       709     A21HLMACE     Language at Home - Macedonian     Detailed Language Spoken Most Often at Home       710     A21HLPOLI     Language at Home - Polish     Detailed Language Spoken Most Often at Home       711     A21HLRUSS     Language at Home - Russian     Detailed Language Spoken Most Often at Home       712     A21HLBOSN     Language at Home - Bosnian     Detailed Language Spoken Most Often at Home       713     A21HLCROA     Language at Home - Croatian     Detailed Language Spoken Most Often at Home       714     A21HLSERB     Language at Home - Serbian     Detailed Language Spoken Most Often at Home       715     A21HLSLOK     Language at Home - Serbo-Croatian, n.i.e.     Detailed Language Spoken Most Often at Home       716     A21HLSLOK     Language at Home - Slovak     Detailed Language Spoken Most Often at Home       717     A21HLSLOV     Language at Home - Slovene (Slovenian)     Detailed Language Spoken Most Often at Home       718     A21HLUKRA     Language at Home - Ukrainian     Detailed Language Spoken Most Often at Home				
709     A21HLMACE     Language at Home - Macedonian     Detailed Language Spoken Most Often at Home       710     A21HLPOLI     Language at Home - Polish     Detailed Language Spoken Most Often at Home       711     A21HLRUSS     Language at Home - Russian     Detailed Language Spoken Most Often at Home       712     A21HLBOSN     Language at Home - Bosnian     Detailed Language Spoken Most Often at Home       713     A21HLCROA     Language at Home - Croatian     Detailed Language Spoken Most Often at Home       714     A21HLSERB     Language at Home - Serbian     Detailed Language Spoken Most Often at Home       715     A21HLSBCR     Language at Home - Serbo-Croatian, n.i.e.     Detailed Language Spoken Most Often at Home       716     A21HLSLOK     Language at Home - Slovene (Slovenian)     Detailed Language Spoken Most Often at Home       717     A21HLSLOV     Language at Home - Slovene (Slovenian)     Detailed Language Spoken Most Often at Home       718     A21HLUKRA     Language at Home - Ukrainian     Detailed Language Spoken Most Often at Home	-			
710     A21HLPOLI     Language at Home - Polish     Detailed Language Spoken Most Often at Home       711     A21HLRUSS     Language at Home - Russian     Detailed Language Spoken Most Often at Home       712     A21HLBOSN     Language at Home - Bosnian     Detailed Language Spoken Most Often at Home       713     A21HLCROA     Language at Home - Croatian     Detailed Language Spoken Most Often at Home       714     A21HLSERB     Language at Home - Serbian     Detailed Language Spoken Most Often at Home       715     A21HLSBCR     Language at Home - Serbo-Croatian, n.i.e.     Detailed Language Spoken Most Often at Home       716     A21HLSLOK     Language at Home - Slovak     Detailed Language Spoken Most Often at Home       717     A21HLSLOV     Language at Home - Slovene (Slovenian)     Detailed Language Spoken Most Often at Home       718     A21HLSLOV     Language at Home - Ukrainian     Detailed Language Spoken Most Often at Home	-			
711     A21HLRUSS     Language at Home - Russian     Detailed Language Spoken Most Often at Home       712     A21HLBOSN     Language at Home - Bosnian     Detailed Language Spoken Most Often at Home       713     A21HLCROA     Language at Home - Croatian     Detailed Language Spoken Most Often at Home       714     A21HLSERB     Language at Home - Serbian     Detailed Language Spoken Most Often at Home       715     A21HLSBCR     Language at Home - Serbo-Croatian, n.i.e.     Detailed Language Spoken Most Often at Home       716     A21HLSLOK     Language at Home - Slovak     Detailed Language Spoken Most Often at Home       717     A21HLSLOV     Language at Home - Slovene (Slovenian)     Detailed Language Spoken Most Often at Home       718     A21HLUKRA     Language at Home - Ukrainian     Detailed Language Spoken Most Often at Home				
712     A21HLBOSN     Language at Home - Bosnian     Detailed Language Spoken Most Often at Home       713     A21HLCROA     Language at Home - Croatian     Detailed Language Spoken Most Often at Home       714     A21HLSERB     Language at Home - Serbian     Detailed Language Spoken Most Often at Home       715     A21HLSBCR     Language at Home - Serbo-Croatian, n.i.e.     Detailed Language Spoken Most Often at Home       716     A21HLSLOK     Language at Home - Slovak     Detailed Language Spoken Most Often at Home       717     A21HLSLOV     Language at Home - Slovene (Slovenian)     Detailed Language Spoken Most Often at Home       718     A21HLUKRA     Language at Home - Ukrainian     Detailed Language Spoken Most Often at Home	-			
714     A21HLSERB     Language at Home - Serbian     Detailed Language Spoken Most Often at Home       715     A21HLSBCR     Language at Home - Serbo-Croatian, n.i.e.     Detailed Language Spoken Most Often at Home       716     A21HLSLOK     Language at Home - Slovak     Detailed Language Spoken Most Often at Home       717     A21HLSLOV     Language at Home - Slovene (Slovenian)     Detailed Language Spoken Most Often at Home       718     A21HLUKRA     Language at Home - Ukrainian     Detailed Language Spoken Most Often at Home				Detailed Language Spoken Most Often at Home
715     A21HLSBCR     Language at Home - Serbo-Croatian, n.i.e.     Detailed Language Spoken Most Often at Home       716     A21HLSLOK     Language at Home - Slovak     Detailed Language Spoken Most Often at Home       717     A21HLSLOV     Language at Home - Slovene (Slovenian)     Detailed Language Spoken Most Often at Home       718     A21HLUKRA     Language at Home - Ukrainian     Detailed Language Spoken Most Often at Home				
716     A21HLSLOK     Language at Home - Slovak     Detailed Language Spoken Most Often at Home       717     A21HLSLOV     Language at Home - Slovene (Slovenian)     Detailed Language Spoken Most Often at Home       718     A21HLUKRA     Language at Home - Ukrainian     Detailed Language Spoken Most Often at Home	-			
717     A21HLSLOV     Language at Home - Slovene (Slovenian)     Detailed Language Spoken Most Often at Home       718     A21HLUKRA     Language at Home - Ukrainian     Detailed Language Spoken Most Often at Home	_			
718 A21HLUKRA Language at Home - Ukrainian Detailed Language Spoken Most Often at Home				
	-			
720 A21HLAFRK Language at Home - Afrikaans Detailed Language Spoken Most Often at Home	-			



Order	Variable	Description	Category
721	A21HLGRMO	Language at Home - Germanic languages, n.i.e.	Detailed Language Spoken Most Often at Home
722 723	A21HLGERM A21HLDUTC	Language at Home - German	Detailed Language Spoken Most Often at Home
724	A21HLDOTC	Language at Home - Dutch  Language at Home - Danish	Detailed Language Spoken Most Often at Home  Detailed Language Spoken Most Often at Home
725	A21HLNORW	Language at Home - Norwegian	Detailed Language Spoken Most Often at Home
726	A21HLSWED	Language at Home - Swedish	Detailed Language Spoken Most Often at Home
727	A21HLGREE	Language at Home - Greek	Detailed Language Spoken Most Often at Home
728	A21HLBENG	Language at Home - Bengali	Detailed Language Spoken Most Often at Home
729	A21HLGUJA	Language at Home - Gujarati	Detailed Language Spoken Most Often at Home
730	A21HLHIND	Language at Home - Hindi	Detailed Language Spoken Most Often at Home
731	A21HLINIR	Language at Home - Indo-Iranian languages, n.i.e.	Detailed Language Spoken Most Often at Home
732	A21HLMARA	Language at Home - Marathi	Detailed Language Spoken Most Often at Home
733	A21HLNEPA	Language at Home - Nepali	Detailed Language Spoken Most Often at Home
734	A21HLPANJ	Language at Home - Punjabi (Panjabi)	Detailed Language Spoken Most Often at Home
735	A21HLSIND	Language at Home - Sindhi	Detailed Language Spoken Most Often at Home
736	A21HLSINH	Language at Home - Sinhala (Sinhalese)	Detailed Language Spoken Most Often at Home
737	A21HLURDU	Language at Home - Urdu	Detailed Language Spoken Most Often at Home
738	A21HLKURD	Language at Home - Kurdish	Detailed Language Spoken Most Often at Home
739 740	A21HLPASH A21HLPERS	Language at Home - Pashto	Detailed Language Spoken Most Often at Home  Detailed Language Spoken Most Often at Home
741	A21HLITAL	Language at Home - Persian, n.i.e.  Language at Home - Italian	Detailed Language Spoken Most Often at Home
742	A21HLFORT	Language at Home - Portuguese	Detailed Language Spoken Most Often at Home
743	A21HLROMA	Language at Home - Romanian	Detailed Language Spoken Most Often at Home
744	A21HLSPAN	Language at Home - Spanish	Detailed Language Spoken Most Often at Home
745	A21HUAPA	Language at Home - Japanese	Detailed Language Spoken Most Often at Home
746	A21HLKORE	Language at Home - Korean	Detailed Language Spoken Most Often at Home
747	A21HLNIGC	Language at Home - Niger-Congo languages, n.i.e.	Detailed Language Spoken Most Often at Home
748	A21HLAKAN	Language at Home - Akan (Twi)	Detailed Language Spoken Most Often at Home
749	A21HLRWAN	Language at Home - Kinyarwanda (Rwanda)	Detailed Language Spoken Most Often at Home
750	A21HLRUND	Language at Home - Rundi (Kirundi)	Detailed Language Spoken Most Often at Home
751	A21HLSWAH	Language at Home - Swahili	Detailed Language Spoken Most Often at Home
752	A21HLYORU	Language at Home - Yoruba	Detailed Language Spoken Most Often at Home
753	A21HLNISA	Language at Home - Nilo-Saharan languages	Detailed Language Spoken Most Often at Home
754	A21HLSIGN	Language at Home - Sign languages	Detailed Language Spoken Most Often at Home
755	A21HLHAKK	Language at Home - Hakka	Detailed Language Spoken Most Often at Home
756	A21HLMAND	Language at Home - Mandarin	Detailed Language Spoken Most Often at Home
757	A21HLSINO	Language at Home - Sino-Tibetan languages, n.i.e.	Detailed Language Spoken Most Often at Home
758 759	A21HLMINN A21HLWU	Language at Home - Min Nan (Chaochow, Teochow, Fukien, Taiwanese)  Language at Home - Wu (Shanghainese)	Detailed Language Spoken Most Often at Home  Detailed Language Spoken Most Often at Home
760	A21HLCANT	Language at Home - Yuu (Shangharnese)  Language at Home - Yue (Cantonese)	Detailed Language Spoken Most Often at Home
761	A21HLCHIN	Language at Home - Chinese, n.o.s.	Detailed Language Spoken Most Often at Home
762	A21HLTIBE	Language at Home - Tibeto-Burman languages	Detailed Language Spoken Most Often at Home
763	A21HLLAO	Language at Home - Lao	Detailed Language Spoken Most Often at Home
764	A21HLTHAI	Language at Home - Thai	Detailed Language Spoken Most Often at Home
765	A21HLTUKO	Language at Home - Turkic languages, n.i.e.	Detailed Language Spoken Most Often at Home
766	A21HLTURK	Language at Home - Turkish	Detailed Language Spoken Most Often at Home
767	A21HLESTO	Language at Home - Estonian	Detailed Language Spoken Most Often at Home
768	A21HLFINN	Language at Home - Finnish	Detailed Language Spoken Most Often at Home
769	A21HLHUNG	Language at Home - Hungarian	Detailed Language Spoken Most Often at Home
770	A21HLOTHE	Language at Home - Other	Detailed Language Spoken Most Often at Home
771	A21HLMT	Language at Home - Multiple Responses	Detailed Language Spoken Most Often at Home
772	A21HLMEF	Language at Home - English and French	Detailed Language Spoken Most Often at Home
773	A21HLMEN	Language at Home - English and non-official language	Detailed Language Spoken Most Often at Home
774	A21HLMFN	Language at Home - French and non-official language	Detailed Language Spoken Most Often at Home
775 776	A21HLMEFN A21HLMNO	Language at Home - English, French and non-official language  Language at Home - Multiple non-official languages	Detailed Language Spoken Most Often at Home  Detailed Language Spoken Most Often at Home
777	A21ATHP15P	Total After-Tax income Groups in 2020 for the Population Aged 15 years Or Over in Private Households	Household Pop 15 Plus - Total Income After-Tax (Current Year)
778	A21ATN	Household Population 15 Plus - after-tax Without total income	Household Pop 15 Plus - Total Income After-Tax (Current Year)
779	A21ATY	Household Population 15 Plus - after-tax Without total income	Household Pop 15 Plus - Total Income After-Tax (Current Year)
780	A21AT 10	Household Population 15 Plus - after-tax under \$10,000 (Current Year \$)	Household Pop 15 Plus - Total Income After-Tax (Current Year)
781	A21AT1020	Household Population 15 Plus - after-tax \$10,000 to \$19,999 (Current Year \$)	Household Pop 15 Plus - Total Income After-Tax (Current Year)
782	A21AT2030	Household Population 15 Plus - after-tax \$20,000 to \$29,999 (Current Year \$)	Household Pop 15 Plus - Total Income After-Tax (Current Year)
783	A21AT3040	Household Population 15 Plus - after-tax \$30,000 to \$39,999 (Current Year \$)	Household Pop 15 Plus - Total Income After-Tax (Current Year)
784	A21AT4050	Household Population 15 Plus - after-tax \$40,000 to \$49,999 (Current Year \$)	Household Pop 15 Plus - Total Income After-Tax (Current Year)
785	A21AT5060	Household Population 15 Plus - after-tax \$50,000 to \$59,999 (Current Year \$)	Household Pop 15 Plus - Total Income After-Tax (Current Year)
786	A21AT6070	Household Population 15 Plus - after-tax \$60,000 to \$69,999 (Current Year \$)	Household Pop 15 Plus - Total Income After-Tax (Current Year)
787	A21AT7080	Household Population 15 Plus - after-tax \$70,000 to \$79,999 (Current Year \$)	Household Pop 15 Plus - Total Income After-Tax (Current Year)
788	A21AT8090	Household Population 15 Plus - after-tax \$80,000 to \$89,999 (Current Year \$)	Household Pop 15 Plus - Total Income After-Tax (Current Year)
789	A21AT90100	Household Population 15 Plus - after-tax \$90,000 to \$99,999 (Current Year \$)	Household Pop 15 Plus - Total Income After-Tax (Current Year)
790	A21AT100P	Household Population 15 Plus - after-tax \$100,000 or over (Current Year \$)	Household Pop 15 Plus - Total Income After-Tax (Current Year)
791	A21AT10025	Household Population 15 Plus - after-tax \$100,000 to \$124,999 (Current Year \$)	Household Pop 15 Plus - Total Income After-Tax (Current Year)
792	A21AT125P	Household Population 15 Plus - after-tax \$125,000 or over (Current Year \$)	Household Pop 15 Plus - Total Income After-Tax (Current Year)
793	A21TIHP15P	Total income Groups in 2020 for the Population Aged 15 years Or Over in Private Households	Household Pop 15 Plus - Total Income (Current Year)
794	A21TIN	Household Population 15 Plus - Without total income	Household Pop 15 Plus - Total Income (Current Year)
795	A21TI 10	Household Population 15 Plus - With total income	Household Pop 15 Plus - Total Income (Current Year)
796 797	A21TI_10 A21TI1020	Household Population 15 Plus - under \$10,000 (Current Year \$)  Household Population 15 Plus - \$10,000 to \$19,909 (Current Year \$)	Household Pop 15 Plus - Total Income (Current Year)
797	A21TI2030	Household Population 15 Plus - \$10,000 to \$19,999 (Current Year \$)  Household Population 15 Plus - \$20,000 to \$29,999 (Current Year \$)	Household Pop 15 Plus - Total Income (Current Year)  Household Pop 15 Plus - Total Income (Current Year)
798	A21TI3040	Household Population 15 Plus - \$20,000 to \$29,999 (Current Year \$)  Household Population 15 Plus - \$30,000 to \$39,999 (Current Year \$)	Household Pop 15 Plus - Total Income (Current Year)  Household Pop 15 Plus - Total Income (Current Year)
800	A21TI4050	Household Population 15 Plus - \$40,000 to \$49,999 (Current Year \$)	Household Pop 15 Plus - Total Income (Current Year)
300	1, 42 114030	ן בניבול בין	production of 10 trus - total modific (current real)



Order	Variable	Description	Category
801	A21TI5060	Household Population 15 Plus - \$50,000 to \$59,999 (Current Year \$)	Household Pop 15 Plus - Total Income (Current Year)
802	A21TI6070	Household Population 15 Plus - \$60,000 to \$69,999 (Current Year \$)	Household Pop 15 Plus - Total Income (Current Year)
803	A21TI7080	Household Population 15 Plus - \$70,000 to \$79,999 (Current Year \$)	Household Pop 15 Plus - Total Income (Current Year)
804	A21TI8090	Household Population 15 Plus - \$80,000 to \$89,999 (Current Year \$)	Household Pop 15 Plus - Total Income (Current Year)
805	A21TI90100	Household Population 15 Plus - \$90,000 to \$99,999 (Current Year \$)	Household Pop 15 Plus - Total Income (Current Year)
806	A21TI100P	Household Population 15 Plus - \$100,000 or over (Current Year \$)	Household Pop 15 Plus - Total Income (Current Year)
807	A21TI10050	Household Population 15 Plus - \$100,000 to \$149,999 (Current Year \$)	Household Pop 15 Plus - Total Income (Current Year)
808	A21TI150P	Household Population 15 Plus - \$150,000 or over (Current Year \$)	Household Pop 15 Plus - Total Income (Current Year)



## DemoStats 2023

	I	I	
Order	Variable	Description	Category
1	EHYBASPOP	Total Population Total University of the Control of	Basics
2	EHYBASHHD EHYBASHPOP	Total Households Total Household Population	Basics Basics
4	EHYBAS12P	Total Population 12 Year Or Over	Basics
5	EHYBAS15P		Basics
6	EHYBAS18P	· ·	Basics
7	EHYBAS19P	Total Population 19 Years Or Over	Basics
8	EHYBAS12HP	Total Household Population 12 Years Or Over	Basics
9	EHYBAS15HP	Total Household Population 15 Years Or Over	Basics
10	EHYBAS18HP		Basics
11	EHYBAS19HP	Total Household Population 19 Years Or Over	Basics
12	EHYBASTNGH	Total Household Population 12 To 17	Basics
13	EHYBASADUH	Total Household Population 25 To 64	Basics
14	EHYBASCF	Total Census Families	Basics
15	EHYBASCFH	Total Census Family Households	Basics
16	EHYBASKID		Basics
17	EHYBASLF	Total Household Population 15 Years Or Over In The Labour Force	Basics
18	EHYPTAPOP	Total Population	Total Population by Age
19	EHYPTA_0_4	Total 0 To 4	Total Population by Age
20	EHYPTA_5_9	Total 5 To 9	Total Population by Age
21	EHYPTA1014	Total 10 To 14	Total Population by Age
22	EHYPTA1519	Total 15 To 19	Total Population by Age Total Population by Age
23	EHYPTA2024 EHYPTA2529	Total 20 To 24  Total 25 To 29	Total Population by Age  Total Population by Age
25	EHYPTA3034	Total 30 To 34	Total Population by Age  Total Population by Age
26	EHYPTA3539	Total 35 To 39	Total Population by Age  Total Population by Age
27	EHYPTA4044	Total 40 To 44	Total Population by Age
28	EHYPTA4549	Total 45 To 49	Total Population by Age
29	EHYPTA5054	Total 50 To 54	Total Population by Age
30	EHYPTA5559	Total 55 To 59	Total Population by Age
31	EHYPTA6064	Total 60 To 64	Total Population by Age
32	EHYPTA6569	Total 65 To 69	Total Population by Age
33	EHYPTA7074	Total 70 To 74	Total Population by Age
34	EHYPTA7579	Total 75 To 79	Total Population by Age
35	EHYPTA8084	Total 80 To 84	Total Population by Age
36	EHYPTA85P	Total 85 Or Older	Total Population by Age
37	EHYPTAAVG	Average Age Of Total Population	Total Population by Age
38	EHYPTAMED	Median Age Of Total Population	Total Population by Age
39	EHYPMAPOP		Male Population by Age
40	EHYPMA_0_4	Males 0 To 4	Male Population by Age
41	EHYPMA_5_9		Male Population by Age
42	EHYPMA1014		Male Population by Age
43 44	EHYPMA1519 EHYPMA2024	Males 15 To 19 Males 20 To 24	Male Population by Age Male Population by Age
45	EHYPMA2529		Male Population by Age  Male Population by Age
46	EHYPMA3034	Males 30 To 34	Male Population by Age
47	EHYPMA3539		Male Population by Age
48	EHYPMA4044		Male Population by Age
49	EHYPMA4549	Males 45 To 49	Male Population by Age
50	EHYPMA5054		Male Population by Age
51	EHYPMA5559	Males 55 To 59	Male Population by Age
52	EHYPMA6064	Males 60 To 64	Male Population by Age
53	EHYPMA6569	Males 65 To 69	Male Population by Age
54	EHYPMA7074	Males 70 To 74	Male Population by Age
55	EHYPMA7579		Male Population by Age
56	EHYPMA8084	Males 80 To 84	Male Population by Age
57	EHYPMA85P		Male Population by Age
58	EHYPMAAVG	Average Age Of Male Population	Male Population by Age
59	EHYPMAMED	Median Age Of Male Population	Male Population by Age
60	EHYPFAPOP	Females	Female Population by Age
61	EHYPFA_0_4	Females 0 To 4	Female Population by Age
62	EHYPFA_5_9	Females 5 To 9	Female Population by Age
63	EHYPFA1014	Females 10 To 14	Female Population by Age
64 65	EHYPFA1519 EHYPFA2024	Females 15 To 19	Female Population by Age
66	EHYPFA2024 EHYPFA2529	Females 20 To 24  Females 25 To 29	Female Population by Age Female Population by Age
67	EHYPFA2529 EHYPFA3034	Females 25 To 29  Females 30 To 34	Female Population by Age Female Population by Age
68	EHYPFA3539	Females 35 To 39	Female Population by Age
69	EHYPFA4044	Females 40 To 44	Female Population by Age
70	EHYPFA4549	Females 45 To 49	Female Population by Age
71	EHYPFA5054	Females 50 To 54	Female Population by Age
72	EHYPFA5559	Females 55 To 59	Female Population by Age
73	EHYPFA6064	Females 60 To 64	Female Population by Age
74	EHYPFA6569	Females 65 To 69	Female Population by Age
75	EHYPFA7074	Females 05 10 05	Female Population by Age
76	EHYPFA7579	Females 75 To 79	Female Population by Age
77	EHYPFA8084	Females 80 To 84	Female Population by Age
78	EHYPFA85P	Females 85 Or Older	Female Population by Age
79	EHYPFAAVG	Average Age Of Female Population	Female Population by Age
80	EHYPFAMED	Median Age Of Female Population	Female Population by Age




	Variable	Description	Category
81	EHYHTAHPOP	Household Population	Total Household Population by Age
82 83	EHYHTA_0_4 EHYHTA 5 9	Household Population 0 To 4 Household Population 5 To 9	Total Household Population by Age Total Household Population by Age
84	EHYHTA1014	Household Population 10 To 14	Total Household Population by Age  Total Household Population by Age
85	EHYHTA1519	Household Population 15 To 19	Total Household Population by Age
86	EHYHTA2024	Household Population 20 To 24	Total Household Population by Age
87	EHYHTA2529	Household Population 25 To 29	Total Household Population by Age
88	EHYHTA3034	Household Population 30 To 34	Total Household Population by Age
89	EHYHTA3539	Household Population 35 To 39	Total Household Population by Age
90	EHYHTA4044	Household Population 40 To 44	Total Household Population by Age
91	EHYHTA4549	Household Population 45 To 49	Total Household Population by Age
92	EHYHTA5054	Household Population 50 To 54	Total Household Population by Age
93	EHYHTA5559	Household Population 55 To 59	Total Household Population by Age
94 95	EHYHTA6064	Household Population 60 To 64	Total Household Population by Age
	EHYHTA6569 EHYHTA7074	Household Population 65 To 69 Household Population 70 To 74	Total Household Population by Age Total Household Population by Age
97	EHYHTA7579	Household Population 75 To 79	Total Household Population by Age
98	EHYHTA8084	Household Population 80 To 84	Total Household Population by Age
99	EHYHTA85P	Household Population 85 Or Older	Total Household Population by Age
100	EHYHTAAVG	Average Age Of Total Household Population	Total Household Population by Age
101	EHYHTAMED	Median Age Of Total Household Population	Total Household Population by Age
102	EHYHMAHPOP	Household Population Male	Male Household Population by Age
103	EHYHMA_0_4	Household Population Male 0 To 4	Male Household Population by Age
104	EHYHMA_5_9	Household Population Male 5 To 9	Male Household Population by Age
105	EHYHMA1014	Household Population Male 10 To 14	Male Household Population by Age
106	EHYHMA1519	Household Population Male 15 To 19	Male Household Population by Age
107	EHYHMA2024	Household Population Male 20 To 24	Male Household Population by Age
108 109	EHYHMA2529 EHYHMA3034	Household Population Male 25 To 29 Household Population Male 30 To 34	Male Household Population by Age
110	EHYHMA3539	Household Population Male 35 To 39	Male Household Population by Age Male Household Population by Age
111	EHYHMA4044	Household Population Male 40 To 44	Male Household Population by Age
112	EHYHMA4549	Household Population Male 45 To 49	Male Household Population by Age
113	EHYHMA5054	Household Population Male 50 To 54	Male Household Population by Age
114	EHYHMA5559	Household Population Male 55 To 59	Male Household Population by Age
115	EHYHMA6064	Household Population Male 60 To 64	Male Household Population by Age
116	EHYHMA6569	Household Population Male 65 To 69	Male Household Population by Age
117	EHYHMA7074	Household Population Male 70 To 74	Male Household Population by Age
118	EHYHMA7579	Household Population Male 75 To 79	Male Household Population by Age
119	EHYHMA8084	Household Population Male 80 To 84	Male Household Population by Age
	EHYHMA85P	Household Population Male 85 Or Older	Male Household Population by Age
121 122	EHYHMAAVG	Average Age Of Household Population Male	Male Household Population by Age
123	EHYHMAMED EHYHFAHPOP	Median Age Of Household Population Male Household Population Female	Male Household Population by Age Female Household Population by Age
124	EHYHFA 0 4	Household Population Female 0 To 4	Female Household Population by Age
125	EHYHFA 5 9	Household Population Female 5 To 9	Female Household Population by Age
126	EHYHFA1014	Household Population Female 10 To 14	Female Household Population by Age
127	EHYHFA1519	Household Population Female 15 To 19	Female Household Population by Age
128	EHYHFA2024	Household Population Female 20 To 24	Female Household Population by Age
129	EHYHFA2529	Household Population Female 25 To 29	Female Household Population by Age
	EHYHFA3034	Household Population Female 30 To 34	Female Household Population by Age
131	EHYHFA3539	Household Population Female 35 To 39	Female Household Population by Age
132	EHYHFA4044	Household Population Female 40 To 44 Household Population Female 45 To 49	Female Household Population by Age
	EHYHFA4549	Household Population Female 45 To 54	Female Household Population by Age
	EHYHFA5054 EHYHFA5559	Household Population Female 55 To 59	Female Household Population by Age Female Household Population by Age
	EHYHFA6064	Household Population Female 60 To 64	Female Household Population by Age
137	EHYHFA6569	Household Population Female 65 To 69	Female Household Population by Age
138	EHYHFA7074	Household Population Female 70 To 74	Female Household Population by Age
	EHYHFA7579	Household Population Female 75 To 79	Female Household Population by Age
140	EHYHFA8084	Household Population Female 80 To 84	Female Household Population by Age
141	EHYHFA85P	Household Population Female 85 Or Older	Female Household Population by Age
	EHYHFAAVG	Average Age Of Household Population Female	Female Household Population by Age
143	EHYHFAMED	Median Age Of Household Population Female	Female Household Population by Age
144	EHYMTNHHD	Total Households For Maintainer Ages	Households by Maintainer Age
145 146	EHYMTN1524	Maintainers 15 To 24	Households by Maintainer Age
146	EHYMTN2534 EHYMTN3544	Maintainers 25 To 34  Maintainers 35 To 44	Households by Maintainer Age Households by Maintainer Age
148	EHYMTN4554	Maintainers 45 To 54	Households by Maintainer Age
149	EHYMTN5564	Maintainers 55 To 64	Households by Maintainer Age
150	EHYMTN6574	Maintainers 65 To 74	Households by Maintainer Age
151	EHYMTN75P	Maintainers 75 Or Older	Households by Maintainer Age
152	EHYMTNAVG	Average Maintainer Age	Households by Maintainer Age
153	EHYMTNMED	Median Maintainer Age	Households by Maintainer Age
154	EHYHSZHHD	Total Households For Household Size	Households by Size of Household
155	EHYHSZ1PER	1 Person	Households by Size of Household
	EHYHSZ2PER	2 Persons	Households by Size of Household
157	EHYHSZ3PER	3 Persons	Households by Size of Household
158	EHYHSZ4PER	4 Persons	Households by Size of Household
	EHYHSZ5PER	5 Or More Persons  Number Of Persons In Private Households	Households by Size of Household Households by Size of Household
160	EHYHSZTPER	Number of Fersons in Frivate households	mousenolus by size of mousehold



Control  Including  Includi				
Section   Sect	Order		Description	Category
Security   Data Party Proceedings   Description   Proceedings   Description   Proceedings   Description   Proceedings   Description   Descri				
Description				
Book   PROFESSOR   No. Serilly broaded by the Second by Second b				
Recommendation   Reco				
Second Color   Proceed on Second Color Sec				
Section   Proceedings   Proceedings   Procedings   Proc				
100   PRIVITATION   PRIVIDATION   Provided the Superior of Surgician Street on Own by Married Status				
Temporated   Married County With A Common Law Partnern   Security Street   County   Married County   Marri				
Internation   Married (Intel No. Spen part 200)	170	EHYMARHP15	Household Population 15 Years Or Over	Household Population 15 Years or Over by Marital Status
Montable   Uning Common Law   Montable   M	171	EHYMARMCL	Married Or Living With A Common-Law Partner	Household Population 15 Years or Over by Marital Status
Michael Modern   Marine Congress With A Common Jean Partner   Modern   Modern   Marine States on Other by Marinel States				
Introduction				
MonAMSSE  Speared   MonA	-		· ·	
MANAGON   Diversed   Neuerbold Population 15 Years or Own by Martial States				
Michael				
PROPERTY   Comparison by Parties by Partie				
Security   Committee   Commi				
BIT   DIVERSING   Without Children At Home   Comus Families by Family Structure				
MORESCEC   1 Children   Census Families by Family Structure	181			
INTERCECT   2 Children   Census Families by Family Structure	182	EHYCFSCWC	With Children At Home	Census Families by Family Structure
International Communication				
186 PRICESSANC WINCHIGHTON CORNA Families by Family Structure Corna Families by Family Structu				
BAYCESAINC   Without Children At Home   Census Families by Family Structure				
188 ONCESMIC 1 Child Cess Families by Family Structure 189 ONCESMIC 2 Children 180 ONCESMIC 3 Children				
Description				
Description   Common Semilist by Family Structure				
BUPCESMADE   3 Or More Children   Census Familites by Family Structure				
INCESSION				
BHCKSCLICK				
Info: EHRCSCLIC   Children   Census Families by Family Structure	193		Without Children At Home	Census Families by Family Structure
Internation	194	EHYCFSCLWC	With Children At Home	Census Families by Family Structure
BPKCSCI3C   3 Or More Children   Census Families by Family Structure	195	EHYCFSCL1C	1 Child	Census Families by Family Structure
BHYCSEP1C				
BHYCSEPIC   1 Child   Census Families by Family Structure				
BHYCESP2C   2 Children   Census Families by Family Structure				
BENYCESEP Female Parent Families  Census Families by Family Structure  205 ENYCESPP2C 2 Children  Census Families by Family Structure  205 ENYCESPP2C 3 O'r More Children  Census Families by Family Structure  206 ENYCESPP2C 2 Children  Census Families by Family Structure  207 ENYCESMP  Maile Parent Families  Census Families by Family Structure  Census Families by Family Structure  208 ENYCESMP2C 1 Children  Census Families by Family Structure  209 ENYCESMP2C 2 Children  Census Families by Family Structure  200 ENYCESMP2C 3 O'r More Children  Census Families by Family Structure  201 ENYCESMP2C 3 O'r More Children  Census Families by Family Structure  202 ENYCESMP2C 3 O'r More Children  Census Families by Family Structure  203 ENYCESMP2C 3 O'r More Children  Census Families by Family Structure  204 ENYCESMP2C 3 O'r More Children  Census Families by Family Structure  205 ENYCESMP2C 3 O'r More Children  Census Family Households by Family Structure  206 ENYCESMP2C 3 O'r More Children  Census Family Households by Family Structure  207 ENYCESMP2C 3 O'r More Children  Census Family Households by Family Structure  208 ENYCESMP2C 4 O'r More At Home  Census Family Households by Family Structure  209 ENYCESMP2C 4 Children  Census Family Households by Family Structure  200 ENYCESMP2C 5 O'r More Children  Census Family Households by Family Structure  201 ENYTHESOM 6 O'r More Children  Census Family Households by Family Structure  202 ENYTHESOM 6 O'r More Children  Census Family Households by Family Structure  203 ENYTHESOM 6 O'r More Children  Census Family Households by Family Structure  204 ENYTHESOM 6 O'r More Children  Census Family Households by Family Structure  205 ENYTHESOM 6 O'r More Children  Census Family Households by Family Structure  206 ENYTHESOM 6 O'r More Children  Census Family Households by Family Structure  207 ENYTHESOM 6 O'r More Children  Census Family House				
BENCESPP				
BENYCESPEZ 2 Children Census Families by Family Structure 205 ENYCESPEZ 3 Or More Children Census Families by Family Structure 206 ENYCESPEZ 3 Or More Children Census Families by Family Structure 207 ENYCESMP Male Parent Families 208 ENYCESMP C 1 Child Census Families by Family Structure 208 ENYCESMP C 2 Children Census Families by Family Structure 209 ENYCESMPZ 2 Children Census Families by Family Structure 209 ENYCESMPZ 2 Children Census Families by Family Structure 200 ENYCESMPZ 3 Or More Children Census Families by Family Structure 201 ENYCESMPZ 3 Or More Children Census Families by Family Structure 210 ENYCESMPZ 3 Or More Children Census Families by Family Structure 211 ENYTHSCP Total Census Families by Family Structure 212 ENYTHSCP Total Census Families Physical Structure Census Families by Family Structure 213 ENYTHSCN Without Children At Home Census Family Households by Family Structure 214 ENYTHSCN With Children At Home Census Family Households by Family Structure 215 ENYTHSCS 3 Or More Children Census Family Households by Family Structure 216 ENYTHSCS 3 Or More Children Census Family Households by Family Structure 217 ENYTHSCS 3 Or More Children Census Family Households by Family Structure 218 ENYTHSCS 3 Or More Children Census Family Households by Family Structure 219 ENYTHSCS 4 Or More Children Census Family Households by Family Structure 210 ENYTHSCS 3 Or More Children Census Family Households by Family Structure 211 ENYTHSCS 4 Or More Children Census Family Households by Family Structure 212 ENYTHSCS 5 Or More Children Census Family Households by Family Structure 213 ENYTHSCS 5 Or More Children Census Family Households by Family Structure 214 ENYTHSCS 5 Or More Children Census Family Households by Family Structure 215 ENYTHSCS 5 Or More Children Census Family Households by Family Structure 216 ENYTHSCS 5 Or More Children Census Family Households by Family Structure 217 ENYTHSCS 5 Or More Children Census Family Households by Family Structure 218 ENYTHSCS 5 Or More Children Census Family Households				
EHYCFSFP2C   2 Children   Census Families by Family Structure				
Description				
EHYCFSMP1C   1 Child   Census Families by Family Structure	205	EHYCFSFP3C	3 Or More Children	
EHYCFSMP3C   2 Children   Census Families by Family Structure	206	EHYCFSMP	Male Parent Families	Census Families by Family Structure
EHYCFSMP2			1 Child	Census Families by Family Structure
EHYCESNEP   Number of Family Persons   Census Family Households   Census Family Households by Family Structure				
EHYHFSCF Total Census Family Households Census Family Households by Family Structure EHYHFSC Total Couple Family Households Sy Family Structure EHYHFSCNC Without Children At Home Census Family Households by Family Structure EHYHFSCNC With Children At Home Census Family Households by Family Structure LENTHSCNC With Children At Home Census Family Households by Family Structure Census Family Households by Family Structure LENTHSCNC With Children At Home Census Family Households by Family Structure LENTHFSC1C 1 Child Census Family Households by Family Structure LENTHFSC2C 2 Children Census Family Households by Family Structure LENTHFSC3C 3 or More Children Census Family Households by Family Structure LENTHFSM Married Couple Family Households by Family Structure LENTHFSM Married Couple Family Households by Family Structure LENTHFSMNC Without Children At Home Census Family Households by Family Structure LENTHFSMNC With Children At Home Census Family Households by Family Structure LENTHFSMNC LONG Census Family Households by Family Structure LENTHFSMNC COMMON COUNTY COUNTY COUNTY CENSUS FAMILY HOUSEHOLDS by Family Structure LENTHFSMNC 2 Children Census Family Households by Family Structure LENTHFSMNC 2 Children Census Family Households by Family Structure LENTHFSMNC 2 Children Census Family Households by Family Structure LENTHFSMNC 3 Or More Children Census Family Households by Family Structure LENTHFSMNC Without Children At Home Census Family Households by Family Structure LENTHFSCLIC Without Children At Home Census Family Households by Family Structure LENTHFSCLIC Without Children At Home Census Family Households by Family Structure LENTHFSCLIC 1 Child Census Family Households by Family Structure LENTHFSCLIC 1 Child Census Family Households by Family Structure LENTHFSCLIC 1 Child Census Family Households by Family Structure LENTHFSCLIC 2 Children Census Family Households by Family Structure LENTHFSCLIC 1 Child Census Family Households by Family Structure LENTHFSCLIC 1 Child Census Family Households by Family Structur				
EHYHFSCN				
EHYHFSCNC   Without Children At Home   Census Family Households by Family Structure	-			
EHYHFSCIC				
EHYHFSCIC   1 Child   Census Family Households by Family Structure	-			
EHYHFSCLC   2 Children   Census Family Households by Family Structure				
EHYHFSM Married Couple Family Households Without Children At Home Census Family Households by Family Structure EHYHFSMNC Without Children At Home Census Family Households by Family Structure EHYHFSMVC With Children At Home Census Family Households by Family Structure Census Family Household				
EHYHFSMNC   Without Children At Home   Census Family Households by Family Structure			3 Or More Children	Census Family Households by Family Structure
EHYHFSMWC With Children At Home Census Family Households by Family Structure  221 EHYHFSMIC 1 Child Census Family Households by Family Structure  222 EHYHFSM2C 2 Children Census Family Households by Family Structure  223 EHYHFSM3C 3 Or More Children Census Family Households by Family Structure  224 EHYHFSCL Common-Law Couple Family Households  225 EHYHFSCLW Without Children At Home Census Family Households by Family Structure  226 EHYHFSCLWC With Children At Home Census Family Households by Family Structure  227 EHYHFSCLUC Unit Child Census Family Households by Family Structure  228 EHYHFSCLUC 1 Child Census Family Households by Family Structure  229 EHYHFSCLUC 2 Children Census Family Households by Family Structure  229 EHYHFSCLOC 3 Or More Children Census Family Households by Family Structure  220 EHYHFSLDC 1 Child Census Family Households by Family Structure  221 EHYHFSLDC 2 Census Family Households by Family Structure  222 EHYHFSLDC 3 Or More Children Census Family Households by Family Structure  223 EHYHFSLPD 1 Child Census Family Households by Family Structure  230 EHYHFSLPD 1 Child Census Family Households by Family Structure  231 EHYHFSLPD 2 Children Census Family Households by Family Structure  232 EHYHFSLPD 3 Or More Children Census Family Households by Family Structure  233 EHYHFSLPD 3 Or More Children Census Family Households by Family Structure  234 EHYHFSPP Female Parent Family Households  235 EHYHFSPP Female Parent Family Households  236 EHYHFSPP Female Parent Family Households  237 EHYHFSPP C 1 Children Census Family Households by Family Structure  238 EHYHFSPP C 2 Children Census Family Households by Family Structure  239 EHYHFSPP C 2 Children Census Family Households by Family Structure  230 EHYHFSPP C 2 Children Census Family Households by Family Structure  231 EHYHFSPP C 2 Children Census Family Households by Family Structure  232 EHYHFSPP C 2 Children Census Family Households by Family Structure  233 EHYHFSPP MAle Parent Family Households  234 EHYHFSPP C 2 Children Census Family Households	-			
EHYHFSM1C 1 Child Census Family Households by Family Structure 222 EHYHFSM2C 2 Children Census Family Households by Family Structure 223 EHYHFSM3C 3 Or More Children Census Family Households by Family Structure 224 EHYHFSCL Common-Law Couple Family Households 225 EHYHFSCLNC Without Children At Home Census Family Households by Family Structure 226 EHYHFSCLWC With Children At Home Census Family Households by Family Structure 227 EHYHFSCLIC 1 Child Census Family Households by Family Structure 228 EHYHFSCLIC 2 Children Census Family Households by Family Structure 229 EHYHFSCLIC 3 Or More Children Census Family Households by Family Structure 230 EHYHFSCLIC 1 Child Census Family Households by Family Structure 231 EHYHFSLP Total Lone-Parent Family Households 232 EHYHFSLP C 2 Children Census Family Households by Family Structure 233 EHYHFSLP3C 2 Children Census Family Households by Family Structure 234 EHYHFSLP3C 3 Or More Children Census Family Households by Family Structure 235 EHYHFSLP3C 3 Or More Children Census Family Households by Family Structure 236 EHYHFSLP3C 3 Or More Children Census Family Households by Family Structure 237 EHYHFSLP3C 3 Or More Children Census Family Households by Family Structure 238 EHYHFSLP3C 3 Or More Children Census Family Households by Family Structure 239 EHYHFSP3C 3 Or More Children Census Family Households by Family Structure 230 EHYHFSP3C 3 Or More Children Census Family Households by Family Structure 231 EHYHFSP3C 3 Or More Children Census Family Households by Family Structure 232 EHYHFSP3C 3 Or More Children Census Family Households by Family Structure 233 EHYHFSP3C 3 Or More Children Census Family Households by Family Structure 234 EHYHFSP3C 3 Or More Children Census Family Households by Family Structure 235 EHYHFSP3C 3 Or More Children Census Family Households by Family Structure 236 EHYHFSP3C 3 Or More Children Census Family Households by Family Structure 237 EHYHFSP3C 3 Or More Children Census Family Households by Family Structure 238 EHYHFSP3C 3 Or More Children Census Famil				
EHYHFSM2C 2 Children Census Family Households by Family Structure 224 EHYHFSM3C 3 Or More Children Census Family Households by Family Structure 225 EHYHFSCL Common-Law Couple Family Households 226 EHYHFSCLNC Without Children At Home Census Family Households by Family Structure 227 EHYHFSCLWC With Children At Home Census Family Households by Family Structure 228 EHYHFSCLIC 1 Child Census Family Households by Family Structure 229 EHYHFSCLIC 2 Children Census Family Households by Family Structure 229 EHYHFSCLIC 3 Or More Children Census Family Households by Family Structure 230 EHYHFSLIC Census Family Households by Family Structure 231 EHYHFSLIC 1 Child Census Family Households by Family Structure 232 EHYHFSLIC 2 Children Census Family Households by Family Structure 233 EHYHFSLIC 1 Child Census Family Households by Family Structure 234 EHYHFSLIC 2 Children Census Family Households by Family Structure 235 EHYHFSLIC 3 Or More Children Census Family Households by Family Structure 236 EHYHFSLIC 3 Or More Children Census Family Households by Family Structure 237 EHYHFSLIC 3 Or More Children Census Family Households by Family Structure 238 EHYHFSFIC 1 Child Census Family Households by Family Structure 239 EHYHFSFIC 3 Or More Children Census Family Households by Family Structure 230 EHYHFSFIC 3 Or More Children Census Family Households by Family Structure 231 EHYHFSFIC 3 Or More Children Census Family Households by Family Structure 232 EHYHFSFIC 3 Or More Children Census Family Households by Family Structure 233 EHYHFSFIC 3 Or More Children Census Family Households by Family Structure 234 EHYHFSFIC 3 Or More Children Census Family Households by Family Structure 235 EHYHFSFIC 3 Or More Children Census Family Households by Family Structure 236 EHYHFSFIC 3 Or More Children Census Family Households by Family Structure 237 EHYHFSFIC 3 Or More Children Census Family Households by Family Structure 238 EHYHFSMP Male Parent Family Households 240 Census Family Households by Family Structure 251 Census Family Households by Family S	-			
EHYHFSM3C 3 Or More Children Census Family Households by Family Structure  224 EHYHFSCL Common-Law Couple Family Households  225 EHYHFSCLNC Without Children At Home  226 EHYHFSCLWC With Children At Home  227 EHYHFSCLLOC Until Census Family Households by Family Structure  228 EHYHFSCLLOC 1 1 Child Census Family Households by Family Structure  229 EHYHFSCLLOC 2 Children  220 EHYHFSCLSC 3 Or More Children  230 EHYHFSLP Total Lone-Parent Family Households  231 EHYHFSLP Total Lone-Parent Family Households  232 EHYHFSLPOC 1 Child Census Family Households by Family Structure  233 EHYHFSLPOC 2 Children  244 EHYHFSLPOC 3 Or More Children  255 EHYHFSLPOC 3 Or More Children  266 EHYHFSLPOC 4 Census Family Households by Family Structure  276 EHYHFSLPOC 5 Census Family Households by Family Structure  277 EHYHFSLPOC 6 Census Family Households by Family Structure  288 EHYHFSLPOC 7 Census Family Households by Family Structure  289 EHYHFSLPOC 8 Census Family Households by Family Structure  290 EHYHFSLPOC 9 Census Family Households by Family Structure  291 EHYHFSLPOC 9 Census Family Households by Family Structure  292 EHYHFSLPOC 9 Census Family Households by Family Structure  293 EHYHFSLPOC 9 Census Family Households by Family Structure  294 EHYHFSPPOC 9 Census Family Households by Family Structure  295 EHYHFSPPOC 9 Census Family Households by Family Structure  296 EHYHFSPPOC 9 Census Family Households by Family Structure  297 EHYHFSPPOC 9 Census Family Households by Family Structure  298 EHYHFSPPOC 9 Census Family Households by Family Structure  299 EHYHFSPPOC 9 Census Family Households by Family Structure  290 EHYHFSPPOC 9 Census Family Households by Family Structure  290 EHYHFSPPOC 9 Census Family Households by Family Structure  291 EHYHFSPPOC 9 Census Family Households by Family Structure  291 EHYHFSPPOC 9 Census Family Households by Family Structure  292 EHYHFSPPOC 9 Census Family Households by Family Structure				
EHYHFSCL Common-Law Couple Family Households Census Family Households by Family Structure  Without Children At Home Census Family Households by Family Structure  EHYHFSCLUC With Children At Home Census Family Households by Family Structure  EHYHFSCLIC 1 Child Census Family Households by Family Structure  EHYHFSCLIC 2 Children Census Family Households by Family Structure  EHYHFSCLIC 3 Or More Children Census Family Households by Family Structure  EHYHFSCLIC 3 Or More Children Census Family Households by Family Structure  EHYHFSLIP Total Lone-Parent Family Households  EHYHFSLIP Total Lone-Parent Family Households  EHYHFSLIP Census Family Households by Family Structure  EHYHFSFIP Census Family Households by Family Structure	-			
EHYHFSCLIC   Without Children At Home   Census Family Households by Family Structure				
EHYHFSCLUC   With Children At Home   Census Family Households by Family Structure	-			
EHYHFSCLIC				
EHYHFSCL2C 2 Children Census Family Households by Family Structure 229 EHYHFSCL3C 3 Or More Children Census Family Households by Family Structure 230 EHYHFSLP Total Lone-Parent Family Households Census Family Households by Family Structure 231 EHYHFSLP 1 Child Census Family Households by Family Structure 232 EHYHFSLP2C 2 Children Census Family Households by Family Structure 233 EHYHFSLP3C 3 Or More Children Census Family Households by Family Structure 234 EHYHFSP3C 3 Or More Children Census Family Households by Family Structure 235 EHYHFSFP Female Parent Family Households 236 EHYHFSFP1C 1 Child Census Family Households by Family Structure 237 EHYHFSFP2C 2 Children 238 EHYHFSFP3C 3 Or More Children 240 Census Family Households by Family Structure 251 Census Family Households by Family Structure 252 Census Family Households by Family Structure 253 EHYHFSFP3C 3 Or More Children Census Family Households by Family Structure 253 EHYHFSFP3C 3 Or More Children Census Family Households by Family Structure 254 EHYHFSFP3C 3 Or More Children Census Family Households by Family Structure 255 EHYHFSFP3C 1 Census Family Households by Family Structure 266 EHYHFSFP3C 1 Census Family Households by Family Structure 277 EHYHFSFP3C 1 Census Family Households by Family Structure 288 EHYHFSMP Male Parent Family Households 289 EHYHFSMP1C 1 Child Census Family Households by Family Structure				
230 EHYHFSLP Total Lone-Parent Family Households Census Family Households by Family Structure 231 EHYHFSLP1C 1 Child Census Family Households by Family Structure 232 EHYHFSLP2C 2 Children Census Family Households by Family Structure 233 EHYHFSLP3C 3 Or More Children Census Family Households by Family Structure 234 EHYHFSPP Female Parent Family Households Census Family Households by Family Structure 235 EHYHFSPP1C 1 Child Census Family Households by Family Structure 236 EHYHFSPP2C 2 Children Census Family Households by Family Structure 237 EHYHFSPP3C 3 Or More Children Census Family Households by Family Structure 238 EHYHFSPP3C 3 Or More Children Census Family Households by Family Structure 238 EHYHFSMP Male Parent Family Households 248 EHYHFSMP Male Parent Family Households 259 EHYHFSMP1C 1 Child Census Family Households by Family Structure 260 Census Family Households by Family Structure 270 Census Family Households by Family Structure 281 Census Family Households by Family Structure 282 Census Family Households by Family Structure	228		2 Children	
231 EHYHFSLP1C 1 Child Census Family Households by Family Structure 232 EHYHFSLP2C 2 Children Census Family Households by Family Structure 233 EHYHFSLP3C 3 Or More Children Census Family Households by Family Structure 234 EHYHFSFP Female Parent Family Households 235 EHYHFSFP 1 Child Census Family Households by Family Structure 236 EHYHFSFP1C 1 Child Census Family Households by Family Structure 237 EHYHFSFP2C 2 Children 238 EHYHFSFP3C 3 Or More Children 239 EHYHFSFP3C 3 Or More Children 230 Census Family Households by Family Structure 231 Census Family Households by Family Structure 232 Census Family Households by Family Structure 233 EHYHFSMP Male Parent Family Households 234 Census Family Households by Family Structure 235 Census Family Households by Family Structure 236 Census Family Households by Family Structure 237 Census Family Households by Family Structure 238 EHYHFSMP Census Family Households by Family Structure 239 EHYHFSMP1C 1 Child Census Family Households by Family Structure	229			
232 EHYHFSLP2C 2 Children Census Family Households by Family Structure 233 EHYHFSLP3C 3 Or More Children Census Family Households by Family Structure 234 EHYHFSFP Female Parent Family Households Census Family Households by Family Structure 235 EHYHFSFPLC 1 Child Census Family Households by Family Structure 236 EHYHFSFP2C 2 Children Census Family Households by Family Structure 237 EHYHFSFP3C 3 Or More Children Census Family Households by Family Structure 238 EHYHFSMP Male Parent Family Households 239 EHYHFSMP1C 1 Child Census Family Households by Family Structure 239 EHYHFSMP1C 1 Child Census Family Households by Family Structure				
EHYHFSEP Scale				
EHYHFSFP Female Parent Family Households Census Family Households by Family Structure  235 EHYHFSFP1C 1 Child Census Family Households by Family Structure  236 EHYHFSFP2C 2 Children Census Family Households by Family Structure  237 EHYHFSFP3C 3 Or More Children Census Family Households by Family Structure  238 EHYHFSMP Male Parent Family Households  249 EHYHFSMP1C 1 Child Census Family Households by Family Structure  259 EHYHFSMP1C 1 Child Census Family Households by Family Structure				
235     EHYHFSFP1C     1 Child     Census Family Households by Family Structure       236     EHYHFSFP2C     2 Children     Census Family Households by Family Structure       237     EHYHFSFP3C     3 Or More Children     Census Family Households by Family Structure       238     EHYHFSMP     Male Parent Family Households     Census Family Households by Family Structure       239     EHYHFSMP1C     1 Child     Census Family Households by Family Structure				
236     EHYHFSFP2C     2 Children     Census Family Households by Family Structure       237     EHYHFSFP3C     3 Or More Children     Census Family Households by Family Structure       238     EHYHFSMP     Male Parent Family Households     Census Family Households by Family Structure       239     EHYHFSMP1C     1 Child     Census Family Households by Family Structure				
237     EHYHFSFP3C     3 Or More Children     Census Family Households by Family Structure       238     EHYHFSMP     Male Parent Family Households     Census Family Households by Family Structure       239     EHYHFSMP1C     1 Child     Census Family Households by Family Structure				
238     EHYHFSMP     Male Parent Family Households     Census Family Households by Family Structure       239     EHYHFSMP1C     1 Child     Census Family Households by Family Structure				
239 EHYHFSMP1C 1 Child Census Family Households by Family Structure				
240 EHYHESMP2C 2 Children Consus Family Households by Family Structure				
census ranning nouseholds by ranning structure	240	EHYHFSMP2C	2 Children	Census Family Households by Family Structure



	Variable	Description	Category
241	EHYHFSMP3C	3 Or More Children	Census Family Households by Family Structure
242	EHYHFSWC	Percentage of Family Households with Children Living at Home	Census Family Households by Family Structure
243	EHYCHAKIDS	Total Number Of Children At Home	Total Children At Home by Age
244 245	EHYCHA_0_4 EHYCHA 5 9	0 To 4 5 To 9	Total Children At Home by Age Total Children At Home by Age
246	EHYCHA1014	10 To 14	Total Children At Home by Age
247	EHYCHA1519	15 To 19	Total Children At Home by Age
248	EHYCHA2024	20 To 24	Total Children At Home by Age
	EHYCHA25P	25 Or More	Total Children At Home by Age
250	EHYCHACFCH	Average Children Per Census Family	Total Children At Home by Age
251	EHYCHAFHCH	Average Children Per Census Family Household	Total Children At Home by Age
252	ЕНҮСНАННСН	Average Children Per Household	Total Children At Home by Age
253	EHYTENHHD	Total Households For Tenure	Occupied Private Dwellings by Tenure
	EHYTENOWN	Owned	Occupied Private Dwellings by Tenure
255	EHYTENRENT	Rented	Occupied Private Dwellings by Tenure
	EHYTENBAND	Band Housing	Occupied Private Dwellings by Tenure
257	EHYSTYHHD	Total Households For Structure Type	Occupied Private Dwellings by Structure Type
258 259	EHYSTYHOUS	Houses	Occupied Private Dwellings by Structure Type
	EHYSTYSING EHYSTYSEMI	Single-Detached House Semi-Detached House	Occupied Private Dwellings by Structure Type Occupied Private Dwellings by Structure Type
261	EHYSTYROW	Row House	Occupied Private Dwellings by Structure Type
	EHYSTYAPT	Apartment, Building Low And High Rise	Occupied Private Dwellings by Structure Type
263	EHYSTYAP5P	Apartment, Building That Has Five Or More Story	Occupied Private Dwellings by Structure Type
264	EHYSTYAPU5	Apartment, Building That Has Fewer Than Five Story	Occupied Private Dwellings by Structure Type
	EHYSTYDUPL	Detached Duplex	Occupied Private Dwellings by Structure Type
	EHYSTYOTHR	Other Dwelling Types	Occupied Private Dwellings by Structure Type
267	EHYSTYOATT	Other Single-Attached House	Occupied Private Dwellings by Structure Type
268	EHYSTYMOVE	Movable Dwelling	Occupied Private Dwellings by Structure Type
	EHYHRIHHD	Total Households	Households by Income (Constant Year)
270	EHYHRI_020	Household Income \$0 To \$19,999 (Constant Year 2020 \$)	Households by Income (Constant Year)
271	EHYHRI2040	Household Income \$20,000 To \$39,999 (Constant Year 2020 \$)	Households by Income (Constant Year)
272	EHYHRI4060	Household Income \$40,000 To \$59,999 (Constant Year 2020 \$)	Households by Income (Constant Year)
273	EHYHRI6080	Household Income \$60,000 To \$79,999 (Constant Year 2020 \$)	Households by Income (Constant Year)
274	EHYHRIX100	Household Income \$80,000 To \$99,999 (Constant Year 2020 \$)	Households by Income (Constant Year)
	EHYHRI100P	Household Income \$100,000 Or Over (Constant Year 2020 \$)	Households by Income (Constant Year)
276 277	EHYHRIX125	Household Income \$100,000 To \$124,999 (Constant Year 2020 \$)	Households by Income (Constant Year)
	EHYHRIX150 EHYHRIX200	Household Income \$125,000 To \$149,999 (Constant Year 2020 \$)  Household Income \$150,000 To \$199,999 (Constant Year 2020 \$)	Households by Income (Constant Year) Households by Income (Constant Year)
279	EHYHRI200P	Household Income \$200,000 Or Over (Constant Year 2020 \$)	Households by Income (Constant Year)
	EHYHRIX300	Household Income \$200,000 To \$299,999 (Constant Year 2020 \$)	Households by Income (Constant Year)
281	EHYHRI300P	Household Income \$300,000 Or Over (Constant Year 2020 \$)	Households by Income (Constant Year)
282	EHYHRIAVG	Average Household Income (Constant Year 2020 \$)	Households by Income (Constant Year)
283	EHYHRIMED	Median Household Income (Constant Year 2020 \$)	Households by Income (Constant Year)
284	EHYHRIAGG	Aggregate Household Income (Constant Year 2020 \$)	Households by Income (Constant Year)
285	EHYHNIHHD	Total Households	Households by Income (Current Year)
	EHYHNI_020	Household Income \$0 To \$19,999 (Current Year \$)	Households by Income (Current Year)
287	EHYHNI2040	Household Income \$20,000 To \$39,999 (Current Year \$)	Households by Income (Current Year)
288	EHYHNI4060	Household Income \$40,000 To \$59,999 (Current Year \$)	Households by Income (Current Year)
289	EHYHNI6080	Household Income \$60,000 To \$79,999 (Current Year \$)	Households by Income (Current Year)
290	EHYHNIX100	Household Income \$80,000 To \$99,999 (Current Year \$)	Households by Income (Current Year)
	EHYHNI100P	Household Income \$100,000 Or Over (Current Year \$)	Households by Income (Current Year)
292	EHYHNIX125	Household Income \$100,000 To \$124,999 (Current Year \$)	Households by Income (Current Year)
	EHYHNIX150 EHYHNIX200	Household Income \$125,000 To \$149,999 (Current Year \$)  Household Income \$150,000 To \$199,999 (Current Year \$)	Households by Income (Current Year) Households by Income (Current Year)
	EHYHNI200P	Household Income \$250,000 To \$159,999 (Current Year \$)  Household Income \$200,000 Or Over (Current Year \$)	Households by Income (Current Year) Households by Income (Current Year)
	EHYHNIX300	Household Income \$200,000 to \$299,999 (Current Year \$)	Households by Income (Current Year)
297	EHYHNI300P	Household Income \$300,000 Or Over (Current Year \$)	Households by Income (Current Year)
298	EHYHNIAVG	Average Household Income (Current Year \$)	Households by Income (Current Year)
299	EHYHNIMED	Median Household Income (Current Year \$)	Households by Income (Current Year)
300	EHYHNIAGG	Aggregate Household Income (Current Year \$)	Households by Income (Current Year)
301	EHYEDUHP15	Household Population 15 Years Or Over	Household Pop. 15 Years or Over by Educational Attainment
302	EHYEDUNCDD	No Certificate, Diploma Or Degree	Household Pop. 15 Years or Over by Educational Attainment
303	EHYEDUHSCE	High School Certificate Or Equivalent	Household Pop. 15 Years or Over by Educational Attainment
	EHYEDUATCD	Apprenticeship Or Trades Certificate Or Diploma	Household Pop. 15 Years or Over by Educational Attainment
305	EHYEDUCOLL	College, CEGEP Or Other Non-University Certificate Or Diploma	Household Pop. 15 Years or Over by Educational Attainment
306	EHYEDUUDBB	University Certificate Or Diploma Below Bachelor	Household Pop. 15 Years or Over by Educational Attainment
307	EHYEDUUD	University Degree	Household Pop. 15 Years or Over by Educational Attainment
308	EHYEDUUDBD	Bachelor's Degree	Household Pop. 15 Years or Over by Educational Attainment
309	EHYEDUUDBP	Above Bachelor's	Household Pop. 15 Years or Over by Educational Attainment
310 311	EHYACTINLF EHYACTINLF	Household Population 15 Years Or Over For Labour Force In The Labour Force	Household Population 15 Years or Over by Labour Force Activity Household Population 15 Years or Over by Labour Force Activity
311	EHYACTINLF	In the Labour Force Employed	Household Population 15 Years or Over by Labour Force Activity  Household Population 15 Years or Over by Labour Force Activity
	EHYACTUEMP	Unemployed	Household Population 15 Years or Over by Labour Force Activity  Household Population 15 Years or Over by Labour Force Activity
	EHYACTNOLF	Not In The Labour Force	Household Population 15 Years or Over by Labour Force Activity
313 314		Participation Rate	i · · · · · · · · · · · · · · · · · · ·
314		ורמו ווכוף מנוטוו ולמנפ	Induseriola Population 15 feats of Over by Labour Force Activity
	EHYACTPR EHYACTER	Employment Rate	Household Population 15 Years or Over by Labour Force Activity Household Population 15 Years or Over by Labour Force Activity
314 315 316	EHYACTPR		Household Population 15 Years or Over by Labour Force Activity Household Population 15 Years or Over by Labour Force Activity Household Population 15 Years or Over by Labour Force Activity
314 315 316	EHYACTPR EHYACTER	Employment Rate	Household Population 15 Years or Over by Labour Force Activity
314 315 316 317 318	EHYACTPR EHYACTER EHYACTUR	Employment Rate Unemployment Rate	Household Population 15 Years or Over by Labour Force Activity Household Population 15 Years or Over by Labour Force Activity



Order	Variable	Description	Category
	EHYCWPSEI	Self-employed	Household Population 15 Years or Over by Class of Worker
	EHYVISHPOP	Household Population For Visible Minority	Household Population by Visible Minority Status
	EHYVISVM	Visible Minority Total	Household Population by Visible Minority Status
	EHYVISCHIN	Visible Minority Chinese	Household Population by Visible Minority Status
	EHYVISSA	Visible Minority South Asian	Household Population by Visible Minority Status
	EHYVISBLCK	Visible Minority Black	Household Population by Visible Minority Status
	EHYVISFILI	Visible Minority Filipino	Household Population by Visible Minority Status
	EHYVISLAM	Visible Minority Latin American	Household Population by Visible Minority Status
	EHYVISSEA	Visible Minority Southeast Asian	Household Population by Visible Minority Status
	EHYVISARAB	Visible Minority Arab	Household Population by Visible Minority Status
	EHYVISWA	Visible Minority West Asian	Household Population by Visible Minority Status
	EHYVISKOR	Visible Minority Korean	Household Population by Visible Minority Status
	EHYVISJAPA	Visible Minority Japanese	Household Population by Visible Minority Status
	EHYVISOVM	Visible Minority All Other Visible Minorities	Household Population by Visible Minority Status
	EHYVISMVM	Visible Minority Multiple Visible Minorities	Household Population by Visible Minority Status
	EHYVISNVM	Visible Minority Not A Visible Minority	Household Population by Visible Minority Status
	EHYMOTHPOP	Household Population For Mother Tongue	Household Population by Mother Tongue
	EHYMOTSING	Total Single Response	Household Population by Mother Tongue
	EHYMOTENGL	English	Household Population by Mother Tongue
	EHYMOTEREN	French	Household Population by Mother Tongue
	EHYMOTNOFF	Total Non-Official	Household Population by Mother Tongue
	EHYMOTITAL	Italian   Gorman	Household Population by Mother Tongue
	EHYMOTGERM EHYMOTPANJ	German	Household Population by Mother Tongue
		Panjabi	Household Population by Mother Tongue
	EHYMOTCANT	Cantonese	Household Population by Mother Tongue
	EHYMOTSPAN	Spanish	Household Population by Mother Tongue
	EHYMOTARAB	Arabic	Household Population by Mother Tongue
	EHYMOTTAGA	Tagalog	Household Population by Mother Tongue
	EHYMOTPORT	Portuguese	Household Population by Mother Tongue
	EHYMOTPOLI	Polish	Household Population by Mother Tongue
	EHYMOTMAND	Mandarin	Household Population by Mother Tongue
	EHYMOTCHIN	Chinese N.O.S	Household Population by Mother Tongue
	EHYMOTURDU	Urdu	Household Population by Mother Tongue
	EHYMOTVIET	Vietnamese	Household Population by Mother Tongue
	EHYMOTUKRA	Ukrainian	Household Population by Mother Tongue
	EHYMOTPERS	Persian	Household Population by Mother Tongue
357	EHYMOTRUSS	Russian	Household Population by Mother Tongue
358	EHYMOTDUTC	Dutch	Household Population by Mother Tongue
	EHYMOTKORE	Korean	Household Population by Mother Tongue
360	EHYMOTGREE	Greek	Household Population by Mother Tongue
361	EHYMOTTAMI	Tamil	Household Population by Mother Tongue
362	EHYMOTGUJA	Gujarati	Household Population by Mother Tongue
363	EHYMOTROMA	Romanian	Household Population by Mother Tongue
364	EHYMOTHIND	Hindi	Household Population by Mother Tongue
365	EHYMOTHUNG	Hungarian	Household Population by Mother Tongue
366	EHYMOTCROA	Croatian	Household Population by Mother Tongue
367	EHYMOTCREO	Creoles	Household Population by Mother Tongue
368	EHYMOTSERB	Serbian	Household Population by Mother Tongue
369	EHYMOTBENG	Bengali	Household Population by Mother Tongue
370	EHYMOTJAPA	Japanese	Household Population by Mother Tongue
371	EHYMOTTURK	Turkish	Household Population by Mother Tongue
372	EHYMOTCZEC	Czech	Household Population by Mother Tongue
373	EHYMOTSOMA	Somali	Household Population by Mother Tongue
	EHYMOTABOR	Indigenous Languages	Household Population by Mother Tongue
	EHYMOTOTHR	Other Languages	Household Population by Mother Tongue
376	EHYMOTMULT	Multiple Languages	Household Population by Mother Tongue
	EHYMOTENFR	English & French	Household Population by Mother Tongue
	EHYMOTENON	English & Non-Official	Household Population by Mother Tongue
	EHYMOTFNON	French & Non-Official	Household Population by Mother Tongue
	EHYMOTEFNO	English & French & Non-Official	Household Population by Mother Tongue
	EHYTIMHPOP	Total Household Population	Household Population by Total Immigrants and Place of Birth
	EHYTIMNI	Non-Immigrant Non-Immigrant	Household Population by Total Immigrants and Place of Birth
	EHYTIMNIIN	Non-Immigrant In Province Of Birth	Household Population by Total Immigrants and Place of Birth
	EHYTIMNIOS	Non-Immigrant Outside Province Of Birth	Household Population by Total Immigrants and Place of Birth
	EHYTIMIMGT	Total Immigrant	Household Population by Total Immigrants and Place of Birth
	EHYTIMAM	Americas	Household Population by Total Immigrants and Place of Birth
	EHYTIMNAM	North America	Household Population by Total Immigrants and Place of Birth
	EHYTIMUSA	United States	Household Population by Total Immigrants and Place of Birth
	EHYTIMONAM	Other North America	Household Population by Total Immigrants and Place of Birth
	EHYTIMCAM	Central America	Household Population by Total Immigrants and Place of Birth
	EHYTIMELSA	El Salvador	Household Population by Total Immigrants and Place of Birth
	EHYTIMMEXI	Mexico	Household Population by Total Immigrants and Place of Birth
	EHYTIMOCAM	Other Central America	Household Population by Total Immigrants and Place of Birth
	EHYTIMCB	Caribbean And Bermuda	Household Population by Total Immigrants and Place of Birth
395	EHYTIMCUBA	Cuba	Household Population by Total Immigrants and Place of Birth
	EHYTIMHAIT	Haiti	Household Population by Total Immigrants and Place of Birth
397	EHYTIMJAMA	Jamaica	Household Population by Total Immigrants and Place of Birth
397 398	EHYTIMJAMA EHYTIMTRIN	Trinidad And Tobago	Household Population by Total Immigrants and Place of Birth
397 398 399	EHYTIMJAMA		



Conservation Conse				
Distriction   College   Distriction   Dist				
Secretario Special Company   Secretario Spe				
Description   Course   Description   Descr	-			
September   Person				
Section   Committee   Commit				
Committees   Monte Court America   Monte C	-			
Commonstration   Comm				
Committee   Comm				
STITUTOPSINE   Community   Protection   Proceed Intergraphics and Place of Error				
Begin Martin   Reposted Forgot and to by Sout Inergiance and Place of Earth	410	EHYTIMFRAN		
131 DOTTWOWNELL 132 DOTTWOWNELL 133 DOTTWOWNELL 134 DOTTWOWNELL 135 DOTTWOWNELL 135 DOTTWOWNELL 136 DOTTWOWNELL 137 DOTTWOWNELL 138 DOTTWOWNELL 138 DOTTWOWNELL 139 DOTTWOWNELL 139 DOTTWOWNELL 139 DOTTWOWNELL 130 DOTTWOWNELL 130 DOTTWOWNELL 130 DOTTWOWNELL 130 DOTTWOWNELL 131 DOTTWOWNELL 132 DOTTWOWNELL 133 DOTTWOWNELL 133 DOTTWOWNELL 134 DOTTWOWNELL 135 DOTTWOWNELL 135 DOTTWOWNELL 136 DOTTWOWNELL 137 DOTTWOWNELL 138 DOTTWOWNELL 139 DOTTWOWNELL 139 DOTTWOWNELL 130 DOTTWOWNEL	411	EHYTIMGERM	Germany	Household Population by Total Immigrants and Place of Birth
Section   Proceedings   Procedings   Proceedings   Procedings   Proceedings   Procee	412	EHYTIMNETH	Netherlands	Household Population by Total Immigrants and Place of Birth
InstruMoNICE   Cests Republic   InstruMoNICE   In			Other Western Europe	, , ,
Mounthful Population by Those Intergraphs and Place of Britts	-			
## MYTHANDOID   Mouthord Population by Post Intergrants and Place of British ## MYTHANDOID   Polame   Mouthord Population by Total Intergrants and Place of British ## MYTHANDOID   Mouthord Population by Total Intergrants and Place of British ## MYTHANDOID   Mouthord Population by Total Intergrants and Place of British ## MYTHANDOID   Mouthord Population by Total Intergrants and Place of British ## MYTHANDOID   Mouthord Population by Total Intergrants and Place of British ## MYTHANDOID   MOUTHOR PROVIDED   Mouthord Population by Total Intergrants and Place of British ## MYTHANDOID   MOUTHOR PROVIDED   MOUTHOR PROVI	-			
## OFFITHERING Polium   Polium				
BYTTMMORMS   Remains   Security   Place of Register by Fool Immigrant and Place of Birth				
PATTHINSTER	-			
STATEMENS   Service   Control of Service   Contro				
Intrinsection   Other Eastern Europe   Roseshed Population by Total Immigrates and Place of Birth				
September   Sept				
Description   Control Population by Total Immigrants and Place of Birth	_			
Inframe				
Southmer Europe				
APTIMEMENT   Greece   Newbord Population by Total Immigrants and Place of Birth				
Intrimation   Intrimation   Intrimation   Intringuents and Face of Birth   Proceeded of Operation in Processing   Intrimation   Internation   Intringuents and Place of Birth   Intringuents   Intringu	427	EHYTIMSEU	Southern Europe	Household Population by Total Immigrants and Place of Birth
APTIMIDEDET   Portugal   Incompleted Population by Total Immigrants and Face of Birth			Greece	
Intrimedicis   Bosina Herragonica   Bosina Herrag	$\overline{}$		•	
Horning Content   Horning and an of Picce   Birth				
### SPRINKSTER ### SP	$\overline{}$			
### Household Population by Total Immigrants and Place of Birth ### HOUSEHOUT Population by Total Immigrants and Place of Birth ### HOUSEHOUT Population by Total Immigrants and Place of Birth ### HOUSEHOUT Population by Total Immigrants and Place of Birth ### HOUSEHOUT Population by Total Immigrants and Place of Birth ### HOUSEHOUT Population by Total Immigrants and Place of Birth ### HOUSEHOUT Population by Total Immigrants and Place of Birth ### HOUSEHOUT Population by Total Immigrants and Place of Birth ### HOUSEHOUT Population by Total Immigrants and Place of Birth ### HOUSEHOUT Population by Total Immigrants and Place of Birth ### HOUSEHOUT Population by Total Immigrants and Place of Birth ### HOUSEHOUT Population by Total Immigrants and Place of Birt				
Intritude				. , <u> </u>
Household Population by Total Immigrants and Place of Birth 137 EHYTHINGTE Coft ef Voore Household Population by Total Immigrants and Place of Birth 138 EHYTHINGSIAN Household Population by Total Immigrants and Place of Birth 149 EHYTHINGSIAN Household Population by Total Immigrants and Place of Birth 140 EHYTHINGS Household Population by Total Immigrants and Place of Birth 141 EHYTHINGS EARTH FIRST FIFTHS HOUSEHOLD POPULATION BY TOTAL IMMIGRANT AND PLACE OF BIRTH 142 EHYTHINGS EARTH FIRST EITHER HOUSEHOLD POPULATION BY TOTAL IMMIGRANT AND PLACE OF BIRTH 143 EHYTHINGS EHYTHINGSIAN EH				
Household Population by Total Immigrants and Place of Birth A38 EHTINIAGE Nigeria HOUSEHOLD POWER Nigeria HOUSEHOLD POWER Nigeria HOUSEHOLD POWER HOUSEHOLD PO	-			
BertrilmSide No.   Singria   Household Population by Total Immigrants and Place of Birth				
HYTIMMIGE   Nigeria   Household Population by Total Immigrants and Place of Birth				
HITTIMOWAF				
HATTIMERIT Eritees Bousehold Population by Total Immigrants and Place of Birth ASS BIYTHMETH Ethiopia BUSINESS AND PLACE OF BIRTH ASS BIYTHMETH Ethiopia BUSINESS AND PLACE OF BIRTH ASS BIYTHMETH ETHIOPIA SONAL				
### EHYTIMERTH   Ethiopia   Household Population by Total Immigrants and Place of Birth   ### EHYTIMERY   Kerya   Household Population by Total Immigrants and Place of Birth   ### EHYTIMERY   Tanzania   Household Population by Total Immigrants and Place of Birth   ### EHYTIMERY   Tanzania   Household Population by Total Immigrants and Place of Birth   ### EHYTIMERY   Control Africa   Household Population by Total Immigrants and Place of Birth   ### EHYTIMERY   Control Africa   Household Population by Total Immigrants and Place of Birth   ### EHYTIMERY   Control Africa   Household Population by Total Immigrants and Place of Birth   ### EHYTIMERY   Control Africa   Household Population by Total Immigrants and Place of Birth   ### EHYTIMERY   Control Africa   Household Population by Total Immigrants and Place of Birth   ### EHYTIMERY   Control Africa   Household Population by Total Immigrants and Place of Birth   ### EHYTIMERY   Control Africa   Household Population by Total Immigrants and Place of Birth   ### EHYTIMERY   Northern Africa   Household Population by Total Immigrants and Place of Birth   ### EHYTIMERY   Northern Africa   Household Population by Total Immigrants and Place of Birth   ### EHYTIMERY   Northern Africa   Household Population by Total Immigrants and Place of Birth   ### EHYTIMERY   Republic of Birth   Household Population by Total Immigrants and Place of Birth   ### EHYTIMERY   Moreover   Egypt   Household Population by Total Immigrants and Place of Birth   ### EHYTIMERY   Northern Africa   Household Population by Total Immigrants and Place of Birth   ### EHYTIMERY   Northern Africa   Household Population by Total Immigrants and Place of Birth   ### EHYTIMERY   Northern Africa   Household Population by Total Immigrants and Place of Birth   ### EHYTIMERY   Northern Africa   Household Population by Total Immigrants and Place of Birth   ### EHYTIMERY   Northern Africa   Household Population by Total Immigrants and Place of Birth   ### HOUSEhold Population by Total Immigrants and Place of Birth	441	EHYTIMEAF	Eastern Africa	
### HOUSEHOUR POPULATION BY TOTAL Immigrants and Place of Birth ### EHYTIMKSOM	442	EHYTIMERIT	Eritrea	Household Population by Total Immigrants and Place of Birth
### EHYTIMSOMA Somalia   Household Population by Total Immigrants and Place of Birth   ### EHYTIMSOF	443	EHYTIMETHI	Ethiopia	Household Population by Total Immigrants and Place of Birth
Hestended Population by Total Immigrants and Place of Birth	444	EHYTIMKENY	Kenya	Household Population by Total Immigrants and Place of Birth
### EHYTIMOEAF Central Africa Household Population by Total Immigrants and Place of Birth Africa Household Population by Total Immigrants and Place of Birth Africa Household Population by Total Immigrants and Place of Birth Africa Household Population by Total Immigrants and Place of Birth Household Population by Total Immigrants and Place of Birth Household Population by Total Immigrants and Place of Birth Household Population by Total Immigrants and Place of Birth Household Population by Total Immigrants and Place of Birth Africa Household Population by Total Immigrants and Place of Birth Househol				
### EHYTIMCAF   Central Africa   Household Population by Total Immigrants and Place of Birth   ### EHYTIMCAME   Cameroon   Household Population by Total Immigrants and Place of Birth   ### Household Population by Total Immigrants and Place of Birth   ### Household Population by Total Immigrants and Place of Birth   ### Household Population by Total Immigrants and Place of Birth   ### Household Population by Total Immigrants and Place of Birth   ### Household Population by Total Immigrants and Place of Birth   ### Household Population by Total Immigrants and Place of Birth   ### Household Population by Total Immigrants and Place of Birth   ### Household Population by Total Immigrants and Place of Birth   ### Household Population by Total Immigrants and Place of Birth   ### Household Population by Total Immigrants and Place of Birth   ### HOUSEHOLD POPULATION BY TOTAL Immigrants and Place of Birth   ### HOUSEHOLD POPULATION BY TOTAL Immigrants and Place of Birth   ### HOUSEHOLD POPULATION BY TOTAL Immigrants and Place of Birth   ### HOUSEHOLD POPULATION BY TOTAL Immigrants and Place of Birth   ### HOUSEHOLD POPULATION BY TOTAL Immigrants and Place of Birth   ### HOUSEHOLD POPULATION BY TOTAL Immigrants and Place of Birth   ### HOUSEHOLD POPULATION BY TOTAL Immigrants and Place of Birth   ### HOUSEHOLD POPULATION BY TOTAL Immigrants and Place of Birth   ### HOUSEHOLD POPULATION BY TOTAL Immigrants and Place of Birth   ### HOUSEHOLD POPULATION BY TOTAL Immigrants and Place of Birth   ### HOUSEHOLD POPULATION BY TOTAL Immigrants and Place of Birth   ### HOUSEHOLD POPULATION BY TOTAL Immigrants and Place of Birth   ### HOUSEHOLD POPULATION BY TOTAL Immigrants and Place of Birth   ### HOUSEHOLD POPULATION BY TOTAL Immigrants and Place of Birth   ### HOUSEHOLD POPULATION BY TOTAL Immigrants and Place of Birth   ### HOUSEHOLD POPULATION BY TOTAL Immigrants and Place of Birth   ### HOUSEHOLD POPULATION BY TOTAL Immigrants and Place of Birth   ### HOUSEHOLD POPULATION BY TOTAL Immigrants and Place of Birth   ### HOUSEHOLD				
EHYTIMCAME   Cameroon				
EHYTIMCONG   Congo, The Democratic Republic of The   Household Population by Total Immigrants and Place of Birth				, , ,
EHYTIMCAFO				
EHYTIMMAF				
EHYTIMALGE Algeria Household Population by Total Immigrants and Place of Birth 454 EHYTIMEGYP Egypt Household Population by Total Immigrants and Place of Birth 455 EHYTIMMORO Morocco Household Population by Total Immigrants and Place of Birth 456 EHYTIMMORO Morocco Household Population by Total Immigrants and Place of Birth 457 EHYTIMONAE Other Northern Africa Household Population by Total Immigrants and Place of Birth 458 EHYTIMONAE Other Northern Africa Household Population by Total Immigrants and Place of Birth 458 EHYTIMOSAF Southern Africa Household Population by Total Immigrants and Place of Birth 459 EHYTIMOSAF South Africa Household Population by Total Immigrants and Place of Birth 460 EHYTIMOSAF Other Southern Africa Household Population by Total Immigrants and Place of Birth 461 EHYTIMOSAF Asia Household Population by Total Immigrants and Place of Birth 462 EHYTIMMORA Asia Household Population by Total Immigrants and Place of Birth 463 EHYTIMMACA West Central Asia And Middle East Household Population by Total Immigrants and Place of Birth 464 EHYTIMIARO Household Population by Total Immigrants and Place of Birth 465 EHYTIMIARO Iraq Household Population by Total Immigrants and Place of Birth 466 EHYTIMIARO Iraq Household Population by Total Immigrants and Place of Birth 467 EHYTIMIARO Iraq Household Population by Total Immigrants and Place of Birth 468 EHYTIMIARO Iraq Household Population by Total Immigrants and Place of Birth 468 EHYTIMIARO Iraq Household Population by Total Immigrants and Place of Birth 468 EHYTIMIARO Iraq Household Population by Total Immigrants and Place of Birth 468 EHYTIMIARO Iraq Household Population by Total Immigrants and Place of Birth 468 EHYTIMIARO Iraq Household Population by Total Immigrants and Place of Birth 469 EHYTIMIARO Iraq Household Population by Total Immigrants and Place of Birth 469 EHYTIMIARO Iraq Household Population by Total Immigrants and Place of Birth 469 EHYTIMIARO Iraq Household Population by Total Immigrants and Place of Birth 469 EHYTIMIARO Iraq Househ				
## Household Population by Total Immigrants and Place of Birth Hou				
Household Population by Total Immigrants and Place of Birth Hous				<del>                                     </del>
EHYTIMTUNI   Tunisia				
## Household Population by Total Immigrants and Place of Birth Southern Africa ## Household Population by Total Immigrants and Place of Birth Household Population by Total Immigrants and				
## Household Population by Total Immigrants and Place of Birth Hou		EHYTIMONAF	Other Northern Africa	
Household Population by Total Immigrants and Place of Birth Asia Household Population by Total Immigrants and Place of Birth H	458	EHYTIMSAF	Southern Africa	Household Population by Total Immigrants and Place of Birth
EHYTIMA				
Household Population by Total Immigrants and Place of Birth Househ				
EHYTIMAFGH   Afghanistan				
Household Population by Total Immigrants and Place of Birth Hous				
Household Population by Total Immigrants and Place of Birth Hous			8 - 10	
Household Population by Total Immigrants and Place of Birth Hous				
Household Population by Total Immigrants and Place of Birth				
EHYTIMSAUD   Saudi Arabia   Household Population by Total Immigrants and Place of Birth				
Household Population by Total Immigrants and Place of Birth				
HOUSehold Population by Total Immigrants and Place of Birth United Arab Emirates United Arab Emirates Household Population by Total Immigrants and Place of Birth Household Population by Total Immigrants And Place of Birth Household Population by Total Immigrants And Place of Birth Household Population by Total Immigrants And Place of Birth Household Population by Total Immigrants And Place of Birth Household Population By				
HOUSEHOLD POPULATION BY TOTAL Immigrants and Place of Birth HOUSEHOLD POPULATION BY TOTAL IMMIGRANTS AND PLACE OF BIRTH				
Household Population by Total Immigrants and Place of Birth Household Population by Total Immigrants and Place of Birth Household Population by Total Immigrants and Place of Birth Household Population by Total Immigrants and Place of Birth Household Population by Total Immigrants and Place of Birth Household Population by Total Immigrants and Place of Birth Household Population by Total Immigrants and Place of Birth Household Population by Total Immigrants and Place of Birth Household Population by Total Immigrants and Place of Birth Household Population by Total Immigrants and Place of Birth Household Population by Total Immigrants and Place of Birth Household Population by Total Immigrants and Place of Birth Household Population by Total Immigrants and Place of Birth Household Population by Total Immigrants and Place of Birth Household Population by Total Immigrants and Place of Birth Household Population by Total Immigrants and Place of Birth Household Population by Total Immigrants and Place of Birth Household Population by Total Immigrants and Place of Birth Household Population by Total Immigrants and Place of Birth	-			
HOUSEHOLD POPULATION BY TOTAL Immigrants and Place of Birth Household Population by Total Immigrants And Place of Birth Household Population by Total Immigrants And Place of Birth Household Population by Total Immigrants And Place of Birth Household Population by Total Immigrants And Place of Birth Household Population by Total Immigrants And Place of Birth Household Population by Total Immigrants And Place of Birth Household Population by Total Immigrants And Place of Birth Household Population by Total Immigrants And Place of Birth Household Population by Total Immigrants And Place of Birth Household Population by Total Immigrants And Place of Birth Househ				
474     EHYTIMCHIN     China     Household Population by Total Immigrants and Place of Birth       475     EHYTIMHONG     Household Population by Total Immigrants and Place of Birth       476     EHYTIMJAPA     Japan     Household Population by Total Immigrants and Place of Birth       477     EHYTIMSKOR     South Korea     Household Population by Total Immigrants and Place of Birth       478     EHYTIMTAIW     Taiwan     Household Population by Total Immigrants and Place of Birth       479     EHYTIMOEA     Other Eastern Asia     Household Population by Total Immigrants and Place of Birth	-			
475EHYTIMHONGHousehold Population by Total Immigrants and Place of Birth476EHYTIMJAPAJapanHousehold Population by Total Immigrants and Place of Birth477EHYTIMSKORSouth KoreaHousehold Population by Total Immigrants and Place of Birth478EHYTIMTAIWTaiwanHousehold Population by Total Immigrants and Place of Birth479EHYTIMOEAOther Eastern AsiaHousehold Population by Total Immigrants and Place of Birth				
476EHYTIMJAPAJapanHousehold Population by Total Immigrants and Place of Birth477EHYTIMSKORSouth KoreaHousehold Population by Total Immigrants and Place of Birth478EHYTIMTAIWTaiwanHousehold Population by Total Immigrants and Place of Birth479EHYTIMOEAOther Eastern AsiaHousehold Population by Total Immigrants and Place of Birth				
478     EHYTIMTAIW     Taiwan     Household Population by Total Immigrants and Place of Birth       479     EHYTIMOEA     Other Eastern Asia     Household Population by Total Immigrants and Place of Birth	-			
479 EHYTIMOEA Other Eastern Asia Household Population by Total Immigrants and Place of Birth				
480   EHYTIMSEA   Southeast Asia   Household Population by Total Immigrants and Place of Birth				
	480	EHYTIMSEA	Southeast Asia	Household Population by Total Immigrants and Place of Birth



Order	Variable	Description	Category
481	EHYTIMCAMB	Cambodia	Household Population by Total Immigrants and Place of Birth
482 483	EHYTIMMALA EHYTIMPHIL	Malaysia Philippines	Household Population by Total Immigrants and Place of Birth Household Population by Total Immigrants and Place of Birth
	EHYTIMVIET	Vietnam	Household Population by Total Immigrants and Place of Birth
485	EHYTIMOSEA	Other Southeast Asia	Household Population by Total Immigrants and Place of Birth
486	EHYTIMSA	Southern Asia	Household Population by Total Immigrants and Place of Birth
487	EHYTIMBANG	Bangladesh	Household Population by Total Immigrants and Place of Birth
488	EHYTIMINDI	India	Household Population by Total Immigrants and Place of Birth
489	EHYTIMNEPA	Nepal	Household Population by Total Immigrants and Place of Birth
490 491	EHYTIMPAKI EHYTIMSRI	Pakistan Sri Lanka	Household Population by Total Immigrants and Place of Birth Household Population by Total Immigrants and Place of Birth
491	EHYTIMOSA	Other Southern Asia	Household Population by Total Immigrants and Place of Birth
493	EHYTIMOCE	Oceania And Other	Household Population by Total Immigrants and Place of Birth
494	EHYTIMAUSS	Australia	Household Population by Total Immigrants and Place of Birth
495	EHYTIMFIJI	Fiji	Household Population by Total Immigrants and Place of Birth
496	EHYTIMOOCE	Other Oceania And Other	Household Population by Total Immigrants and Place of Birth
	EHYTIMNPER	Non-Permanent Resident	Household Population by Total Immigrants and Place of Birth
	ECYASQKM ECYALSQKM	Total Area	Basics
500	ECYBLSQKIVI	Total Land Area Total Population	Basics Basics
501	ECYBASHHD	Total Households	Basics
502	ECYBASHPOP	Total Household Population	Basics
503	ECYBAS12P	Total Population 12 Year Or Over	Basics
504	ECYBAS15P	Total Population 15 Years Or Over	Basics
505	ECYBAS18P	Total Population 18 Years Or Over	Basics
506 507	ECYBAS19P ECYBAS12HP	Total Population 19 Years Or Over	Basics
507	ECYBAS12HP ECYBAS15HP	Total Household Population 12 Years Or Over Total Household Population 15 Years Or Over	Basics Basics
509	ECYBAS18HP	Total Household Population 18 Years Or Over	Basics
	ECYBAS19HP	Total Household Population 19 Years Or Over	Basics
511	ECYBASTNGH	Total Household Population 12 To 17	Basics
512	ECYBASADUH	Total Household Population 25 To 64	Basics
513	ECYBASCF	Total Census Families	Basics
514	ECYBASCFH	Total Census Family Households	Basics
515 516	ECYBASKID ECYBASLF	Total Children Living In Households (Children At Home) Total Household Population 15 Years Or Over In The Labour Force	Basics Basics
517	ECYPTAPOP	Total Population	Total Population by Age
518	ECYPTA 0 4	Total 0 To 4	Total Population by Age
519	ECYPTA_5_9	Total 5 To 9	Total Population by Age
520	ECYPTA1014	Total 10 To 14	Total Population by Age
	ECYPTA1519	Total 15 To 19	Total Population by Age
522	ECYPTA2024	Total 20 To 24	Total Population by Age
523 524	ECYPTA2529 ECYPTA3034	Total 25 To 29 Total 30 To 34	Total Population by Age Total Population by Age
525	ECYPTA3539	Total 35 To 39	Total Population by Age  Total Population by Age
526	ECYPTA4044	Total 40 To 44	Total Population by Age
527	ECYPTA4549	Total 45 To 49	Total Population by Age
	ECYPTA5054	Total 50 To 54	Total Population by Age
	ECYPTA5559	Total 55 To 59	Total Population by Age
	ECYPTA6064	Total 60 To 64	Total Population by Age
531 532	ECYPTA6569 ECYPTA7074	Total 65 To 69  Total 70 To 74	Total Population by Age Total Population by Age
	ECYPTA7579	Total 75 To 79	Total Population by Age  Total Population by Age
	ECYPTA8084	Total 80 To 84	Total Population by Age
535	ECYPTA85P	Total 85 Or Older	Total Population by Age
	ECYPTAAVG	Average Age Of Total Population	Total Population by Age
	ECYPTAMED	Median Age Of Total Population	Total Population by Age
	ECYPMAPOP	Males Address O.T. 4	Male Population by Age
539	ECYPMA_0_4	Males 0 To 4	Male Population by Age Male Population by Age
	ECYPMA_5_9 ECYPMA1014	Males 5 To 9 Males 10 To 14	Male Population by Age Male Population by Age
542	ECYPMA1519	Males 15 To 19	Male Population by Age  Male Population by Age
543	ECYPMA2024	Males 20 To 24	Male Population by Age
544	ECYPMA2529	Males 25 To 29	Male Population by Age
545	ECYPMA3034	Males 30 To 34	Male Population by Age
	ECYPMA3539	Males 35 To 39	Male Population by Age
	ECYPMA4044	Males 40 To 44	Male Population by Age
548 549	ECYPMA4549 ECYPMA5054	Males 45 To 49  Males 50 To 54	Male Population by Age Male Population by Age
	ECYPMA5559	Males 55 To 59	Male Population by Age Male Population by Age
551	ECYPMA6064	Males 60 To 64	Male Population by Age
552	ECYPMA6569	Males 65 To 69	Male Population by Age
553	ECYPMA7074	Males 70 To 74	Male Population by Age
	ECYPMA7579	Males 75 To 79	Male Population by Age
555	ECYPMA8084	Males 80 To 84	Male Population by Age
	ECYPMA85P	Males 85 Or Older	Male Population by Age
557 558	ECYPMAAVG ECYPMAMED	Average Age Of Male Population  Median Age Of Male Population	Male Population by Age Male Population by Age
	ECYPFAPOP	Females	Female Population by Age
	ECYPFA_0_4	Females 0 To 4	Female Population by Age
			. , , ,




	Variable	Description	Category
	ECYPFA_5_9	Females 5 To 9	Female Population by Age
	ECYPFA1014	Females 10 To 14	Female Population by Age
	ECYPFA1519 ECYPFA2024	Females 15 To 19	Female Population by Age
	ECYPFA2024 ECYPFA2529	Females 20 To 24  Females 25 To 29	Female Population by Age Female Population by Age
	ECYPFA3034	Females 30 To 34	Female Population by Age
	ECYPFA3539	Females 35 To 39	Female Population by Age
	ECYPFA4044	Females 40 To 44	Female Population by Age
	ECYPFA4549	Females 45 To 49	Female Population by Age
	ECYPFA5054	Females 50 To 54	Female Population by Age
571	ECYPFA5559	Females 55 To 59	Female Population by Age
572	ECYPFA6064	Females 60 To 64	Female Population by Age
573	ECYPFA6569	Females 65 To 69	Female Population by Age
574	ECYPFA7074	Females 70 To 74	Female Population by Age
	ECYPFA7579	Females 75 To 79	Female Population by Age
	ECYPFA8084	Females 80 To 84	Female Population by Age
	ECYPFA85P	Females 85 Or Older	Female Population by Age
	ECYPFAAVG	Average Age Of Female Population	Female Population by Age
	ECYPFAMED	Median Age Of Female Population	Female Population by Age
	ECYHTAHPOP	Household Population	Total Household Population by Age
	ECYHTA 5 0	Household Population 0 To 4	Total Household Population by Age
	ECYHTA 1014	Household Population 5 To 9	Total Household Population by Age
	ECYHTA1014 ECYHTA1519	Household Population 10 To 14 Household Population 15 To 19	Total Household Population by Age Total Household Population by Age
	ECYHTA2024	Household Population 20 To 24	Total Household Population by Age
	ECYHTA2529	Household Population 25 To 29	Total Household Population by Age  Total Household Population by Age
	ECYHTA3034	Household Population 30 To 34	Total Household Population by Age
	ECYHTA3539	Household Population 35 To 39	Total Household Population by Age
	ECYHTA4044	Household Population 40 To 44	Total Household Population by Age
	ECYHTA4549	Household Population 45 To 49	Total Household Population by Age
591	ECYHTA5054	Household Population 50 To 54	Total Household Population by Age
592	ECYHTA5559	Household Population 55 To 59	Total Household Population by Age
593	ECYHTA6064	Household Population 60 To 64	Total Household Population by Age
594	ECYHTA6569	Household Population 65 To 69	Total Household Population by Age
595	ECYHTA7074	Household Population 70 To 74	Total Household Population by Age
	ECYHTA7579	Household Population 75 To 79	Total Household Population by Age
	ECYHTA8084	Household Population 80 To 84	Total Household Population by Age
	ECYHTA85P	Household Population 85 Or Older	Total Household Population by Age
	ECYHTAAVG	Average Age Of Total Household Population	Total Household Population by Age
	ECYHTAMED	Median Age Of Total Household Population	Total Household Population by Age
	ECYHMAHPOP ECYHMA 0 4	Household Population Male Household Population Male 0 To 4	Male Household Population by Age Male Household Population by Age
	ECYHMA 5 9	Household Population Male 5 To 9	Male Household Population by Age
	ECYHMA1014		Male Household Population by Age
	ECYHMA1519	Household Population Male 15 To 19	Male Household Population by Age
	ECYHMA2024	Household Population Male 20 To 24	Male Household Population by Age
	ECYHMA2529	Household Population Male 25 To 29	Male Household Population by Age
	ECYHMA3034	Household Population Male 30 To 34	Male Household Population by Age
	ECYHMA3539	Household Population Male 35 To 39	Male Household Population by Age
610	ECYHMA4044	Household Population Male 40 To 44	Male Household Population by Age
611	ECYHMA4549	Household Population Male 45 To 49	Male Household Population by Age
612	ECYHMA5054	Household Population Male 50 To 54	Male Household Population by Age
613	ECYHMA5559	Household Population Male 55 To 59	Male Household Population by Age
	ECYHMA6064		Male Household Population by Age
	ECYHMA6569	Household Population Male 65 To 69	Male Household Population by Age
	ECYHMA7074	Household Population Male 70 To 74	Male Household Population by Age
	ECYHMA7579	Household Population Male 75 To 79	Male Household Population by Age
	ECYHMA8084	Household Population Male 80 To 84	Male Household Population by Age
	ECYHMA85P	Household Population Male 85 Or Older	Male Household Population by Age
	ECYHMAAVG ECYHMAMED	Average Age Of Household Population Male	Male Household Population by Age
	ECYHMAMED	Median Age Of Household Population Male Household Population Female	Male Household Population by Age Female Household Population by Age
	ECYHFAHPOP ECYHFA 0 4	Household Population Female  Household Population Female 0 To 4	Female Household Population by Age Female Household Population by Age
	ECYHFA_0_4 ECYHFA_5_9	Household Population Female 5 To 9	Female Household Population by Age
	ECYHFA1014	Household Population Female 10 To 14	Female Household Population by Age
	ECYHFA1519	Household Population Female 15 To 19	Female Household Population by Age
	ECYHFA2024	Household Population Female 20 To 24	Female Household Population by Age
	ECYHFA2529	Household Population Female 25 To 29	Female Household Population by Age
	ECYHFA3034	Household Population Female 30 To 34	Female Household Population by Age
	ECYHFA3539	Household Population Female 35 To 39	Female Household Population by Age
	ECYHFA4044	Household Population Female 40 To 44	Female Household Population by Age
632	ECYHFA4549	Household Population Female 45 To 49	Female Household Population by Age
633	ECYHFA5054	Household Population Female 50 To 54	Female Household Population by Age
	ECYHFA5559	Household Population Female 55 To 59	Female Household Population by Age
		Household Population Female 60 To 64	Female Household Population by Age
635	ECYHFA6064		
635 636	ECYHFA6569	Household Population Female 65 To 69	Female Household Population by Age
635 636 637	ECYHFA6569 ECYHFA7074	Household Population Female 70 To 74	Female Household Population by Age Female Household Population by Age
635 636 637 638	ECYHFA6569 ECYHFA7074 ECYHFA7579	Household Population Female 70 To 74 Household Population Female 75 To 79	Female Household Population by Age Female Household Population by Age Female Household Population by Age
635 636 637 638 639	ECYHFA6569 ECYHFA7074	Household Population Female 70 To 74 Household Population Female 75 To 79 Household Population Female 80 To 84	Female Household Population by Age Female Household Population by Age




	Variable	Description Average Are Of Household Penylation Female	Category
	ECYHFAAVG ECYHFAMED	Average Age Of Household Population Female  Median Age Of Household Population Female	Female Household Population by Age Female Household Population by Age
	ECYMTNHHD	Total Households For Maintainer Ages	Households by Maintainer Age
	ECYMTN1524	Maintainers 15 To 24	Households by Maintainer Age
	ECYMTN2534	Maintainers 25 To 34	Households by Maintainer Age
646	ECYMTN3544	Maintainers 35 To 44	Households by Maintainer Age
647	ECYMTN4554	Maintainers 45 To 54	Households by Maintainer Age
648	ECYMTN5564	Maintainers 55 To 64	Households by Maintainer Age
	ECYMTN6574	Maintainers 65 To 74	Households by Maintainer Age
	ECYMTN75P	Maintainers 75 Or Older	Households by Maintainer Age
	ECYMTNAVG	Average Maintainer Age	Households by Maintainer Age
	ECYMTNMED	Median Maintainer Age	Households by Maintainer Age
	ECYHSZHHD ECYHSZ1PER	Total Households For Household Size	Households by Size of Household Households by Size of Household
	ECYHSZ2PER	1 Person 2 Persons	Households by Size of Household
	ECYHSZ3PER	3 Persons	Households by Size of Household
	ECYHSZ4PER	4 Persons	Households by Size of Household
	ECYHSZ5PER	5 Or More Persons	Households by Size of Household
	ECYHSZTPER	Number Of Persons In Private Households	Households by Size of Household
660	ECYHSZAVG	Average Number Of Persons In Private Households	Households by Size of Household
661	ECYHTYHHD	Total Households For Household Type	Households by Household Type
662	ECYHTYFHT	Total Family Households	Households by Household Type
	ECYHTY1FH	One-Family Households	Households by Household Type
	ECYHTYMFH	Multiple-Family Households	Households by Household Type
	ECYHTYNFH	Non-Family Households	Households by Household Type
	ECYHTY1PH	One-Person Households	Households by Household Type
	ECYHTYN65A ECYHTY2PPH	People 65 Years Or Over Living Alone Two-Or-More-Person Households	Households by Household Type Households by Household Type
	ECYMARHP15	Household Population 15 Years Or Over	Household Population 15 Years or Over by Marital Status
	ECYMARMCL	Married Or Living With A Common-Law Partner	Household Population 15 Years or Over by Marital Status Household Population 15 Years or Over by Marital Status
	ECYMARM	Married (And Not Separated)	Household Population 15 Years or Over by Marital Status
	ECYMARCL	Living Common Law	Household Population 15 Years or Over by Marital Status
	ECYMARNMCL	Not Married And Not Living With A Common-Law Partner	Household Population 15 Years or Over by Marital Status
	ECYMARSING	Single (Never Legally Married)	Household Population 15 Years or Over by Marital Status
675	ECYMARSEP	Separated	Household Population 15 Years or Over by Marital Status
676	ECYMARDIV	Divorced	Household Population 15 Years or Over by Marital Status
677	ECYMARWID	Widowed	Household Population 15 Years or Over by Marital Status
	ECYCFSCF	Total Census Families	Census Families by Family Structure
	ECYCFSC	Total Couple Families	Census Families by Family Structure
	ECYCFSCNC	Without Children At Home	Census Families by Family Structure
	ECYCFSCMC	With Children At Home	Census Families by Family Structure
	ECYCFSC1C ECYCFSC2C	1 Child 2 Children	Census Families by Family Structure Census Families by Family Structure
	ECYCFSC3C	3 Or More Children	Census Families by Family Structure  Census Families by Family Structure
	ECYCFSM	Married Couple Families	Census Families by Family Structure
	ECYCFSMNC	Without Children At Home	Census Families by Family Structure
	ECYCFSMWC	With Children At Home	Census Families by Family Structure
	ECYCFSM1C	1 Child	Census Families by Family Structure
689	ECYCFSM2C	2 Children	Census Families by Family Structure
690	ECYCFSM3C	3 Or More Children	Census Families by Family Structure
-	ECYCFSCL	Common-Law Couple Families	Census Families by Family Structure
-	ECYCFSCLNC	Without Children At Home	Census Families by Family Structure
	ECYCFSCLWC	With Children At Home	Census Families by Family Structure
	ECYCFSCL1C	1 Child	Census Families by Family Structure
	ECYCFSCL2C	2 Children	Census Families by Family Structure
-	ECYCFSCL3C ECYCFSLP	3 Or More Children Total Lone-Parent Families	Census Families by Family Structure Census Families by Family Structure
	ECYCFSLP1C	1 Child	Census Families by Family Structure Census Families by Family Structure
	ECYCFSLP2C	2 Children	Census Families by Family Structure  Census Families by Family Structure
	ECYCFSLP3C	3 Or More Children	Census Families by Family Structure
	ECYCFSFP	Female Parent Families	Census Families by Family Structure
	ECYCFSFP1C	1 Child	Census Families by Family Structure
703	ECYCFSFP2C	2 Children	Census Families by Family Structure
	ECYCFSFP3C	3 Or More Children	Census Families by Family Structure
	ECYCFSMP	Male Parent Families	Census Families by Family Structure
	ECYCFSMP1C	1 Child	Census Families by Family Structure
-	ECYCFSMP2C	2 Children	Census Families by Family Structure
	ECYCESNED	3 Or More Children	Census Families by Family Structure
	ECYCFSNFP ECYHFSCF	Number Of Family Persons Total Census Family Households	Census Family Households by Family Structure
	ECYHFSCF	Total Census Family Households Total Couple Family Households	Census Family Households by Family Structure Census Family Households by Family Structure
	ECYHFSCNC	Without Children At Home	Census Family Households by Family Structure  Census Family Households by Family Structure
	ECYHFSCWC	With Children At Home	Census Family Households by Family Structure  Census Family Households by Family Structure
	ECYHFSC1C	1 Child	Census Family Households by Family Structure
	ECYHFSC2C	2 Children	Census Family Households by Family Structure
-	ECYHFSC3C	3 Or More Children	Census Family Households by Family Structure
716		Married Couple Family Households	Census Family Households by Family Structure
	ECYHFSM	married couple running rious chords	census running mousenorus by running structure
717	ECYHFSMNC ECYHFSMNC	Without Children At Home	Census Family Households by Family Structure
717 718 719			



Order	Variable	Description 3 Children	Category Consus Family Households by Family Structure
721 722	ECYHFSM2C ECYHFSM3C	2 Children 3 Or More Children	Census Family Households by Family Structure Census Family Households by Family Structure
723	ECYHFSCL	Common-Law Couple Family Households	Census Family Households by Family Structure
	ECYHFSCLNC	Without Children At Home	Census Family Households by Family Structure
725	ECYHFSCLWC	With Children At Home	Census Family Households by Family Structure
726	ECYHFSCL1C	1 Child	Census Family Households by Family Structure
727	ECYHFSCL2C	2 Children	Census Family Households by Family Structure
728	ECYHFSCL3C	3 Or More Children	Census Family Households by Family Structure
729 730	ECYHFSLP ECYHFSLP1C	Total Lone-Parent Family Households 1 Child	Census Family Households by Family Structure
	ECYHFSLP2C	2 Children	Census Family Households by Family Structure Census Family Households by Family Structure
732	ECYHFSLP3C	3 Or More Children	Census Family Households by Family Structure
733	ECYHFSFP	Female Parent Family Households	Census Family Households by Family Structure
734	ECYHFSFP1C	1 Child	Census Family Households by Family Structure
735	ECYHFSFP2C	2 Children	Census Family Households by Family Structure
736 737	ECYHFSFP3C	3 Or More Children	Census Family Households by Family Structure
737	ECYHFSMP ECYHFSMP1C	Male Parent Family Households 1 Child	Census Family Households by Family Structure Census Family Households by Family Structure
739	ECYHFSMP2C	2 Children	Census Family Households by Family Structure
740	ECYHFSMP3C	3 Or More Children	Census Family Households by Family Structure
741	ECYHFSWC	Percentage of Family Households with Children Living at Home	Census Family Households by Family Structure
	ECYCHAKIDS	Total Number Of Children At Home	Total Children At Home by Age
743	ECYCHA_0_4	0 To 4	Total Children At Home by Age
	ECYCHA_5_9	5 To 9	Total Children At Home by Age
745 746	ECYCHA1014 ECYCHA1519	10 To 14 15 To 19	Total Children At Home by Age Total Children At Home by Age
	ECYCHA2024	20 To 24	Total Children At Home by Age
	ECYCHA25P	25 Or More	Total Children At Home by Age
	ECYCHACFCH	Average Children Per Census Family	Total Children At Home by Age
750	ECYCHAFHCH	Average Children Per Census Family Household	Total Children At Home by Age
751	ECYCHAHHCH	Average Children Per Household	Total Children At Home by Age
752	ECYMOBHPOP	Household Population For 5 Year Mobility Status	Household Population by 5-Year Mobility
753 754	ECYMOBNMOV ECYMOBMOV	Non-Movers Movers	Household Population by 5-Year Mobility Household Population by 5-Year Mobility
	ECYTENHHD	Total Households For Tenure	Occupied Private Dwellings by Tenure
756	ECYTENOWN	Owned	Occupied Private Dwellings by Tenure
757	ECYTENRENT	Rented	Occupied Private Dwellings by Tenure
758	ECYTENBAND	Band Housing	Occupied Private Dwellings by Tenure
759	ECYPOCHHD	Total Households For Period Of Construction	Occupied Private Dwellings by Period of Construction
	ECYPOCP60	Built Before 1961	Occupied Private Dwellings by Period of Construction
761 762	ECYPOC6180 ECYPOC8190	Built Between 1961 And 1980  Built Between 1981 And 1990	Occupied Private Dwellings by Period of Construction Occupied Private Dwellings by Period of Construction
763	ECYPOC9100	Built Between 1991 And 2000	Occupied Private Dwellings by Period of Construction
764	ECYPOC0105	Built Between 2001 And 2005	Occupied Private Dwellings by Period of Construction
765	ECYPOC0610	Built Between 2006 And 2010	Occupied Private Dwellings by Period of Construction
766	ECYPOC1115	Built Between 2011 And 2015	Occupied Private Dwellings by Period of Construction
767	ECYPOC1621	Built Between 2016 And 2021	Occupied Private Dwellings by Period of Construction
768 769	ECYPOC22P ECYSTYHHD	Built After 2021 Total Hausahalds For Structure Tune	Occupied Private Dwellings by Period of Construction
	ECYSTYHOUS	Total Households For Structure Type Houses	Occupied Private Dwellings by Structure Type Occupied Private Dwellings by Structure Type
771	ECYSTYSING	Single-Detached House	Occupied Private Dwellings by Structure Type
772	ECYSTYSEMI	Semi-Detached House	Occupied Private Dwellings by Structure Type
773	ECYSTYROW	Row House	Occupied Private Dwellings by Structure Type
	ECYSTYAPT	Apartment, Building Low And High Rise	Occupied Private Dwellings by Structure Type
	ECYSTYAP5P	Apartment, Building That Has Five Or More Story	Occupied Private Dwellings by Structure Type
776 777	ECYSTYAPU5 ECYSTYDUPL	Apartment, Building That Has Fewer Than Five Story  Detached Duplex	Occupied Private Dwellings by Structure Type Occupied Private Dwellings by Structure Type
778	ECYSTYOTHR	Other Dwelling Types	Occupied Private Dwellings by Structure Type  Occupied Private Dwellings by Structure Type
779	ECYSTYOATT	Other Single-Attached House	Occupied Private Dwellings by Structure Type
780	ECYSTYMOVE	Movable Dwelling	Occupied Private Dwellings by Structure Type
781	ECYCDOHHD	Total Households For Condo Status	Occupied Priv. Dwellings by Condo Status, Tenure and Structure
782	ECYCDOCO	In Condo	Occupied Priv. Dwellings by Condo Status, Tenure and Structure
783	ECYCDOOWCO ECYCDORECO	Owned, In condo	Occupied Priv. Dwellings by Condo Status, Tenure and Structure
784 785	ECYCDORECO	Rented, In condo Not In Condo	Occupied Priv. Dwellings by Condo Status, Tenure and Structure Occupied Priv. Dwellings by Condo Status, Tenure and Structure
786	ECYCDOOWNC	Owned, Not In Condo	Occupied Priv. Dwellings by Condo Status, Tenure and Structure Occupied Priv. Dwellings by Condo Status, Tenure and Structure
787	ECYCDORENC	Rented, Not In Condo	Occupied Priv. Dwellings by Condo Status, Tenure and Structure
788	ECYCDOBAND	Band Housing	Occupied Priv. Dwellings by Condo Status, Tenure and Structure
789	ECYHRIHHD	Total Households	Households by Income (Constant Year)
790	ECYHRI_020	Household Income \$0 To \$19,999 (Constant Year 2020 \$)	Households by Income (Constant Year)
791	ECYHRI2040	Household Income \$20,000 To \$39,999 (Constant Year 2020 \$)	Households by Income (Constant Year)
792 793	ECYHRI4060 ECYHRI6080	Household Income \$40,000 To \$59,999 (Constant Year 2020 \$)  Household Income \$60,000 To \$79,999 (Constant Year 2020 \$)	Households by Income (Constant Year) Households by Income (Constant Year)
794	ECYHRIX100	Household Income \$80,000 To \$99,999 (Constant Year 2020 \$)	Households by Income (Constant Year)
795	ECYHRI100P	Household Income \$100,000 Or Over (Constant Year 2020 \$)	Households by Income (Constant Year)
	ECYHRIX125	Household Income \$100,000 To \$124,999 (Constant Year 2020 \$)	Households by Income (Constant Year)
797	ECYHRIX150	Household Income \$125,000 To \$149,999 (Constant Year 2020 \$)	Households by Income (Constant Year)
798	ECYHRIX200	Household Income \$150,000 To \$199,999 (Constant Year 2020 \$)	Households by Income (Constant Year)
	ECYHRI200P ECYHRIX300	Household Income \$200,000 Or Over (Constant Year 2020 \$)  Household Income \$200,000 To \$299,999 (Constant Year 2020 \$)	Households by Income (Constant Year)
800		House on our income State Line Los 200 000 Wengtant Voar 2020 Cl	Households by Income (Constant Year)



Order		Description  Household Income \$200,000 Or Over (Constant Year 2020 \$)	Category
801 802	ECYHRI300P ECYHRIAVG	Household Income \$300,000 Or Over (Constant Year 2020 \$)  Average Household Income (Constant Year 2020 \$)	Households by Income (Constant Year)
803	ECYHRIAVG	Median Household Income (Constant Year 2020 \$)	Households by Income (Constant Year) Households by Income (Constant Year)
804	ECYHRIAGG	Aggregate Household Income (Constant Year 2020 \$)	Households by Income (Constant Year)
805	ECYHNIHHD	Total Households	Households by Income (Current Year)
806	ECYHNI 020	Household Income \$0 To \$19,999 (Current Year \$)	Households by Income (Current Year)
807	ECYHNI2040	Household Income \$20,000 To \$39,999 (Current Year \$)	Households by Income (Current Year)
808	ECYHNI4060	Household Income \$40,000 To \$59,999 (Current Year \$)	Households by Income (Current Year)
809	ECYHNI6080	Household Income \$60,000 To \$79,999 (Current Year \$)	Households by Income (Current Year)
810	ECYHNIX100	Household Income \$80,000 To \$99,999 (Current Year \$)	Households by Income (Current Year)
811	ECYHNI100P	Household Income \$100,000 Or Over (Current Year \$)	Households by Income (Current Year)
812	ECYHNIX125	Household Income \$100,000 To \$124,999 (Current Year \$)	Households by Income (Current Year)
813	ECYHNIX150	Household Income \$125,000 To \$149,999 (Current Year \$)	Households by Income (Current Year)
814	ECYHNIX200	Household Income \$150,000 To \$199,999 (Current Year \$)	Households by Income (Current Year)
815	ECYHNI200P	Household Income \$200,000 Or Over (Current Year \$)	Households by Income (Current Year)
816	ECYHNIX300	Household Income \$200,000 to \$299,999 (Current Year \$)	Households by Income (Current Year)
817	ECYLNIANG	Household Income \$300,000 Or Over (Current Year \$)	Households by Income (Current Year)
818 819	ECYHNIAVG ECYHNIMED	Average Household Income (Current Year \$)  Median Household Income (Current Year \$)	Households by Income (Current Year) Households by Income (Current Year)
820	ECYHNIAGG	Aggregate Household Income (Current Year \$)	Households by Income (Current Year)
821	ECYPNIHP15	Household Population 15 Years Or Over For Income	Household Population by Income (Current Year)
822	ECYPNININ	Without Income	Household Population by Income (Current Year)
823	ECYPNIWIN	With Income	Household Population by Income (Current Year)
824	ECYPNIAVG	Average Income (\$)	Household Population by Income (Current Year)
825	ECYEDUHP15	Household Population 15 Years Or Over	Household Population 15 Yrs. or Over by Educational Attainment
826	ECYEDUNCDD	No Certificate, Diploma Or Degree	Household Population 15 Yrs. or Over by Educational Attainment
827	ECYEDUHSCE	High School Certificate Or Equivalent	Household Population 15 Yrs. or Over by Educational Attainment
828	ECYEDUATCD	Apprenticeship Or Trades Certificate Or Diploma	Household Population 15 Yrs. or Over by Educational Attainment
829	ECYEDUCOLL	College, CEGEP Or Other Non-University Certificate Or Diploma	Household Population 15 Yrs. or Over by Educational Attainment
830	ECYEDUUDBB	University Certificate Or Diploma Below Bachelor	Household Population 15 Yrs. or Over by Educational Attainment
831	ECYEDUUD	University Degree	Household Population 15 Yrs. or Over by Educational Attainment
832	ECYEDUUDBD	Bachelor's Degree	Household Population 15 Yrs. or Over by Educational Attainment
833	ECYEDUUDBP	Above Bachelor's	Household Population 15 Yrs. or Over by Educational Attainment
834	ECYEDAHPWK	Household Population 25 To 64 Years	Household Population 25 to 64 Years by Educational Attainment
835	ECYEDANCDD	No Certificate, Diploma Or Degree	Household Population 25 to 64 Years by Educational Attainment
836	ECYEDANSCE	High School Diploma Or Equivalent	Household Population 25 to 64 Years by Educational Attainment
837 838	ECYEDAATCD ECYEDACOLL	Apprenticeship Or Trades Certificate Or Diploma  College, CEGEP Or Other Non-University Certificate Or Diploma	Household Population 25 to 64 Years by Educational Attainment Household Population 25 to 64 Years by Educational Attainment
839	ECYEDACOLL	University Certificate Or Diploma Below Bachelor Level	Household Population 25 to 64 Years by Educational Attainment
840	ECYEDAUD	University Certificate, Diploma Or Degree At Bachelor Level Or Above	Household Population 25 to 64 Years by Educational Attainment
841	ECYEDAUDBD	Bachelor's Degree	Household Population 25 to 64 Years by Educational Attainment
842	ECYEDAUDBP	University Certificate, Diploma Or Degree Above Bachelor Level	Household Population 25 to 64 Years by Educational Attainment
843	ECYACTHPL	Household Population 15 Years Or Over For Labour Force	Household Population 15 Years or Over by Labour Force Activity
844	ECYACTINLF	In The Labour Force	Household Population 15 Years or Over by Labour Force Activity
845	ECYACTEMP	Employed	Household Population 15 Years or Over by Labour Force Activity
846	ECYACTUEMP	Unemployed	Household Population 15 Years or Over by Labour Force Activity
847	ECYACTNOLF	Not In The Labour Force	Household Population 15 Years or Over by Labour Force Activity
848	ECYACTPR	Participation Rate	Household Population 15 Years or Over by Labour Force Activity
849	ECYACTER	Employment Rate	Household Population 15 Years or Over by Labour Force Activity
850	ECYACTUR	Unemployment Rate	Household Population 15 Years or Over by Labour Force Activity
851	ECYCWHPL	Household Population 15 Years Or Over For Class of Worker	Household Population 15 Years or Over by Class of Worker
852 853	ECYCWT ECYCWEMP	In the Labour Force For Class of Worker Employee	Household Population 15 Years or Over by Class of Worker Household Population 15 Years or Over by Class of Worker
854 855	ECYCWPSEI ECYOCCHPL	Self-employed Household Population 15 Years Or Over For Occupation	Household Population 15 Years or Over by Class of Worker Household Population 15 Years or Over by Occupation
856	ECYOCCINLF	In The Labour Force	Household Population 15 Years or Over by Occupation
857	ECYOCCNA	Occupation Not Applicable	Household Population 15 Years or Over by Occupation
858	ECYOCCALL	All Occupations	Household Population 15 Years or Over by Occupation
859	ECYOCCMGMT	Management	Household Population 15 Years or Over by Occupation
860	ECYOCCBFAD	Business Finance Administration	Household Population 15 Years or Over by Occupation
861	ECYOCCNSCI	Occupations In Sciences	Household Population 15 Years or Over by Occupation
862	ECYOCCHLTH	Occupations In Health	Household Population 15 Years or Over by Occupation
863	ECYOCCSSER	Occupations In Social Science, Education, Government, Religion	Household Population 15 Years or Over by Occupation
864	ECYOCCARTS	Occupations In Art, Culture, Recreation, Sport	Household Population 15 Years or Over by Occupation
865	ECYOCCSERV	Occupations In Sales And Service	Household Population 15 Years or Over by Occupation
866	ECYOCCTRAD	Occupations In Trades, Transport, Operators	Household Population 15 Years or Over by Occupation
867	ECYOCCPRIM	Occupations Unique To Primary Industries	Household Population 15 Years or Over by Occupation
0.00	ECVO CCCCC-	Occupations Unique To Manufacture And Utilities	Household Population 15 Years or Over by Occupation
868	ECYOCCSCND	Harrack and Daniel attended to Marian On Occasion 1 1 1 1	Harrach ald Danislation 45 V Co. 1 1 1 1
869	ECYINDHPL	Household Population 15 Years Or Over For Industry	Household Population 15 Years or Over by Industry
869 870	ECYINDHPL ECYINDINLF	In The Labour Force	Household Population 15 Years or Over by Industry
869 870 871	ECYINDHPL ECYINDINLF ECYINDNA	In The Labour Force Industry - Not Applicable	Household Population 15 Years or Over by Industry Household Population 15 Years or Over by Industry
869 870 871 872	ECYINDHPL ECYINDINLF ECYINDNA ECYINDALL	In The Labour Force Industry - Not Applicable All Industries	Household Population 15 Years or Over by Industry Household Population 15 Years or Over by Industry Household Population 15 Years or Over by Industry
869 870 871 872 873	ECYINDHPL ECYINDINLF ECYINDNA ECYINDALL ECYINDAGRI	In The Labour Force Industry - Not Applicable All Industries 11 Agriculture, Forestry, Fishing And Hunting	Household Population 15 Years or Over by Industry
869 870 871 872 873	ECYINDHPL ECYINDINLF ECYINDNA ECYINDALL ECYINDAGRI ECYINDMINE	In The Labour Force Industry - Not Applicable All Industries 11 Agriculture, Forestry, Fishing And Hunting 21 Mining, Quarrying, And Oil And Gas Extraction	Household Population 15 Years or Over by Industry
869 870 871 872 873 874 875	ECYINDHPL ECYINDINLF ECYINDNA ECYINDALL ECYINDAGRI ECYINDMINE ECYINDMINE	In The Labour Force Industry - Not Applicable All Industries 11 Agriculture, Forestry, Fishing And Hunting 21 Mining, Quarrying, And Oil And Gas Extraction 22 Utilities	Household Population 15 Years or Over by Industry
869 870 871 872 873 874 875	ECYINDHPL ECYINDINLF ECYINDNA ECYINDALL ECYINDAGRI ECYINDMINE ECYINDUTIL ECYINDCSTR	In The Labour Force Industry - Not Applicable All Industries 11 Agriculture, Forestry, Fishing And Hunting 21 Mining, Quarrying, And Oil And Gas Extraction 22 Utilities 23 Construction	Household Population 15 Years or Over by Industry
869 870 871 872 873 874 875 876	ECYINDHPL ECYINDINLF ECYINDNA ECYINDALL ECYINDAGRI ECYINDMINE ECYINDMINE ECYINDUTIL ECYINDCSTR ECYINDMANU	In The Labour Force Industry - Not Applicable All Industries 11 Agriculture, Forestry, Fishing And Hunting 21 Mining, Quarrying, And Oil And Gas Extraction 22 Utilities 23 Construction 31-33 Manufacturing	Household Population 15 Years or Over by Industry
869 870 871 872 873 874 875	ECYINDHPL ECYINDINLF ECYINDNA ECYINDALL ECYINDAGRI ECYINDMINE ECYINDUTIL ECYINDCSTR ECYINDMANU ECYINDMANU	In The Labour Force Industry - Not Applicable All Industries 11 Agriculture, Forestry, Fishing And Hunting 21 Mining, Quarrying, And Oil And Gas Extraction 22 Utilities 23 Construction	Household Population 15 Years or Over by Industry
869 870 871 872 873 874 875 876 877	ECYINDHPL ECYINDINLF ECYINDNA ECYINDALL ECYINDAGRI ECYINDMINE ECYINDMINE ECYINDUTIL ECYINDCSTR ECYINDMANU	In The Labour Force Industry - Not Applicable All Industries 11 Agriculture, Forestry, Fishing And Hunting 21 Mining, Quarrying, And Oil And Gas Extraction 22 Utilities 23 Construction 31-33 Manufacturing 41 Wholesale Trade	Household Population 15 Years or Over by Industry



	Variable	Description  E1 Information And Cultural Industries	Category
881	ECYINDINFO	51 Information And Cultural Industries	Household Population 15 Years or Over by Industry
882 883	ECYINDFINA ECYINDREAL	52 Finance And Insurance 53 Real Estate And Rental And Leasing	Household Population 15 Years or Over by Industry Household Population 15 Years or Over by Industry
	ECYINDREAL	54 Professional, Scientific And Technical Services	Household Population 15 Years or Over by Industry
	ECYINDMGMT	55 Management Of Companies And Enterprises	Household Population 15 Years or Over by Industry
886	ECYINDADMN	56 Administrative And Support, Waste Management And Remediation Services	Household Population 15 Years or Over by Industry
	ECYINDEDUC	61 Educational Services	Household Population 15 Years or Over by Industry
888	ECYINDHLTH	62 Health Care And Social Assistance	Household Population 15 Years or Over by Industry
889	ECYINDARTS	71 Arts, Entertainment And Recreation	Household Population 15 Years or Over by Industry
890	ECYINDACCO	72 Accommodation And Food Services	Household Population 15 Years or Over by Industry
891	ECYINDOSER	81 Other Services (Except Public Administration)	Household Population 15 Years or Over by Industry
892	ECYINDPUBL	91 Public Administration	Household Population 15 Years or Over by Industry
	ECYPOWHPL	Household Population 15 Years Or Over For Place Of Work Status	Household Population 15 Years or Over by Place of Work
894	ECYPOWINLF	In The Labour Force For Occupation	Household Population 15 Years or Over by Place of Work
895	ECYPOWEMP	Employed	Household Population 15 Years or Over by Place of Work
896 897	ECYPOWHOME ECYPOWOSCA	Worked At Home	Household Population 15 Years or Over by Place of Work Household Population 15 Years or Over by Place of Work
	ECYPOWNFIX	Worked Outside Canada No Fixed Workplace Address	Household Population 15 Years or Over by Place of Work
899	ECYPOWUSUL	Worked At Usual Place	Household Population 15 Years or Over by Place of Work
	ECYTRAHPL	Household Population 15 Years Or Over For Travel To Work	Household Pop. 15 Years or Over by Method of Travel to Work
901	ECYTRAALL	Employed Population With Usual Place Of Work And No Fixed Place Of Work	Household Pop. 15 Years or Over by Method of Travel to Work
902	ECYTRADRIV	Travel To Work By Car As Driver	Household Pop. 15 Years or Over by Method of Travel to Work
	ECYTRAPSGR	Travel To Work By Car As Passenger	Household Pop. 15 Years or Over by Method of Travel to Work
	ECYTRAPUBL	Travel To Work By Public Transit	Household Pop. 15 Years or Over by Method of Travel to Work
905	ECYTRAWALK	Travel To Work By Walked	Household Pop. 15 Years or Over by Method of Travel to Work
906	ECYTRABIKE	Travel To Work By Bicycle	Household Pop. 15 Years or Over by Method of Travel to Work
	ECYTRAOTHE	Travel To Work By Other Method	Household Pop. 15 Years or Over by Method of Travel to Work
908	ECYRELHPOP	Household Population For Religion	Household Population by Religion
909	ECYRELBUDD	Buddhist	Household Population by Religion
	ECYRELCHR	Christian	Household Population by Religion
911	ECYRELANGL	Anglican	Household Population by Religion
912	ECYRELCATH	Catholic	Household Population by Religion
	ECYRELUNIT ECYRELOCHR	United Church Other Christian	Household Population by Religion
914 915	ECYRELHIND	Hindu	Household Population by Religion Household Population by Religion
	ECYRELIEWI	Jewish	Household Population by Religion
917	ECYRELMUSL	Muslim	Household Population by Religion
	ECYRELSIKH	Sikh	Household Population by Religion
919	ECYRELOREL	Other Religions	Household Population by Religion
920	ECYRELNREL	No Religious Affiliation	Household Population by Religion
921	ECYVISHPOP	Household Population For Visible Minority	Household Population by Visible Minority Status
922	ECYVISVM	Visible Minority Total	Household Population by Visible Minority Status
923	ECYVISCHIN	Visible Minority Chinese	Household Population by Visible Minority Status
924	ECYVISSA	Visible Minority South Asian	Household Population by Visible Minority Status
925	ECYVISBLCK	Visible Minority Black	Household Population by Visible Minority Status
926	ECYVISFILI	Visible Minority Filipino	Household Population by Visible Minority Status
927	ECYVISLAM	Visible Minority Latin American	Household Population by Visible Minority Status
928	ECYVISSEA	Visible Minority Southeast Asian	Household Population by Visible Minority Status
	ECYVISARAB	Visible Minority Arab	Household Population by Visible Minority Status
930	ECYVISWA	Visible Minority West Asian	Household Population by Visible Minority Status
931 932	ECYVISKOR ECYVISJAPA	Visible Minority Korean	Household Population by Visible Minority Status
	ECYVISOVM	Visible Minority Japanese Visible Minority All Other Visible Minorities	Household Population by Visible Minority Status Household Population by Visible Minority Status
	ECYVISMVM	Visible Minority Multiple Visible Minorities  Visible Minority Multiple Visible Minorities	Household Population by Visible Minority Status
935	ECYVISNVM	Visible Minority Not A Visible Minority	Household Population by Visible Minority Status
936	ECYAIDHPOP	Household Population For Indigenous Identity	Household Population by Indigenous Identity
937	ECYAIDABO	Indigenous Identity	Household Population by Indigenous Identity
938	ECYAIDNABO	Non-Indigenous Identity	Household Population by Indigenous Identity
	ECYKNOHPOP	Household Population For Knowledge Of Official Language	Household Population by Knowledge of Official Language
940	ECYKNOENGL	English Only	Household Population by Knowledge of Official Language
941	ECYKNOFREN	French Only	Household Population by Knowledge of Official Language
942	ECYKNOENFR	English And French	Household Population by Knowledge of Official Language
943	ECYKNONEF	Neither English Nor French	Household Population by Knowledge of Official Language
944	ECYMOTHPOP	Household Population For Mother Tongue	Household Population by Mother Tongue
945	ECYMOTSING	Total Single Response	Household Population by Mother Tongue
946	ECYMOTENGL	English	Household Population by Mother Tongue
947	ECYMOTREN	French Total Non Official	Household Population by Mother Tongue
948	ECYMOTITAL	Total Non-Official	Household Population by Mother Tongue
949	ECYMOTITAL ECYMOTGERM	Italian   Gorman	Household Population by Mother Tongue
OFO		German Panjabi	Household Population by Mother Tongue  Household Population by Mother Tongue
950 951	ECVMOTD AND		Household Population by Mother Tongue  Household Population by Mother Tongue
951	ECYMOTPANJ ECYMOTCANT		
951 952	ECYMOTCANT	Cantonese Spanish	
951 952 953	ECYMOTCANT ECYMOTSPAN	Spanish	Household Population by Mother Tongue
951 952 953 954	ECYMOTCANT ECYMOTSPAN ECYMOTARAB	Spanish Arabic	Household Population by Mother Tongue Household Population by Mother Tongue
951 952 953 954 955	ECYMOTCANT ECYMOTSPAN	Spanish	Household Population by Mother Tongue Household Population by Mother Tongue Household Population by Mother Tongue
951 952 953 954	ECYMOTCANT ECYMOTSPAN ECYMOTARAB ECYMOTTAGA	Spanish Arabic Tagalog	Household Population by Mother Tongue Household Population by Mother Tongue
951 952 953 954 955 956	ECYMOTCANT ECYMOTSPAN ECYMOTARAB ECYMOTTAGA ECYMOTPORT	Spanish Arabic Tagalog Portuguese	Household Population by Mother Tongue Household Population by Mother Tongue Household Population by Mother Tongue Household Population by Mother Tongue
951 952 953 954 955 956 957	ECYMOTCANT ECYMOTSPAN ECYMOTARAB ECYMOTTAGA ECYMOTPORT ECYMOTPOLI	Spanish Arabic Tagalog Portuguese Polish	Household Population by Mother Tongue



	Variable	Description	Category
961	ECYMOTVIET	Vietnamese	Household Population by Mother Tongue
962	ECYMOTUKRA	Ukrainian	Household Population by Mother Tongue
963	ECYMOTPERS ECYMOTPHISS	Persian	Household Population by Mother Tongue
	ECYMOTRUSS ECYMOTDUTC	Russian Dutch	Household Population by Mother Tongue  Household Population by Mother Tongue
966	ECYMOTRORE	Korean	Household Population by Mother Tongue
967	ECYMOTGREE	Greek	Household Population by Mother Tongue
968	ECYMOTTAMI	Tamil	Household Population by Mother Tongue
969	ECYMOTGUJA	Gujarati	Household Population by Mother Tongue
	ECYMOTROMA	Romanian	Household Population by Mother Tongue
971	ECYMOTHIND	Hindi	Household Population by Mother Tongue
972	ECYMOTHUNG	Hungarian	Household Population by Mother Tongue
973	ECYMOTCROA	Croatian	Household Population by Mother Tongue
974	ECYMOTCREO	Creoles	Household Population by Mother Tongue
975	ECYMOTSERB	Serbian	Household Population by Mother Tongue
976	ECYMOTBENG	Bengali	Household Population by Mother Tongue
977	ECYMOTJAPA	Japanese	Household Population by Mother Tongue
978	ECYMOTTURK	Turkish	Household Population by Mother Tongue
979	ECYMOTCZEC	Czech	Household Population by Mother Tongue
980	ECYMOTSOMA	Somali	Household Population by Mother Tongue
981	ECYMOTABOR	Indigenous Languages	Household Population by Mother Tongue
982	ECYMOTOTHR	Other Languages	Household Population by Mother Tongue
983	ECYMOTMULT	Multiple Languages	Household Population by Mother Tongue
984	ECYMOTENFR	English & French	Household Population by Mother Tongue
985	ECYMOTENON	English & Non-Official	Household Population by Mother Tongue
986	ECYMOTFNON	French & Non-Official	Household Population by Mother Tongue
	ECYMOTEFNO	English & French & Non-Official	Household Population by Mother Tongue
988	ECYHOMHPOP	Household Population For Home Language	Household Population by Language Spoken Most Often At Home
989	ECYHOMSING	Single Responses	Household Population by Language Spoken Most Often At Home
990	ECYHOMENGL	English	Household Population by Language Spoken Most Often At Home
991	ECYHOMFREN	French	Household Population by Language Spoken Most Often At Home
992	ECYHOMNOFF	Non-Official Languages	Household Population by Language Spoken Most Often At Home
993	ECYHOMITAL	Italian	Household Population by Language Spoken Most Often At Home
994	ECYHOMGERM	German	Household Population by Language Spoken Most Often At Home
995	ECYHOMPANJ	Panjabi	Household Population by Language Spoken Most Often At Home
	ECYHOMCANT	Cantonese	Household Population by Language Spoken Most Often At Home
997	ECYHOMSPAN	Spanish	Household Population by Language Spoken Most Often At Home
998	ECYHOMARAB	Arabic	Household Population by Language Spoken Most Often At Home
999	ECYHOMTAGA	Tagalog	Household Population by Language Spoken Most Often At Home
	ECYHOMPORT	Portuguese	Household Population by Language Spoken Most Often At Home
	ECYHOMPOLI	Polish	Household Population by Language Spoken Most Often At Home
1002	ECYHOMMAND	Mandarin	Household Population by Language Spoken Most Often At Home
	ECYHOMCHIN	Chinese N.O.S	Household Population by Language Spoken Most Often At Home
	ECYHOMURDU	Urdu	Household Population by Language Spoken Most Often At Home
	ECYHOMVIET	Vietnamese	Household Population by Language Spoken Most Often At Home
	ECYHOMUKRA	Ukrainian Persian	Household Population by Language Spoken Most Often At Home
	ECYHOMPERS		Household Population by Language Spoken Most Often At Home
1008 1009	ECYHOMRUSS ECYHOMDUTC	Russian Dutch	Household Population by Language Spoken Most Often At Home Household Population by Language Spoken Most Often At Home
	ECYHOMKORE	Korean	
1010	ECYHOMGREE	Greek	Household Population by Language Spoken Most Often At Home Household Population by Language Spoken Most Often At Home
	ECYHOMTAMI	Tamil	Household Population by Language Spoken Most Often At Home
	ECYHOMGUJA	Gujarati	Household Population by Language Spoken Most Often At Home
		Romanian	
	ECYHOMROMA ECYHOMHIND	Hindi	Household Population by Language Spoken Most Often At Home Household Population by Language Spoken Most Often At Home
	ECYHOMHUNG	Hungarian	Household Population by Language Spoken Most Often At Home
	ECYHOMCROA	Croatian	Household Population by Language Spoken Most Often At Home
	ECYHOMCREO	Creoles	Household Population by Language Spoken Most Often At Home
	ECYHOMSERB	Serbian	Household Population by Language Spoken Most Often At Home
	ECYHOMBENG	Bengali	Household Population by Language Spoken Most Often At Home
1021	ECYHOMJAPA	Japanese	Household Population by Language Spoken Most Often At Home
	ECYHOMTURK	Turkish	Household Population by Language Spoken Most Often At Home
	ECYHOMCZEC	Czech	Household Population by Language Spoken Most Often At Home
	ECYHOMSOMA	Somali	Household Population by Language Spoken Most Often At Home
1025	ECYHOMABOR	Indigenous Languages	Household Population by Language Spoken Most Often At Home
	ECYHOMOTHR	Other Languages	Household Population by Language Spoken Most Often At Home
1027	ECYHOMMULT	Multiple Languages	Household Population by Language Spoken Most Often At Home
1028	ECYHOMENFR	English & French	Household Population by Language Spoken Most Often At Home
	ECYHOMENON	English & Non-Official	Household Population by Language Spoken Most Often At Home
1030	ECYHOMFNON	French & Non-Official	Household Population by Language Spoken Most Often At Home
1031	ECYHOMEFNO	English & French & Non-Official	Household Population by Language Spoken Most Often At Home
	ECYTIMHPOP	Total Household Population	Household Population by Total Immigrants and Place of Birth
	ECYTIMNI	Non-Immigrant	Household Population by Total Immigrants and Place of Birth
1034	ECYTIMNIIN	Non-Immigrant In Province Of Birth	Household Population by Total Immigrants and Place of Birth
	ECYTIMNIOS	Non-Immigrant Outside Province Of Birth	Household Population by Total Immigrants and Place of Birth
	ECYTIMIMGT	Total Immigrant	Household Population by Total Immigrants and Place of Birth
1037	ECYTIMAM	Americas	Household Population by Total Immigrants and Place of Birth
1038	ECYTIMNAM	North America	Household Population by Total Immigrants and Place of Birth
	ECYTIMUSA	United States	Household Population by Total Immigrants and Place of Birth
	ECYTIMONAM	Other North America	Household Population by Total Immigrants and Place of Birth



Oudou	Variable	Decembring	Catagory
	Variable ECYTIMCAM	Description  Central America	Category Household Population by Total Immigrants and Place of Birth
	ECYTIMICAMI ECYTIMELSA	El Salvador	Household Population by Total Immigrants and Place of Birth Household Population by Total Immigrants and Place of Birth
	ECYTIMELSA	Mexico	Household Population by Total Immigrants and Place of Birth
	ECYTIMOCAM	Other Central America	Household Population by Total Immigrants and Place of Birth
	ECYTIMCB	Caribbean And Bermuda	Household Population by Total Immigrants and Place of Birth
	ECYTIMCUBA	Cuba	Household Population by Total Immigrants and Place of Birth
-	ECYTIMHAIT	Haiti	Household Population by Total Immigrants and Place of Birth
1048	ECYTIMJAMA	Jamaica	Household Population by Total Immigrants and Place of Birth
1049	ECYTIMTRIN	Trinidad And Tobago	Household Population by Total Immigrants and Place of Birth
1050	ECYTIMOCB	Other Caribbean And Bermuda	Household Population by Total Immigrants and Place of Birth
1051	ECYTIMSAM	South America	Household Population by Total Immigrants and Place of Birth
	ECYTIMBRAZ	Brazil	Household Population by Total Immigrants and Place of Birth
	ECYTIMCHIL	Chile	Household Population by Total Immigrants and Place of Birth
	ECYTIMCOLO	Colombia	Household Population by Total Immigrants and Place of Birth
	ECYTIMGUYA	Guyana	Household Population by Total Immigrants and Place of Birth
	ECYTIMPERU ECYTIMPERU	Peru	Household Population by Total Immigrants and Place of Birth
	ECYTIMVENE	Venezuela Other Couth America	Household Population by Total Immigrants and Place of Birth
	ECYTIMOSAM	Other South America	Household Population by Total Immigrants and Place of Birth
	ECYTIMEU ECYTIMWEU	Europe Western Europe	Household Population by Total Immigrants and Place of Birth Household Population by Total Immigrants and Place of Birth
	ECYTIMFRAN	France	Household Population by Total Immigrants and Place of Birth
	ECYTIMGERM	Germany	Household Population by Total Immigrants and Place of Birth
	ECYTIMNETH	Netherlands	Household Population by Total Immigrants and Place of Birth
	ECYTIMOWEU	Other Western Europe	Household Population by Total Immigrants and Place of Birth
	ECYTIMEEU	Eastern Europe	Household Population by Total Immigrants and Place of Birth
	ECYTIMCZEC	Czech Republic	Household Population by Total Immigrants and Place of Birth
	ECYTIMHUNG	Hungary	Household Population by Total Immigrants and Place of Birth
	ECYTIMMOLD	Moldova	Household Population by Total Immigrants and Place of Birth
	ECYTIMPOLA	Poland	Household Population by Total Immigrants and Place of Birth
-	ECYTIMROMA	Romania	Household Population by Total Immigrants and Place of Birth
1071	ECYTIMRUSS	Russia	Household Population by Total Immigrants and Place of Birth
	ECYTIMUKRA	Ukraine	Household Population by Total Immigrants and Place of Birth
	ECYTIMOEEU	Other Eastern Europe	Household Population by Total Immigrants and Place of Birth
	ECYTIMNEU	Northern Europe	Household Population by Total Immigrants and Place of Birth
	ECYTIMUK	United Kingdom	Household Population by Total Immigrants and Place of Birth
	ECYTIMIREL	Ireland	Household Population by Total Immigrants and Place of Birth
	ECYTIMONEU	Other Northern Europe	Household Population by Total Immigrants and Place of Birth
	ECYTIMSEU	Southern Europe	Household Population by Total Immigrants and Place of Birth
	ECYTIMGREE ECYTIMITAL	Greece Italy	Household Population by Total Immigrants and Place of Birth
	ECYTIMITAL	Italy Portugal	Household Population by Total Immigrants and Place of Birth Household Population by Total Immigrants and Place of Birth
	ECYTIMPORT	Bosnia Herzegovina	Household Population by Total Immigrants and Place of Birth Household Population by Total Immigrants and Place of Birth
	ECYTIMCROA	Croatia	Household Population by Total Immigrants and Place of Birth
	ECYTIMSERB	Serbia	Household Population by Total Immigrants and Place of Birth
	ECYTIMOSEU	Other Southern Europe	Household Population by Total Immigrants and Place of Birth
	ECYTIMAF	Africa	Household Population by Total Immigrants and Place of Birth
-	ECYTIMWAF	Western Africa	Household Population by Total Immigrants and Place of Birth
1088	ECYTIMCOTE	Côte d'Ivoire	Household Population by Total Immigrants and Place of Birth
	ECYTIMGHAN	Ghana	Household Population by Total Immigrants and Place of Birth
1090	ECYTIMNIGE	Nigeria	Household Population by Total Immigrants and Place of Birth
1091	ECYTIMOWAF	Other Western Africa	Household Population by Total Immigrants and Place of Birth
	ECYTIMEAF	Eastern Africa	Household Population by Total Immigrants and Place of Birth
	ECYTIMERIT	Eritrea	Household Population by Total Immigrants and Place of Birth
	ECYTIMETHI	Ethiopia	Household Population by Total Immigrants and Place of Birth
	ECYTIMKENY	Kenya	Household Population by Total Immigrants and Place of Birth
	ECYTIMSOMA	Somalia	Household Population by Total Immigrants and Place of Birth
	ECYTIMTANZ	Tanzania	Household Population by Total Immigrants and Place of Birth
	ECYTIMOEAF	Other Eastern Africa	Household Population by Total Immigrants and Place of Birth Household Population by Total Immigrants and Place of Birth
	ECYTIMCAF ECYTIMCAME	Central Africa	
	ECYTIMCAME ECYTIMCONG	Cameroon Congo The Democratic Penublic of The	Household Population by Total Immigrants and Place of Birth Household Population by Total Immigrants and Place of Birth
	ECYTIMCONG	Congo, The Democratic Republic of The Other Central Africa	Household Population by Total Immigrants and Place of Birth Household Population by Total Immigrants and Place of Birth
-	ECYTIMICAFO	Northern Africa	Household Population by Total Immigrants and Place of Birth Household Population by Total Immigrants and Place of Birth
	ECYTIMALGE	Algeria	Household Population by Total Immigrants and Place of Birth
	ECYTIMEGYP	Egypt	Household Population by Total Immigrants and Place of Birth
	ECYTIMMORO	Morocco	Household Population by Total Immigrants and Place of Birth
	ECYTIMTUNI	Tunisia	Household Population by Total Immigrants and Place of Birth
	ECYTIMONAF	Other Northern Africa	Household Population by Total Immigrants and Place of Birth
	ECYTIMSAF	Southern Africa	Household Population by Total Immigrants and Place of Birth
	ECYTIMSAFR	South Africa	Household Population by Total Immigrants and Place of Birth
	ECYTIMOSAF	Other Southern Africa	Household Population by Total Immigrants and Place of Birth
	ECYTIMA	Asia	Household Population by Total Immigrants and Place of Birth
	ECYTIMWCA	West Central Asia And Middle East	Household Population by Total Immigrants and Place of Birth
1114	ECYTIMAFGH	Afghanistan	Household Population by Total Immigrants and Place of Birth
	ECYTIMIRAN	Iran	Household Population by Total Immigrants and Place of Birth
	ECYTIMIRAQ	Iraq	Household Population by Total Immigrants and Place of Birth
	ECYTIMISRA	Israel	Household Population by Total Immigrants and Place of Birth
1117 1118	ECYTIMISRA ECYTIMLEBA	Lebanon	Household Population by Total Immigrants and Place of Birth
1117 1118 1119	ECYTIMISRA		



Order	Variable	Description	Category
	ECYTIMTURK	Turkey	Household Population by Total Immigrants and Place of Birth
1122	ECYTIMUAE	United Arab Emirates	Household Population by Total Immigrants and Place of Birth
1123	ECYTIMOWCA	Other West Central Asia And Middle East	Household Population by Total Immigrants and Place of Birth
	ECYTIMEA	Eastern Asia	Household Population by Total Immigrants and Place of Birth
	ECYTIMCHIN ECYTIMHONG	China	Household Population by Total Immigrants and Place of Birth
1127	ECYTIMHONG	Hong Kong Japan	Household Population by Total Immigrants and Place of Birth Household Population by Total Immigrants and Place of Birth
	ECYTIMSKOR	South Korea	Household Population by Total Immigrants and Place of Birth
	ECYTIMTAIW	Taiwan	Household Population by Total Immigrants and Place of Birth
1130	ECYTIMOEA	Other Eastern Asia	Household Population by Total Immigrants and Place of Birth
	ECYTIMSEA	Southeast Asia	Household Population by Total Immigrants and Place of Birth
	ECYTIMCAMB	Cambodia	Household Population by Total Immigrants and Place of Birth
1133	ECYTIMMALA	Malaysia	Household Population by Total Immigrants and Place of Birth
1134	ECYTIMPHIL	Philippines	Household Population by Total Immigrants and Place of Birth
1135	ECYTIMVIET	Vietnam	Household Population by Total Immigrants and Place of Birth
1136	ECYTIMOSEA	Other Southeast Asia	Household Population by Total Immigrants and Place of Birth
1137	ECYTIMSA	Southern Asia	Household Population by Total Immigrants and Place of Birth
	ECYTIMBANG	Bangladesh	Household Population by Total Immigrants and Place of Birth
	ECYTIMINDI	India	Household Population by Total Immigrants and Place of Birth
1140	ECYTIMNEPA	Nepal	Household Population by Total Immigrants and Place of Birth
	ECYTIMPAKI	Pakistan	Household Population by Total Immigrants and Place of Birth
	ECYTIMSRI	Sri Lanka	Household Population by Total Immigrants and Place of Birth
	ECYTIMOSA	Other Southern Asia	Household Population by Total Immigrants and Place of Birth
	ECYTIMOCE ECYTIMAUSS	Oceania And Other Australia	Household Population by Total Immigrants and Place of Birth  Household Population by Total Immigrants and Place of Birth
1145	ECYTIMAUSS ECYTIMFIJI	Australia Fiji	Household Population by Total Immigrants and Place of Birth
	ECYTIMOOCE	Other Oceania And Other	Household Population by Total Immigrants and Place of Birth
	ECYTIMNPER	Non-Permanent Resident	Household Population by Total Immigrants and Place of Birth
	ECYRIMHPOP	Household Population For Recent Immigration By Place Of Birth	HHId. Pop. by Recent Immigrants (2017 - Pres.) and Place of Birth
	ECYRIMRIM	Total Recent Immigration	HHId. Pop. by Recent Immigrants (2017 - Pres.) and Place of Birth
1151	ECYRIMAM	Americas	HHId. Pop. by Recent Immigrants (2017 - Pres.) and Place of Birth
1152	ECYRIMNAM	North America	HHId. Pop. by Recent Immigrants (2017 - Pres.) and Place of Birth
1153	ECYRIMCAM	Central America	HHId. Pop. by Recent Immigrants (2017 - Pres.) and Place of Birth
1154	ECYRIMMEXI	Mexico	HHId. Pop. by Recent Immigrants (2017 - Pres.) and Place of Birth
	ECYRIMCAO	Other Central America	HHld. Pop. by Recent Immigrants (2017 - Pres.) and Place of Birth
	ECYRIMCB	Caribbean And Bermuda	HHld. Pop. by Recent Immigrants (2017 - Pres.) and Place of Birth
	ECYRIMCUBA	Cuba	HHld. Pop. by Recent Immigrants (2017 - Pres.) and Place of Birth
	ECYRIMHAIT	Haiti	HHId. Pop. by Recent Immigrants (2017 - Pres.) and Place of Birth
1159	ECYRIMJAMA	Jamaica City A LP	HHId. Pop. by Recent Immigrants (2017 - Pres.) and Place of Birth
	ECYRIMCBO	Other Caribbean And Bermuda	HHId. Pop. by Recent Immigrants (2017 - Pres.) and Place of Birth
1161 1162	ECYRIMSAM ECYRIMBRAZ	South America Brazil	HHId. Pop. by Recent Immigrants (2017 - Pres.) and Place of Birth
	ECYRIMCOLO	Colombia	HHld. Pop. by Recent Immigrants (2017 - Pres.) and Place of Birth HHld. Pop. by Recent Immigrants (2017 - Pres.) and Place of Birth
	ECYRIMVENE	Venezuela	HHId. Pop. by Recent Immigrants (2017 - Pres.) and Place of Birth
	ECYRIMSAO	Other South America	HHId. Pop. by Recent Immigrants (2017 - Pres.) and Place of Birth
1166	ECYRIMEU	Europe	HHId. Pop. by Recent Immigrants (2017 - Pres.) and Place of Birth
	ECYRIMWEU	Western Europe	HHId. Pop. by Recent Immigrants (2017 - Pres.) and Place of Birth
	ECYRIMFRAN	France	HHId. Pop. by Recent Immigrants (2017 - Pres.) and Place of Birth
1169	ECYRIMGERM	Germany	HHId. Pop. by Recent Immigrants (2017 - Pres.) and Place of Birth
1170	ECYRIMWEO	Other Western Europe	HHId. Pop. by Recent Immigrants (2017 - Pres.) and Place of Birth
1171	ECYRIMEEU	Eastern Europe	HHId. Pop. by Recent Immigrants (2017 - Pres.) and Place of Birth
1172	ECYRIMMOLD	Moldova	HHld. Pop. by Recent Immigrants (2017 - Pres.) and Place of Birth
1173	ECYRIMPOLA	Poland	HHId. Pop. by Recent Immigrants (2017 - Pres.) and Place of Birth
	ECYRIMROMA	Romania	HHId. Pop. by Recent Immigrants (2017 - Pres.) and Place of Birth
	ECYRIMRUSS	Russian Federation	HHld. Pop. by Recent Immigrants (2017 - Pres.) and Place of Birth
	ECYRIMUKRA	Ukraine	HHId. Pop. by Recent Immigrants (2017 - Pres.) and Place of Birth
	ECYRIMEEO	Other Eastern Europe	HHId. Pop. by Recent Immigrants (2017 - Pres.) and Place of Birth
	ECYRIMNEU ECYRIMIUK	Northern Europe	HHId. Pop. by Recent Immigrants (2017 - Pres.) and Place of Birth
	ECYRIMUK ECYRIMNEO	United Kingdom Other Northern Europe	HHld. Pop. by Recent Immigrants (2017 - Pres.) and Place of Birth HHld. Pop. by Recent Immigrants (2017 - Pres.) and Place of Birth
	ECYRIMINEO	Southern Europe	HHId. Pop. by Recent Immigrants (2017 - Pres.) and Place of Birth HHId. Pop. by Recent Immigrants (2017 - Pres.) and Place of Birth
	ECYRIMAF	Africa	HHId. Pop. by Recent Immigrants (2017 - Pres.) and Place of Birth
	ECYRIMWAF	Western Africa	HHId. Pop. by Recent Immigrants (2017 - Pres.) and Place of Birth
	ECYRIMCOTE	Côte d'Ivoire	HHId. Pop. by Recent Immigrants (2017 - Pres.) and Place of Birth
	ECYRIMNIGE	Nigeria	HHId. Pop. by Recent Immigrants (2017 - Pres.) and Place of Birth
	ECYRIMWAFO	Other Western Africa	HHId. Pop. by Recent Immigrants (2017 - Pres.) and Place of Birth
	ECYRIMEAF	Eastern Africa	HHld. Pop. by Recent Immigrants (2017 - Pres.) and Place of Birth
	ECYRIMERIT	Eritrea	HHld. Pop. by Recent Immigrants (2017 - Pres.) and Place of Birth
1189	ECYRIMETHI	Ethiopia	HHId. Pop. by Recent Immigrants (2017 - Pres.) and Place of Birth
	ECYRIMKENY	Kenya	HHld. Pop. by Recent Immigrants (2017 - Pres.) and Place of Birth
	ECYRIMSOMA	Somalia	HHld. Pop. by Recent Immigrants (2017 - Pres.) and Place of Birth
	ECYRIMEAFO	Other Eastern Africa	HHld. Pop. by Recent Immigrants (2017 - Pres.) and Place of Birth
	ECYRIMCAF	Central Africa	HHId. Pop. by Recent Immigrants (2017 - Pres.) and Place of Birth
	ECYRIMNAF	Northern Africa	HHId. Pop. by Recent Immigrants (2017 - Pres.) and Place of Birth
	ECYRIMALGE	Algeria	HHId. Pop. by Recent Immigrants (2017 - Pres.) and Place of Birth
	ECYRIMEGYP	Egypt	HHId. Pop. by Recent Immigrants (2017 - Pres.) and Place of Birth
	ECYRIMMORO	Morocco	HHId. Pop. by Recent Immigrants (2017 - Pres.) and Place of Birth
	ECYRIMTUNI	Tunisia	HHId. Pop. by Recent Immigrants (2017 - Pres.) and Place of Birth
	ECYRIMNAFO	Other Northern Africa	HHId. Pop. by Recent Immigrants (2017 - Pres.) and Place of Birth
1200	ECYRIMSAF	Southern Africa	HHld. Pop. by Recent Immigrants (2017 - Pres.) and Place of Birth



	Variable	Description	Category
-	ECYRIMA ECYRIMWCM	Asia West Central Asia And Middle East	HHId. Pop. by Recent Immigrants (2017 - Pres.) and Place of Birth HHId. Pop. by Recent Immigrants (2017 - Pres.) and Place of Birth
	ECYRIMAFGH	Afghanistan	HHld. Pop. by Recent Immigrants (2017 - Pres.) and Place of Birth
	ECYRIMIRAN	Iran	HHId. Pop. by Recent Immigrants (2017 - Pres.) and Place of Birth
1205	ECYRIMIRAQ	Iraq	HHId. Pop. by Recent Immigrants (2017 - Pres.) and Place of Birth
	ECYRIMISRA	Israel	HHld. Pop. by Recent Immigrants (2017 - Pres.) and Place of Birth
	ECYRIMLEBA	Lebanon	HHId. Pop. by Recent Immigrants (2017 - Pres.) and Place of Birth
	ECYRIMSAUD ECYRIMASYRI	Saudi Arabia	HHId. Pop. by Recent Immigrants (2017 - Pres.) and Place of Birth
	ECYRIMSYRI ECYRIMTURK	Syria Turkey	HHId. Pop. by Recent Immigrants (2017 - Pres.) and Place of Birth HHId. Pop. by Recent Immigrants (2017 - Pres.) and Place of Birth
	ECYRIMUAE	United Arab Emirates	HHld. Pop. by Recent Immigrants (2017 - Pres.) and Place of Birth
	ECYRIMWCMO	Other West Central Asia And Middle East	HHld. Pop. by Recent Immigrants (2017 - Pres.) and Place of Birth
1213	ECYRIMEA	Eastern Asia	HHId. Pop. by Recent Immigrants (2017 - Pres.) and Place of Birth
	ECYRIMCHIN	China	HHId. Pop. by Recent Immigrants (2017 - Pres.) and Place of Birth
	ECYRIMHONG	Hong Kong Special Administrative Region	HHId. Pop. by Recent Immigrants (2017 - Pres.) and Place of Birth
	ECYRIMJAPA ECYRIMSKOR	Japan South Korea	HHId. Pop. by Recent Immigrants (2017 - Pres.) and Place of Birth HHId. Pop. by Recent Immigrants (2017 - Pres.) and Place of Birth
	ECYRIMEAO	Other Eastern Asia	HHld. Pop. by Recent Immigrants (2017 - Pres.) and Place of Birth
	ECYRIMSEA	Southeast Asia	HHId. Pop. by Recent Immigrants (2017 - Pres.) and Place of Birth
1220	ECYRIMPHIL	Philippines	HHld. Pop. by Recent Immigrants (2017 - Pres.) and Place of Birth
1221	ECYRIMVIET	Viet Nam	HHId. Pop. by Recent Immigrants (2017 - Pres.) and Place of Birth
	ECYRIMSEAO	Other Southeast Asia	HHld. Pop. by Recent Immigrants (2017 - Pres.) and Place of Birth
	ECYRIMSAS ECYRIMARANG	Southern Asia	HHId. Pop. by Recent Immigrants (2017 - Pres.) and Place of Birth
	ECYRIMBANG ECYRIMINDI	Bangladesh	HHId. Pop. by Recent Immigrants (2017 - Pres.) and Place of Birth
	ECYRIMINDI ECYRIMNEPA	India Nepal	HHId. Pop. by Recent Immigrants (2017 - Pres.) and Place of Birth HHId. Pop. by Recent Immigrants (2017 - Pres.) and Place of Birth
	ECYRIMPAKI	Pakistan	HHld. Pop. by Recent Immigrants (2017 - Pres.) and Place of Birth
	ECYRIMSRI	Sri Lanka	HHld. Pop. by Recent Immigrants (2017 - Pres.) and Place of Birth
1229	ECYRIMSASO	Other Southern Asia	HHId. Pop. by Recent Immigrants (2017 - Pres.) and Place of Birth
	ECYRIMOCE	Oceania and Other	HHld. Pop. by Recent Immigrants (2017 - Pres.) and Place of Birth
	ECYRIMAUSS	Australia	HHId. Pop. by Recent Immigrants (2017 - Pres.) and Place of Birth
	ECYRIMOCEO ECYPIMHPOP	Other Oceania And Other	HHId. Pop. by Recent Immigrants (2017 - Pres.) and Place of Birth
	ECYPIMIHPOP ECYPIMNI	Household Population For Period Of Immigration  Non-Immigrants	Household Population by Period of Immigration  Household Population by Period of Immigration
	ECYPIMIM	Immigrants	Household Population by Period of Immigration
	ECYPIMP01	Before 2001	Household Population by Period of Immigration
1237	ECYPIM0105	2001 To 2005	Household Population by Period of Immigration
	ECYPIM0610	2006 To 2010	Household Population by Period of Immigration
	ECYPIM1116	2011 To 2016	Household Population by Period of Immigration
	ECYPIM17CY	2017 To Present	Household Population by Period of Immigration
	ECYPIMNPER ECYAIMHPOP	Non-Permanent Residents Household Population By Age At Immigration	Household Population by Period of Immigration  Household Population by Age at Immigration
	ECYAIMNI	Non-Immigrants	Household Population by Age at Immigration
	ECYAIMIM	Immigrants	Household Population by Age at Immigration
1245	ECYAIM_0_5	Under 5 Years	Household Population by Age at Immigration
	ECYAIM_514	5 To 14 Years	Household Population by Age at Immigration
	ECYAIM1524	15 To 24 Years	Household Population by Age at Immigration
	ECYAIM2544 ECYAIM45P	25 To 44 Years 45 Years And Over	Household Population by Age at Immigration
	ECYAIMNPER	Non-Permanent Residents	Household Population by Age at Immigration Household Population by Age at Immigration
	ECYGENHPOP	Household Population For Generation Status	Household Population by Generation Status
	ECYGEN1GEN	First Generation	Household Population by Generation Status
1253	ECYGEN2GEN	Second Generation	Household Population by Generation Status
	ECYGEN3GEN		Household Population by Generation Status
	ECYTCACIT	Household Population For Citizenship	Household Population by Citizenship
	ECYTCACIT ECYTCA_U18	Total Canadian Citizens Citizens Under 18	Household Population by Citizenship Household Population by Citizenship
-	ECYTCA_018	Citizens 18 Or Older	Household Population by Citizenship
	ECYNCANCIT	Total Non-Citizens	Household Population by Citizenship
-	ECYNCA_U18	Non-Citizens Under 18	Household Population by Citizenship
	ECYNCA_18P	Non-Citizens 18 Or Older	Household Population by Citizenship
	P3YBASPOP	Total Population	Basics
	P3YBASHHD	Total Households	Basics
	P3YBASHPOP	Total Household Population Total Regulation 12 Year Or Over	Basics
	P3YBAS12P P3YBAS15P	Total Population 12 Year Or Over Total Population 15 Years Or Over	Basics Basics
	P3YBAS18P	Total Population 18 Years Or Over	Basics
	P3YBAS19P	Total Population 19 Years Or Over	Basics
-	P3YBAS12HP	Total Household Population 12 Years Or Over	Basics
	P3YBAS15HP	Total Household Population 15 Years Or Over	Basics
	P3YBAS18HP	Total Household Population 18 Years Or Over	Basics
-	P3YBAS19HP	Total Household Population 19 Years Or Over	Basics
	P3YBASTNGH P3YBASADUH	Total Household Population 12 To 17 Total Household Population 25 To 64	Basics Basics
	P3YBASCF	Total Census Families	Basics
$\overline{}$	P3YBASCFH	Total Census Family Households	Basics
	P3YBASKID	Total Children Living In Households (Children At Home)	Basics
	P3YBASLF	Total Household Population 15 Years Or Over In The Labour Force	Basics
_	P3YPTAPOP	Total Population	Total Population by Age
1280	P3YPTA_0_4	Total 0 To 4	Total Population by Age



Column				
Total St. Do.   Total St. Do.			•	
1925   PSYTMAND	1281	P3YPTA_5_9	Total 5 To 9	Total Population by Age
Test				
1955   PSPTA2512   Stock 22 To 25				
1865   PSPT 100914				
1985   PSPFMASSE   Table 16 to 69   Table Population by Age				
1985   PSY MONOPO   Total of to 89   Final Psychiatric by Age				
1975   PSYTMONIA   Total for 10 to 10				
1971   1977-19559   700   1970   19				
1922   PSP MINOR				
1935   PSYTMONE   Total PS 10-99   Total Psychiatron by Age				
1925   1977-2079   Total 7 To 79   Total Page 2 Total 7 To 79   Total Page 2 Total 7 To 79   Total Page 2 Total 7 To 79   Total Page 3 Total 7 Total				
1955   1970/1979   Total Population by Age   Total Population by Age				
1365   PSYTMONES   Total 80 to 88   Total Population by Age				
1995   PAPPIANDED   Medican Age of Clast Projustion   Total Projust son to Yege				
1999   March	1297	P3YPTA85P	Total 85 Or Older	Total Population by Age
1906   PRIVAMA_S   0	1298	P3YPTAAVG	Average Age Of Total Population	Total Population by Age
1909   1979-100   19	1299	P3YPTAMED	Median Age Of Total Population	Total Population by Age
1902   1979MA.5   5	1300	P3YPMAPOP	Males	Male Population by Age
1989   PSPMAND14	1301	P3YPMA_0_4		
Male Population by Age				
1955   39PMA0224   Males 2010 24				
Male 2				
1307   3979MA0034   Males 30 To 34				
1986   979FMAN   Male   95 To 39				
1309   39YMAM044   Male 49 To 44   Male 50 To 54   Male 79 Data 1 Male 50 To 54   Male 79 Data 1 Male 50 To 54   Male 50 To 74   Male 50 To 75   Male 50 To 75   Male 50 To 75   Male 50 To 76   Male 50 To				1 9
1310   3979MASS   Male 45 To 46   Male Population by Age				
1311   3979MASD54   Males 90 To 54   Male Population by Age				
1312   3978MASS59   Males SS 10 59   Male SS 10 59   Male SS 10 59   Male SS 10 50   Male SS 10 70 70   Male S				
1313   3979MA0664   Males 07 to 64   Male Population by Age				, , ,
1314   1979WA6569				
1315   93YMAN/379   Male 70 To 74   Male Population by Age				
1312   PSPMARASS   Males St To 84   Male Population by Age				1 9
1318   P3PYMAMSD   Nate & SD C Older	1316	P3YPMA7579	Males 75 To 79	Male Population by Age
1320   P3PPMANDE   Media rage   Male Population   Male Population by Age	1317	P3YPMA8084	Males 80 To 84	Male Population by Age
13222   P3YPEADP	1318	P3YPMA85P	Males 85 Or Older	Male Population by Age
PayPEAPOP   Female S   Female Population by Age	1319	P3YPMAAVG	Average Age Of Male Population	Male Population by Age
1322   P3YPFA 5 9				
1324   P3PYFA5 5 9   Females 5 To 9   Female Population by Age     1324   P3PYFA5101				
1325   P3YPFA1519   Females 15 To 19   Female Opulation by Age				
1326   P3YPFA2024   Females 20 To 24   Female Population by Age				
PayPFA2024   Females 20 To 24   Females 20 To 24   Females 20 To 24   Female Population by Age				
PayPFA3529				
1328   237FA3034   Females 30 To 34   Females 20 To 39   Female Population by Age				, , ,
1320   93°PFA3539   Females 35 To 39   Females 45 To 44   Female Population by Age     1331   P3°PFA4549   Females 45 To 49   Females 50 To 54   Females 50 To 54   Females 50 To 59   Females 55 To 59   Females 55 To 59   Females 55 To 59   Females 55 To 59   Females 50 To 64   Females 69 To 64   Females 69 To 64   Females 69 To 69   Females 70 To 74   Females 70 To 79   Females 70 To 79   Females 85 To 79   Females 85 To 84   Females 80 To 84				
1331   1334   1344-49   Females 40 To 44   Females 45 To 49   Female Population by Age     1332   P3YPFA5554   Females 55 To 59   Females 55 To 59   Female Population by Age     1332   P3YPFA5559   Females 55 To 59   Females 55 To 59   Female Population by Age     1333   P3YPFA5559   Females 55 To 59   Females 65 To 64   Female Population by Age     1336   P3YPFA5664   Females 65 To 69   Females 65 To 69   Females 65 To 69   Females 70 To 74   Female Population by Age     1336   P3YPFA5579   Females 75 To 79   Females 70 To 74   Female Population by Age     1337   P3YPFA5779   Females 75 To 79   Females Population by Age     1338   P3YPFA559   Females 80 To 84   Females Population by Age     1339   P3YPFA559   Females 80 To 84   Females Population by Age     1339   P3YPFA559   Females 85 Or Older   Female Population by Age     1340   P3YPFA579   Females 85 Or Older   Females Population by Age     1341   P3YPFA59   Females 80 To 84   Females 80 To 84   Females 80 To 84     1341   P3YPFA59   Females 80 To 84   Females 80 To 84   Females 80 To 84     1342   P3YPFA59   Females 80 To 84   Females 80 To 84   Females 80 To 84     1343   P3YPFA59   Females 80 To 84   Females 80 To 84   Females 80 To 84     1344   P3YPFA59   Females 80 To 84   Females 80 To 84   Females 80 To 84     1345   P3YPFA59   Females 80 To 84   Females 80 To 84   Females 80 To 84     1346   P3YPFA50   Females 80 To 84   Females 80 To 84   Females 80 To 84     1347   P3YPFA50   Females 80 To 84   Females 80 To 84   Females 80 To 84     1348   P3YPFA50   Females 80 To 84   Females 80 To 84   Females 80 To 84     1349   P3YPFA50   Females 80 To 84   Females 80 To 84   Females 80 To 84     1340   P3YPFA50   Females 80 To 84   Females 80 To 84   Females 80 To 84     1340   P3YPFA50   Females 70 To 84   Females 70 To 84   Females 70 To 84     1341   P3YPFA50   Females 70 To 84   Fe				
1331   33YPFAA559				
1332   339FASD54   Females 50 To 54   Females 50 To 54   Female Population by Age     1334   P39FPA6569   Females 65 To 64   Female Population by Age     1335   P39FPA6569   Females 65 To 69   Female Population by Age     1336   P39FPA67074   Females 67 To 74   Female Population by Age     1337   P39FA7074   Females 70 To 74   Female Population by Age     1338   P39FPA7074   Females 75 To 79   Females Population by Age     1338   P39FPA8084   Females 80 To 84   Female Population by Age     1339   P39FPA8084   Females 80 To 84   Female Population by Age     1330   P39FPA8084   Females 80 To 84   Female Population by Age     1340   P39FPA8084   Females 80 To 84   Female Population by Age     1341   P39FPA8084   Females 80 To 84   Female Population by Age     1342   P39FPA8084   Females 80 To 84   Female Population by Age     1343   P39FPA8084   Females 80 To 84   Females Population by Age     1340   P39FPA8084   Females Population by Age     1341   P39FPA8084   Females Population by Age     1342   P39FPA8084   Females Population by Age     1343   P39FPA8084   Females Population by Age     1344   P39FPA8084   Females Population by Age     1345   P39FPA8084   Females Population by Age     1346   P39FPA8084   Females Population by Age     1347   P39FPA8084   Females Population by Age     1348   P39FPA8084   Females Population by Age     1349   P39FPA8084   Females Population by Age     1350   P39FPA8084   Females Population b				, , ,
1334   P3YPFA6569   Females 55 To 59   Females 60 To 64   Female Population by Age     1334   P3YPFA6569   Females 60 To 64   Female Population by Age     1335   P3YPFA6569   Females 60 To 64   Female Population by Age     1336   P3YPFA7074   Females 70 To 74   Female Population by Age     1337   P3YPFA7579   Females 75 To 79   Female Population by Age     1338   P3YPFA8084   Females 80 To 84   Female Population by Age     1339   P3YPFA8084   Females 85 Or Older   Female Population by Age     1330   P3YPFA80759   Females 85 Or Older   Female Population by Age     1330   P3YPFA80759   Females 85 Or Older   Female Population by Age     1340   P3YPFA80759   Females 85 Or Older   Female Population by Age     1341   P3YPFA80759   Females 85 Or Older   Female Population by Age     1342   P3YPFA80759   Females 85 Or Older   Female Population by Age     1343   P3YPFA80759   Females 85 Or Older   Female Population by Age     1344   P3YPFA80759   Females 85 Or Older   Female Population by Age     1345   P3YPFA80759   Females 85 Or Older   Female Population by Age     1346   P3YPFA80759   Household Population Older Population Did				
1334   P3YPFA6064   Females 60 To 64   Females 60 To 69   Female Population by Age				
Female Population by Age   Female S To 69   Female S To 69   Female Population by Age   Female Popul				
P3YPFA7579   Females 75 To 79   Females 80 To 84   Female Population by Age				
PayPFA8084   Females 80 To 84   Females 80 To 84   Females 85 Or Older   Female Population by Age	1336	P3YPFA7074	Females 70 To 74	Female Population by Age
1339   P3YPFA85P   Female 85 Or Older   Female Population by Age     1340   P3YPFANG   Average Age Of Female Population   Female Population by Age     1341   P3YPFANGE   Median Age Of Female Population   Female Population by Age     1342   P3YHTAPOP   Household Population   Total Household Population by Age     1343   P3YHTA 0 4   Household Population 0 To 4   Total Household Population by Age     1344   P3YHTA 5 9   Household Population 10 To 14   Total Household Population by Age     1345   P3YHTA1014   Household Population 10 To 14   Total Household Population by Age     1346   P3YHTA1519   Household Population 15 To 19   Total Household Population by Age     1347   P3YHTA2519   Household Population 25 To 29   Total Household Population by Age     1348   P3YHTA2529   Household Population 25 To 29   Total Household Population by Age     1349   P3YHTA3034   Household Population 30 To 34   Total Household Population by Age     1350   P3YHTA3034   Household Population 35 To 39   Total Household Population by Age     1351   P3YHTA4044   Household Population 40 To 44   Total Household Population by Age     1352   P3YHTA4549   Household Population 50 To 54   Total Household Population by Age     1353   P3YHTA5559   Household Population 50 To 54   Total Household Population by Age     1354   P3YHTA5559   Household Population 50 To 54   Total Household Population by Age     1355   P3YHTA5559   Household Population 60 To 64   Total Household Population by Age     1356   P3YHTA5569   Household Population 60 To 64   Total Household Population by Age     1357   P3YHTA5599   Household Population 60 To 64   Total Household Population by Age     1358   P3YHTA5599   Household Population 70 To 74   Total Household Population by Age     1359   P3YHTA5084   Household Population 70 To 74   Total Household Population by Age     1359   P3YHTA5094   Household Population 70 To 74   Total Household Population by Age     1359   P3YHTA5094   Household Population 70 To 74   Total Household Population by Age     1359   P3YHTA5094   Hou				
P3YPFAN/G   Average Age Of Female Population   Female Population by Age				
PayPFAMED   Median Age Of Female Population   Female Population by Age				
1342   P3YHTADOP   Household Population OT o 4   Total Household Population by Age     1343   P3YHTA_D_9   Household Population OT o 4   Total Household Population by Age     1344   P3YHTA_D_9   Household Population To 19   Total Household Population by Age     1345   P3YHTA1014   Household Population 10 To 14   Total Household Population by Age     1346   P3YHTA1519   Household Population 15 To 19   Total Household Population by Age     1347   P3YHTA2024   Household Population 20 To 24   Total Household Population by Age     1348   P3YHTA2529   Household Population 25 To 29   Total Household Population by Age     1349   P3YHTA3034   Household Population 30 To 34   Total Household Population by Age     1350   P3YHTA3539   Household Population 35 To 39   Total Household Population by Age     1351   P3YHTA4044   Household Population 40 To 44   Total Household Population by Age     1352   P3YHTA4549   Household Population 45 To 49   Total Household Population by Age     1353   P3YHTA5054   Household Population 55 To 59   Total Household Population by Age     1354   P3YHTA5559   Household Population 55 To 59   Total Household Population by Age     1355   P3YHTA6064   Household Population 60 To 64   Total Household Population by Age     1356   P3YHTA6064   Household Population 60 To 64   Total Household Population by Age     1357   P3YHTA7579   Household Population 75 To 79   Total Household Population by Age     1359   P3YHTA8084   Household Population 75 To 79   Total Household Population by Age     1359   P3YHTA8084   Household Population 75 To 79   Total Household Population by Age     1359   P3YHTA8084   Household Population 80 To 84   Total Household Population by Age     1359   P3YHTA8084   Household Population 80 To 84   Total Household Population by Age     1359   P3YHTA8084   Household Population 80 To 84   Total Household Population 90 Total Household Popu				
1343   P3YHTA 0 4   Household Population 0 To 4   Total Household Population by Age     1344   P3YHTA_5_9   Household Population 5 To 9   Total Household Population by Age     1345   P3YHTA1014   Household Population 10 To 14   Total Household Population by Age     1346   P3YHTA1519   Household Population 15 To 19   Total Household Population by Age     1347   P3YHTA2024   Household Population 25 To 29   Total Household Population by Age     1348   P3YHTA2529   Household Population 25 To 29   Total Household Population by Age     1349   P3YHTA3034   Household Population 35 To 39   Total Household Population by Age     1350   P3YHTA3539   Household Population 40 To 44   Total Household Population by Age     1351   P3YHTA4044   Household Population 45 To 49   Total Household Population by Age     1352   P3YHTA5554   Household Population 50 To 54   Total Household Population by Age     1353   P3YHTA5559   Household Population 50 To 54   Total Household Population by Age     1354   P3YHTA6664   Household Population 60 To 64   Total Household Population by Age     1355   P3YHTA6669   Household Population 67 To 69   Total Household Population by Age     1356   P3YHTA6569   Household Population 70 To 74   Total Household Population by Age     1357   P3YHTA7779   Household Population 75 To 79   Total Household Population by Age     1359   P3YHTA8084   Household Population 80 To 84   Total Household Population by Age     1359   P3YHTA8084   Household Population 75 To 79   Total Household Population by Age     1359   P3YHTA8084   Household Population 80 To 84   Total Household Population by Age     1359   P3YHTA8084   Household Population 80 To 84   Total Household Population by Age     1359   P3YHTA8084   Household Population 80 To 84   Total Household Population by Age     1350   P3YHTA8084   Household Population 90 Total Household Population 90 Age     1350   P3YHTA8084   Household Population 90 Total Household Population 90 Age     1350   P3YHTA8084   Household Population 90 Total Household Population 90 Age     13				
1344 P3YHTA_5_9 Household Population 5 To 9  1345 P3YHTA1014 Household Population 10 To 14  1346 P3YHTA1519 Household Population 15 To 19  1347 P3YHTA2519 Household Population 20 To 24  1348 P3YHTA2529 Household Population 20 To 24  1349 P3YHTA3034 Household Population 30 To 34  1350 P3YHTA3034 Household Population 35 To 39  1351 P3YHTA3539 Household Population 35 To 39  1351 P3YHTA45359 Household Population 40 To 44  1352 P3YHTA4044 Household Population 40 To 44  1353 P3YHTA4504 Household Population 50 To 54  1353 P3YHTA5559 Household Population 55 To 59  1354 P3YHTA5559 Household Population 55 To 59  1355 P3YHTA6064 Household Population 60 To 64  1356 P3YHTA6569 Household Population 60 To 64  1357 P3YHTA7779 Household Population 70 To 74  1358 P3YHTA7579 Household Population 70 To 74  1359 P3YHTA7579 Household Population 70 To 84  1350 P3YHTA7579 Household Population 70 To 74  1351 P3YHTA8084 Household Population 70 To 84  1352 P3YHTA8084 Household Population 70 To 84  1353 P3YHTA7579 Household Population 70 To 74  1358 P3YHTA7579 Household Population 70 To 74  1359 P3YHTA8084 Household Population 70 To 84  1359 P3YHTA8084 Household Population 70 To 84  1359 P3YHTA8084 Household Population 70 To 84  1350 P3YHTA8084 Household Population 70 To 84  1351 P3YHTA8084 Household Population 70 To 84  1352 P3YHTA8084 Household Population 70 To 84  1353 P3YHTA8084 Household Population 70 To 84  1354 P3YHTA8084 Household Population 70 To 84  1355 P3YHTA8084 Household Population 70 To 84  1356 P3YHTA8084 Household Population 70 To 74  1357 P3YHTA8084 Household Population 70 To 74  1358 P3YHTA8084 Household Population 70 To 84  1359 P3YHTA8084 Household Population 70 To 84				
1345   P3YHTA1014   Household Population 10 To 14   Total Household Population by Age     1346   P3YHTA1519   Household Population 15 To 19   Total Household Population by Age     1347   P3YHTA2024   Household Population 20 To 24   Total Household Population by Age     1348   P3YHTA2529   Household Population 25 To 29   Total Household Population by Age     1349   P3YHTA3034   Household Population 30 To 34   Total Household Population by Age     1350   P3YHTA3539   Household Population 35 To 39   Total Household Population by Age     1351   P3YHTA4044   Household Population 40 To 44   Total Household Population by Age     1352   P3YHTA4549   Household Population 45 To 49   Total Household Population by Age     1353   P3YHTA5054   Household Population 50 To 54   Total Household Population by Age     1354   P3YHTA5559   Household Population 55 To 59   Total Household Population by Age     1355   P3YHTA6064   Household Population 60 To 64   Total Household Population by Age     1356   P3YHTA6069   Household Population 65 To 69   Total Household Population by Age     1357   P3YHTA7074   Household Population 70 To 74   Total Household Population by Age     1358   P3YHTA7579   Household Population 70 To 74   Total Household Population by Age     1359   P3YHTA7079   Household Population 70 To 74   Total Household Population by Age     1359   P3YHTA8084   Household Population 80 To 84   Total Household Population by Age     1359   P3YHTA8084   Household Population 80 To 84   Total Household Population by Age     1359   P3YHTA8084   Household Population 80 To 84   Total Household Population by Age     1359   P3YHTA8084   Household Population 80 To 84   Total Household Population by Age     1350   Total Household Population 90 Total Household Population 90 Age     1350   P3YHTA8084   Household Population 80 To 84   Total Household Population 90 Age     1350   P3YHTA8084   Household Population 80 To 84   Total Household Population 90 Age     1350   P3YHTA8084   Household Population 80 To 84   Total Household Population				
1346 P3YHTA1519 Household Population 15 To 19 Total Household Population by Age 1347 P3YHTA2024 Household Population 20 To 24 Total Household Population by Age 1348 P3YHTA2529 Household Population 25 To 29 Total Household Population by Age 1349 P3YHTA3034 Household Population 30 To 34 Total Household Population by Age 1350 P3YHTA3539 Household Population 35 To 39 Total Household Population by Age 1351 P3YHTA4044 Household Population 40 To 44 Total Household Population by Age 1352 P3YHTA4549 Household Population 45 To 49 Total Household Population by Age 1353 P3YHTA5054 Household Population 50 To 54 Total Household Population by Age 1354 P3YHTA5559 Household Population 55 To 59 Total Household Population by Age 1355 P3YHTA6064 Household Population 60 To 64 Total Household Population by Age 1356 P3YHTA6569 Household Population 65 To 69 Total Household Population by Age 1358 P3YHTA7579 Household Population 70 To 74 Total Household Population by Age 1359 P3YHTA5084 Household Population 70 To 74 Total Household Population by Age 1359 P3YHTA6084 Household Population 70 To 74 Total Household Population by Age 1359 P3YHTA8084 Household Population 80 To 84 Total Household Population by Age				
1347   P3YHTA2024   Household Population 20 To 24   Total Household Population by Age     1348   P3YHTA2529   Household Population 25 To 29   Total Household Population by Age     1349   P3YHTA3034   Household Population 30 To 34   Total Household Population by Age     1350   P3YHTA3539   Household Population 35 To 39   Total Household Population by Age     1351   P3YHTA4044   Household Population 40 To 44   Total Household Population by Age     1352   P3YHTA4549   Household Population 45 To 49   Total Household Population by Age     1353   P3YHTA5054   Household Population 50 To 54   Total Household Population by Age     1354   P3YHTA5559   Household Population 55 To 59   Total Household Population by Age     1355   P3YHTA6064   Household Population 60 To 64   Total Household Population by Age     1357   P3YHTA6569   Household Population 67 To 69   Total Household Population by Age     1358   P3YHTA7579   Household Population 75 To 79   Total Household Population by Age     1359   P3YHTA8084   Household Population 80 To 84   Total Household Population by Age     1359   P3YHTA8084   Household Population 80 To 84   Total Household Population by Age     1359   P3YHTA8084   Household Population 80 To 84   Total Household Population by Age				
1348 P3YHTA2529 Household Population 25 To 29 Total Household Population by Age 1349 P3YHTA3034 Household Population 30 To 34 Total Household Population by Age 1350 P3YHTA3539 Household Population 35 To 39 Total Household Population by Age 1351 P3YHTA4044 Household Population 40 To 44 Total Household Population by Age 1352 P3YHTA4549 Household Population 45 To 49 Total Household Population by Age 1353 P3YHTA5054 Household Population 50 To 54 Total Household Population by Age 1354 P3YHTA5559 Household Population 55 To 59 Total Household Population by Age 1355 P3YHTA6064 Household Population 60 To 64 Total Household Population by Age 1356 P3YHTA6569 Household Population 65 To 69 Total Household Population by Age 1357 P3YHTA7074 Household Population 70 To 74 Total Household Population by Age 1358 P3YHTA7579 Household Population 70 To 79 Total Household Population by Age 1359 P3YHTA7579 Household Population 80 To 84 Total Household Population by Age				
1349 P3YHTA3034 Household Population 30 To 34 Total Household Population by Age 1350 P3YHTA3539 Household Population 35 To 39 Total Household Population by Age 1351 P3YHTA4044 Household Population 40 To 44 Total Household Population by Age 1352 P3YHTA4549 Household Population 45 To 49 Total Household Population by Age 1353 P3YHTA5054 Household Population 50 To 54 Total Household Population by Age 1354 P3YHTA5559 Household Population 55 To 59 Total Household Population by Age 1355 P3YHTA6064 Household Population 60 To 64 Total Household Population by Age 1356 P3YHTA6059 Household Population 65 To 69 Total Household Population by Age 1357 P3YHTA7074 Household Population 70 To 74 Total Household Population by Age 1358 P3YHTA7579 Household Population 70 To 79 Total Household Population by Age 1359 P3YHTA8084 Household Population 80 To 84 Total Household Population by Age				
1350 P3YHTA3539 Household Population 35 To 39 Total Household Population by Age 1351 P3YHTA4044 Household Population 40 To 44 Total Household Population by Age 1352 P3YHTA4549 Household Population 55 To 49 Total Household Population by Age 1353 P3YHTA5054 Household Population 50 To 54 Total Household Population by Age 1354 P3YHTA5559 Household Population 55 To 59 Total Household Population by Age 1355 P3YHTA6064 Household Population 60 To 64 Total Household Population by Age 1356 P3YHTA6569 Household Population 65 To 69 Total Household Population by Age 1357 P3YHTA7074 Household Population 70 To 74 Total Household Population by Age 1358 P3YHTA7579 Household Population 70 To 79 Total Household Population by Age 1359 P3YHTA8084 Household Population 80 To 84 Total Household Population by Age				
1351P3YHTA4044Household Population 40 To 44Total Household Population by Age1352P3YHTA4549Household Population 55 To 49Total Household Population by Age1353P3YHTA5054Household Population 50 To 54Total Household Population by Age1354P3YHTA5559Household Population 55 To 59Total Household Population by Age1355P3YHTA6064Household Population 60 To 64Total Household Population by Age1356P3YHTA6569Household Population 65 To 69Total Household Population by Age1357P3YHTA7074Household Population 70 To 74Total Household Population by Age1358P3YHTA7579Household Population 75 To 79Total Household Population by Age1359P3YHTA8084Household Population 80 To 84Total Household Population by Age				
1352P3YHTA4549Household Population 45 To 49Total Household Population by Age1353P3YHTA5054Household Population 50 To 54Total Household Population by Age1354P3YHTA5559Household Population 55 To 59Total Household Population by Age1355P3YHTA6064Household Population 60 To 64Total Household Population by Age1356P3YHTA6569Household Population 65 To 69Total Household Population by Age1357P3YHTA7074Household Population 70 To 74Total Household Population by Age1358P3YHTA7579Household Population 75 To 79Total Household Population by Age1359P3YHTA8084Household Population 80 To 84Total Household Population by Age				
1353P3YHTA5054Household Population 50 To 54Total Household Population by Age1354P3YHTA5559Household Population 55 To 59Total Household Population by Age1355P3YHTA6064Household Population 60 To 64Total Household Population by Age1356P3YHTA6569Household Population 65 To 69Total Household Population by Age1357P3YHTA7074Household Population 70 To 74Total Household Population by Age1358P3YHTA7579Household Population 75 To 79Total Household Population by Age1359P3YHTA8084Household Population 80 To 84Total Household Population by Age				
1354     P3YHTA5559     Household Population 55 To 59     Total Household Population by Age       1355     P3YHTA6064     Household Population 60 To 64     Total Household Population by Age       1356     P3YHTA6569     Household Population 55 To 69     Total Household Population by Age       1357     P3YHTA7074     Household Population 70 To 74     Total Household Population by Age       1358     P3YHTA7579     Household Population 75 To 79     Total Household Population by Age       1359     P3YHTA8084     Household Population 80 To 84     Total Household Population by Age				
1355P3YHTA6064Household Population 60 To 64Total Household Population by Age1356P3YHTA6569Household Population 65 To 69Total Household Population by Age1357P3YHTA7074Household Population 70 To 74Total Household Population by Age1358P3YHTA7579Household Population 75 To 79Total Household Population by Age1359P3YHTA8084Household Population 80 To 84Total Household Population by Age				
1356P3YHTA6569Household Population 65 To 69Total Household Population by Age1357P3YHTA7074Household Population 70 To 74Total Household Population by Age1358P3YHTA7579Household Population 75 To 79Total Household Population by Age1359P3YHTA8084Household Population 80 To 84Total Household Population by Age				
1357     P3YHTA7074     Household Population 70 To 74     Total Household Population by Age       1358     P3YHTA7579     Household Population 75 To 79     Total Household Population by Age       1359     P3YHTA8084     Household Population 80 To 84     Total Household Population by Age				
1358     P3YHTA7579     Household Population 75 To 79     Total Household Population by Age       1359     P3YHTA8084     Household Population 80 To 84     Total Household Population by Age				
	1358	P3YHTA7579		
1360 P3YHTA85P Household Population 85 Or Older Total Household Population by Age	1359	P3YHTA8084	Household Population 80 To 84	Total Household Population by Age
	1360	P3YHTA85P	Household Population 85 Or Older	Total Household Population by Age



Order	Variable	Description	Category
1361	P3YHTAAVG	Average Age Of Total Household Population	Total Household Population by Age
1362	P3YHTAMED	Median Age Of Total Household Population	Total Household Population by Age
1363	P3YHMAHPOP	Household Population Male	Male Household Population by Age
1364	P3YHMA_0_4	Household Population Male 0 To 4	Male Household Population by Age
1365	P3YHMA_5_9	Household Population Male 5 To 9	Male Household Population by Age
1366	P3YHMA1014	Household Population Male 10 To 14	Male Household Population by Age
1367	P3YHMA1519	Household Population Male 15 To 19	Male Household Population by Age
1368 1369	P3YHMA2024 P3YHMA2529	Household Population Male 20 To 24 Household Population Male 25 To 29	Male Household Population by Age Male Household Population by Age
1370	P3YHMA3034	Household Population Male 30 To 34	Male Household Population by Age
1371	P3YHMA3539		Male Household Population by Age
1372	P3YHMA4044	Household Population Male 40 To 44	Male Household Population by Age
1373	P3YHMA4549	Household Population Male 45 To 49	Male Household Population by Age
1374	P3YHMA5054	Household Population Male 50 To 54	Male Household Population by Age
1375	P3YHMA5559	Household Population Male 55 To 59	Male Household Population by Age
1376	P3YHMA6064	Household Population Male 60 To 64	Male Household Population by Age
1377	P3YHMA6569	Household Population Male 65 To 69	Male Household Population by Age
1378	P3YHMA7074	Household Population Male 70 To 74	Male Household Population by Age
1379	P3YHMA7579	Household Population Male 75 To 79	Male Household Population by Age
1380	P3YHMA8084		Male Household Population by Age
1381	P3YHMA85P	Household Population Male 85 Or Older	Male Household Population by Age
1382	P3YHMAAVG		Male Household Population by Age
1383	P3YHMAMED	Median Age Of Household Population Male	Male Household Population by Age
1384	P3YHFAHPOP	Household Population Female	Female Household Population by Age
1385	P3YHFA_0_4	Household Population Female 0 To 4	Female Household Population by Age
1386	P3YHFA_5_9	Household Population Female 5 To 9	Female Household Population by Age
1387	P3YHFA1014	Household Population Female 10 To 14	Female Household Population by Age
1388	P3YHFA1519	Household Population Female 15 To 19	Female Household Population by Age
1389	P3YHFA2024	Household Population Female 20 To 24	Female Household Population by Age
1390 1391	P3YHFA2529 P3YHFA3034	Household Population Female 25 To 29 Household Population Female 30 To 34	Female Household Population by Age Female Household Population by Age
1391			
1392	P3YHFA3539 P3YHFA4044	Household Population Female 35 To 39	Female Household Population by Age
1394	P3YHFA4549	Household Population Female 40 To 44  Household Population Female 45 To 49	Female Household Population by Age Female Household Population by Age
1394	P3YHFA5054	Household Population Female 43 to 49  Household Population Female 50 To 54	Female Household Population by Age
1396	P3YHFA5559	Household Population Female 55 To 59	Female Household Population by Age
1397	P3YHFA6064	Household Population Female 60 To 64	Female Household Population by Age
1398	P3YHFA6569	Household Population Female 65 To 69	Female Household Population by Age
1399	P3YHFA7074	Household Population Female 70 To 74	Female Household Population by Age
1400	P3YHFA7579	Household Population Female 75 To 79	Female Household Population by Age
1401	P3YHFA8084	Household Population Female 80 To 84	Female Household Population by Age
1402	P3YHFA85P	Household Population Female 85 Or Older	Female Household Population by Age
1403	P3YHFAAVG	Average Age Of Household Population Female	Female Household Population by Age
1404	P3YHFAMED	Median Age Of Household Population Female	Female Household Population by Age
1405	P3YMTNHHD		Households by Maintainer Age
1406	P3YMTN1524	Maintainers 15 To 24	Households by Maintainer Age
1407	P3YMTN2534	Maintainers 25 To 34	Households by Maintainer Age
1408	P3YMTN3544	Maintainers 35 To 44	Households by Maintainer Age
1409	P3YMTN4554	Maintainers 45 To 54	Households by Maintainer Age
1410	P3YMTN5564	Maintainers 55 To 64	Households by Maintainer Age
1411	P3YMTN6574	Maintainers 65 To 74	Households by Maintainer Age
1412	P3YMTN75P		Households by Maintainer Age
1413	P3YMTNAVG		Households by Maintainer Age
	P3YMTNMED		Households by Maintainer Age
1415	P3YHSZHHD	Total Households For Household Size	Households by Size of Household
1416	P3YHSZ1PER	1 Person	Households by Size of Household
1417	P3YHSZ2PER	2 Persons	Households by Size of Household
	P3YHSZ3PER	3 Persons	Households by Size of Household
1419	P3YHSZ4PER	4 Persons	Households by Size of Household
1420	P3YHSZ5PER	5 Or More Persons	Households by Size of Household
1421	P3YHSZTPER	Number Of Persons In Private Households Average Number Of Persons In Private Households	Households by Size of Household
1422		LAVELAGE INJURIOPE OF PERSONS IN PERVATE HOUSENOIGS	Households by Size of Household
1422	P3YHSZAVG		Households by Household Time
1423	P3YHTYHHD	Total Households For Household Type	Households by Household Type
1424	P3YHTYHHD P3YHTYFHT	Total Households For Household Type Total Family Households	Households by Household Type
1424 1425	P3YHTYHHD P3YHTYFHT P3YHTY1FH	Total Households For Household Type Total Family Households One-Family Households	Households by Household Type Households by Household Type
1424 1425 1426	P3YHTYHHD P3YHTYFHT P3YHTY1FH P3YHTYMFH	Total Households For Household Type Total Family Households One-Family Households Multiple-Family Households	Households by Household Type Households by Household Type Households by Household Type
1424 1425 1426 1427	P3YHTYHHD P3YHTYFHT P3YHTY1FH P3YHTYMFH P3YHTYNFH	Total Households For Household Type Total Family Households One-Family Households Multiple-Family Households Non-Family Households	Households by Household Type Households by Household Type Households by Household Type Households by Household Type
1424 1425 1426 1427 1428	P3YHTYHHD P3YHTYFHT P3YHTY1FH P3YHTYMFH P3YHTYNFH P3YHTYNFH	Total Households For Household Type Total Family Households One-Family Households Multiple-Family Households Non-Family Households One-Person Households	Households by Household Type Households by Household Type Households by Household Type Households by Household Type Households by Household Type
1424 1425 1426 1427 1428 1429	P3YHTYHHD P3YHTYFHT P3YHTY1FH P3YHTYMFH P3YHTYMFH P3YHTYNFH P3YHTY1PH P3YHTYN65A	Total Households For Household Type Total Family Households One-Family Households Multiple-Family Households Non-Family Households One-Person Households People 65 Years Or Over Living Alone	Households by Household Type
1424 1425 1426 1427 1428 1429 1430	P3YHTYHHD P3YHTYFHT P3YHTY1FH P3YHTYMFH P3YHTYNFH P3YHTYNFH P3YHTY1PH P3YHTY1PH P3YHTY1PH	Total Households For Household Type Total Family Households One-Family Households Multiple-Family Households Non-Family Households One-Person Households People 65 Years Or Over Living Alone Two-Or-More-Person Households	Households by Household Type
1424 1425 1426 1427 1428 1429 1430	P3YHTYHHD P3YHTYFHT P3YHTY1FH P3YHTYMFH P3YHTYMFH P3YHTY1PH P3YHTY1PH P3YHTY1PH P3YHTY2PPH P3YMARHP15	Total Households For Household Type Total Family Households One-Family Households Multiple-Family Households Non-Family Households One-Person Households People 65 Years Or Over Living Alone Two-Or-More-Person Households Household Population 15 Years Or Over	Households by Household Type Household Sy Household Type Household Population 15 Years or Over by Marital Status
1424 1425 1426 1427 1428 1429 1430 1431 1432	P3YHTYHHD P3YHTYFHT P3YHTY1FH P3YHTYMFH P3YHTYNFH P3YHTYNFH P3YHTYNFSA P3YHTY05A P3YHTY2PPH P3YMARHP15 P3YMARMCL	Total Households For Household Type Total Family Households One-Family Households Multiple-Family Households Non-Family Households One-Person Households People 65 Years Or Over Living Alone Two-Or-More-Person Households Household Population 15 Years Or Over Married Or Living With A Common-Law Partner	Households by Household Type Household Population 15 Years or Over by Marital Status Household Population 15 Years or Over by Marital Status
1424 1425 1426 1427 1428 1429 1430 1431 1432 1433	P3YHTYHHD P3YHTYFHT P3YHTY1FH P3YHTYNFH P3YHTYNFH P3YHTYNFH P3YHTY1PH P3YHTY1PH P3YHTY2PPH P3YMARHP15 P3YMARMCL P3YMARM	Total Households For Household Type Total Family Households One-Family Households Multiple-Family Households Non-Family Households One-Person Households One-Person Households People 65 Years Or Over Living Alone Two-Or-More-Person Households Household Population 15 Years Or Over Married Or Living With A Common-Law Partner Married (And Not Separated)	Households by Household Type Household Population 15 Years or Over by Marital Status Household Population 15 Years or Over by Marital Status
1424 1425 1426 1427 1428 1429 1430 1431 1432 1433 1434	P3YHTYHHD P3YHTYFHT P3YHTY1FH P3YHTYNFH P3YHTYNFH P3YHTY1PH P3YHTY1PH P3YHTY2PPH P3YMARHP15 P3YMARMCL P3YMARM P3YMARCL	Total Households For Household Type Total Family Households One-Family Households Multiple-Family Households Non-Family Households One-Person Households People 65 Years Or Over Living Alone Two-Or-More-Person Households Household Population 15 Years Or Over Married Or Living With A Common-Law Partner Married (And Not Separated) Living Common Law	Households by Household Type Household Population 15 Years or Over by Marital Status Household Population 15 Years or Over by Marital Status Household Population 15 Years or Over by Marital Status Household Population 15 Years or Over by Marital Status
1424 1425 1426 1427 1428 1429 1430 1431 1432 1433 1434 1435	P3YHTYHHD P3YHTYFHT P3YHTYFH P3YHTYNFH P3YHTYNFH P3YHTYNFH P3YHTYNFSA P3YHTYPPH P3YHTYPPH P3YMARHP15 P3YMARMCL P3YMARM P3YMARMCL P3YMARNMCL	Total Households For Household Type Total Family Households One-Family Households Multiple-Family Households Non-Family Households One-Person Households People 65 Years Or Over Living Alone Two-Or-More-Person Households Household Population 15 Years Or Over Married Or Living With A Common-Law Partner Married (And Not Separated) Living Common Law Not Married And Not Living With A Common-Law Partner	Households by Household Type Household Population 15 Years or Over by Marital Status Household Population 15 Years or Over by Marital Status Household Population 15 Years or Over by Marital Status Household Population 15 Years or Over by Marital Status Household Population 15 Years or Over by Marital Status Household Population 15 Years or Over by Marital Status
1424 1425 1426 1427 1428 1429 1430 1431 1432 1433 1434 1435	P3YHTYHHD P3YHTYFHT P3YHTY1FH P3YHTYMFH P3YHTYMFH P3YHTYNFH P3YHTYNFSA P3YHTY1PH P3YHTY2PPH P3YMARHP15 P3YMARMCL P3YMARM P3YMARCL P3YMARNMCL P3YMARNMCL	Total Households For Household Type Total Family Households One-Family Households Multiple-Family Households Non-Family Households One-Person Households People 65 Years Or Over Living Alone Two-Or-More-Person Households Household Population 15 Years Or Over Married Or Living With A Common-Law Partner Married (And Not Separated) Living Common Law Not Married And Not Living With A Common-Law Partner Single (Never Legally Married)	Households by Household Type Household Population 15 Years or Over by Marital Status Household Population 15 Years or Over by Marital Status Household Population 15 Years or Over by Marital Status Household Population 15 Years or Over by Marital Status Household Population 15 Years or Over by Marital Status Household Population 15 Years or Over by Marital Status Household Population 15 Years or Over by Marital Status
1424 1425 1426 1427 1428 1429 1430 1431 1432 1433 1434	P3YHTYHHD P3YHTYFHT P3YHTYFH P3YHTYNFH P3YHTYNFH P3YHTYNFH P3YHTYNFSA P3YHTYPPH P3YHTYPPH P3YMARHP15 P3YMARMCL P3YMARM P3YMARMCL P3YMARNMCL	Total Households For Household Type Total Family Households One-Family Households Multiple-Family Households Non-Family Households One-Person Households People 65 Years Or Over Living Alone Two-Or-More-Person Households Household Population 15 Years Or Over Married Or Living With A Common-Law Partner Married (And Not Separated) Living Common Law Not Married And Not Living With A Common-Law Partner	Households by Household Type Household Population 15 Years or Over by Marital Status Household Population 15 Years or Over by Marital Status Household Population 15 Years or Over by Marital Status Household Population 15 Years or Over by Marital Status Household Population 15 Years or Over by Marital Status Household Population 15 Years or Over by Marital Status
1424 1425 1426 1427 1428 1429 1430 1431 1432 1433 1434 1435 1436	P3YHTYHHD P3YHTYFHT P3YHTY1FH P3YHTYNFH P3YHTYNFH P3YHTYNFH P3YHTY1PH P3YHTY1PH P3YMARHP15 P3YMARMCL P3YMARM P3YMARCL P3YMARNCL P3YMARNDCL P3YMARNNCL P3YMARNNCL P3YMARSING	Total Households For Household Type Total Family Households One-Family Households Multiple-Family Households Non-Family Households One-Person Households People 65 Years Or Over Living Alone Two-Or-More-Person Households Household Population 15 Years Or Over Married Or Living With A Common-Law Partner Married (And Not Separated) Living Common Law Not Married And Not Living With A Common-Law Partner Single (Never Legally Married) Separated Divorced	Households by Household Type Household Population 15 Years or Over by Marital Status Household Population 15 Years or Over by Marital Status Household Population 15 Years or Over by Marital Status Household Population 15 Years or Over by Marital Status Household Population 15 Years or Over by Marital Status Household Population 15 Years or Over by Marital Status Household Population 15 Years or Over by Marital Status Household Population 15 Years or Over by Marital Status Household Population 15 Years or Over by Marital Status
1424 1425 1426 1427 1428 1429 1430 1431 1432 1433 1434 1435 1436 1437 1438	P3YHTYHHD P3YHTYFHT P3YHTY1FH P3YHTYNFH P3YHTYNFH P3YHTYNFH P3YHTY1PH P3YHTY2PPH P3YMARMCL P3YMARM P3YMARCL P3YMARM P3YMARCL P3YMARSEP P3YMARSEP	Total Households For Household Type Total Family Households One-Family Households Multiple-Family Households Non-Family Households One-Person Households People 65 Years Or Over Living Alone Two-Or-More-Person Households Household Population 15 Years Or Over Married Or Living With A Common-Law Partner Married (And Not Separated) Living Common Law Not Married And Not Living With A Common-Law Partner Single (Never Legally Married) Separated Divorced	Households by Household Type Household Population 15 Years or Over by Marital Status Household Population 15 Years or Over by Marital Status Household Population 15 Years or Over by Marital Status Household Population 15 Years or Over by Marital Status Household Population 15 Years or Over by Marital Status Household Population 15 Years or Over by Marital Status Household Population 15 Years or Over by Marital Status Household Population 15 Years or Over by Marital Status Household Population 15 Years or Over by Marital Status



Order	Variable	Description	Category
1441	P3YCFSC	Total Couple Families	Census Families by Family Structure
1442	P3YCFSCNC	Without Children At Home	Census Families by Family Structure
	P3YCFSCWC P3YCFSC1C	With Children At Home 1 Child	Census Families by Family Structure Census Families by Family Structure
_	P3YCFSC2C	2 Children	Census Families by Family Structure  Census Families by Family Structure
	P3YCFSC3C	3 Or More Children	Census Families by Family Structure
1447	P3YCFSM	Married Couple Families	Census Families by Family Structure
	P3YCFSMNC	Without Children At Home	Census Families by Family Structure
1449	P3YCFSMWC	With Children At Home	Census Families by Family Structure
1450	P3YCFSM1C	1 Child	Census Families by Family Structure
_	P3YCFSM2C	2 Children	Census Families by Family Structure
	P3YCFSM3C	3 Or More Children	Census Families by Family Structure
1453	P3YCFSCL	Common-Law Couple Families	Census Families by Family Structure
	P3YCFSCLNC	Without Children At Home	Census Families by Family Structure
	P3YCFSCLWC P3YCFSCL1C	With Children At Home 1 Child	Census Families by Family Structure Census Families by Family Structure
1457	P3YCFSCL2C	2 Children	Census Families by Family Structure  Census Families by Family Structure
	P3YCFSCL3C	3 Or More Children	Census Families by Family Structure
	P3YCFSLP	Total Lone-Parent Families	Census Families by Family Structure
	P3YCFSLP1C	1 Child	Census Families by Family Structure
	P3YCFSLP2C	2 Children	Census Families by Family Structure
	P3YCFSLP3C	3 Or More Children	Census Families by Family Structure
	P3YCFSFP	Female Parent Families	Census Families by Family Structure
	P3YCFSFP1C	1 Child	Census Families by Family Structure
	P3YCFSFP2C	2 Children	Census Families by Family Structure
_	P3YCFSFP3C	3 Or More Children	Census Families by Family Structure
	P3YCFSMP	Male Parent Families	Census Families by Family Structure
_	P3YCFSMP1C P3YCFSMP2C	1 Child 2 Children	Census Families by Family Structure Census Families by Family Structure
	P3YCFSMP2C P3YCFSMP3C	3 Or More Children	Census Families by Family Structure Census Families by Family Structure
	P3YCFSMP3C P3YCFSNFP	Number Of Family Persons	Census Families by Family Structure Census Families by Family Structure
	P3YHFSCF	Total Census Family Households	Census Family Households by Family Structure
	P3YHFSC	Total Couple Family Households	Census Family Households by Family Structure
1474	P3YHFSCNC	Without Children At Home	Census Family Households by Family Structure
1475	P3YHFSCWC	With Children At Home	Census Family Households by Family Structure
1476	P3YHFSC1C	1 Child	Census Family Households by Family Structure
	P3YHFSC2C	2 Children	Census Family Households by Family Structure
1478	P3YHFSC3C	3 Or More Children	Census Family Households by Family Structure
1479	P3YHFSM	Married Couple Family Households	Census Family Households by Family Structure
	P3YHFSMNC	Without Children At Home	Census Family Households by Family Structure
	P3YHFSMWC P3YHFSM1C	With Children At Home 1 Child	Census Family Households by Family Structure Census Family Households by Family Structure
1483	P3YHFSM2C	2 Children	Census Family Households by Family Structure
	P3YHFSM3C	3 Or More Children	Census Family Households by Family Structure
	P3YHFSCL	Common-Law Couple Family Households	Census Family Households by Family Structure
1486	P3YHFSCLNC	Without Children At Home	Census Family Households by Family Structure
1487	P3YHFSCLWC	With Children At Home	Census Family Households by Family Structure
1488	P3YHFSCL1C	1 Child	Census Family Households by Family Structure
1489	P3YHFSCL2C	2 Children	Census Family Households by Family Structure
	P3YHFSCL3C	3 Or More Children	Census Family Households by Family Structure
1491	P3YHFSLP	Total Lone-Parent Family Households	Census Family Households by Family Structure
1492 1493	P3YHFSLP1C P3YHFSLP2C	1 Child 2 Children	Census Family Households by Family Structure Census Family Households by Family Structure
	P3YHFSLP3C	3 Or More Children	Census Family Households by Family Structure
	P3YHFSFP	Female Parent Family Households	Census Family Households by Family Structure  Census Family Households by Family Structure
1496	P3YHFSFP1C	1 Child	Census Family Households by Family Structure
	P3YHFSFP2C	2 Children	Census Family Households by Family Structure
	P3YHFSFP3C	3 Or More Children	Census Family Households by Family Structure
1499	P3YHFSMP	Male Parent Family Households	Census Family Households by Family Structure
	P3YHFSMP1C	1 Child	Census Family Households by Family Structure
	P3YHFSMP2C	2 Children	Census Family Households by Family Structure
1502	P3YHFSMP3C	3 Or More Children	Census Family Households by Family Structure
	P3YHFSWC	Percentage of Family Households with Children Living at Home  Total Number Of Children At Llege	Census Family Households by Family Structure
	P3YCHAKIDS P3YCHA 0 4	Total Number Of Children At Home 0 To 4	Total Children At Home by Age Total Children At Home by Age
	P3YCHA_U_4 P3YCHA_5_9	5 To 9	Total Children At Home by Age
	P3YCHA1014	10 To 14	Total Children At Home by Age
	P3YCHA1519	15 To 19	Total Children At Home by Age
	P3YCHA2024	20 To 24	Total Children At Home by Age
	P3YCHA25P	25 Or More	Total Children At Home by Age
	P3YCHACFCH	Average Children Per Census Family	Total Children At Home by Age
1512	P3YCHAFHCH	Average Children Per Census Family Household	Total Children At Home by Age
	РЗҮСНАННСН	Average Children Per Household	Total Children At Home by Age
	P3YTENHHD	Total Households For Tenure	Occupied Private Dwellings by Tenure
	P3YTENOWN	Owned	Occupied Private Dwellings by Tenure
	PSYTENRENT	Rented	Occupied Private Dwellings by Tenure
	P3YTENBAND	Band Housing Total Households For Structure Type	Occupied Private Dwellings by Tenure
	P3YSTYHHD P3YSTYHOUS	Total Households For Structure Type Houses	Occupied Private Dwellings by Structure Type Occupied Private Dwellings by Structure Type
	P3YSTYSING	Single-Detached House	Occupied Private Dweilings by Structure Type Occupied Private Dweilings by Structure Type
	שאווכדוכדכיון	Jingie-Detached House	occupied ritivate oweilings by structure type



1579 P3YCWHPL   Household Population 15 Years or Over by Class of Worker   Household Population 15 Years or Over by Class of Worker   Household Population 15 Years or Over by Class of Worker   Household Population 15 Years or Over by Class of Worker   Salf-Employee   Household Population 15 Years or Over by Class of Worker   Household Population 15 Years or Over by Class of Worker   Salf-Employee   Household Population 15 Years or Over by Class of Worker   Household Population 15 Years or Over by Class of Worker   Household Population by Visible Minority Status   Salf Parvissad   Visible Minority Status   Visible Minority Status   Visible Minority Status   Household Population by Visible Minority Status   Visible Minority West Asian   Household Population by Visible Minority Status   Visible Minority West Asian   Household Population by Visible Minority Status   Visible Minority Jatus   Visible Minority Jatus   Visible Minority Jatus   Visible Minority Status   Visible Minority Jatus   Household Population by Visible Minority Status   Household Population by Visible Minority Status   Visible Minority Mother Tongue   Household Population by Mother Tongue   Notation Population by Mother Tongue   Visible Minority Mother Tongue   Visi				
December Process   December Process			·	
Approximation   Approximatio				
Security   Agents and Ling Part is 15 for 100 for 10				
December		i		
1975   PSYSTONIAN   Other Completing Pages			† · · · · · · · · · · · · · · · · · · ·	
1972   PINTOTION   Come Powering Types   Concept Private Deadling by Structure Type				
1935   PSYSTORIATY   Other Single-Articlate Roses   Occupied Private Developing   Occupied Private			i ·	
1975   Symbolish			0 71	, , , , ,
1932   PSYMBLOGO   Not-printed forcemes 501 to 51 59 59 (content for year 200 5)   Not-printed to forceme 50 100 15 51 59 59 (content for year 200 5)   Not-printed to forceme 50 100 15 51 59 59 (content for year 200 5)   Not-printed to forceme 50 100 15 51 50 50 50 (content for year 200 5)   Not-printed forcemes 50 100 15 51 50 50 50 (content for year 200 5)   Not-printed forcement 50 (content for year 200 5)   Not-printed forcement 50 (content for year 200 5)   Not-printed for year 200 5)   Not-printed 50 (year 200 5)   Not-printed 50 (y				
1982   Primit Group				
1933   Primitario   Insuended Income \$60.00 10 15/99/99 (Constant Year) 2005   November Systems Water   1934   Primitario   November Systems   N	1531	P3YHRI_020	Household Income \$0 To \$19,999 (Constant Year 2020 \$)	Households by Income (Constant Year)
Moderation by Journal (Contract Version 2007)	1532	P3YHRI2040	Household Income \$20,000 To \$39,999 (Constant Year 2020 \$)	Households by Income (Constant Year)
Internation   International Content Part	1533	P3YHRI4060	Household Income \$40,000 To \$59,999 (Constant Year 2020 \$)	Households by Income (Constant Year)
1556   Privillation			Household Income \$60,000 To \$79,999 (Constant Year 2020 \$)	Households by Income (Constant Year)
1937   299/HIXLS25				
1988   1998				
Mosembold by Pricempt (Constant Year)				
SAME STATE   SAM				
March   Symbol   Median Incomes (Constant Year) 2003				
1945   379-1946   Aggregate Household incomes (Constant Year) (2005)   Households by Income (Corrent Year)				
1946   399NNI-190   Household Income \$20,000 To \$39,999 (Current Year \$)   Household by Income (Current Year)				
Household Income \$0.00 15 25.999 (Current Year 5)   Household income \$0.00 to \$39.999 (Current Year 5)   Household income \$0.00 to \$79.999 (Current Year 5)   Household income \$1.00 to \$79.999 (Current Year 6)   Household income \$1.00 to \$79.999 (Current Year 7)   Household income \$1.00 to \$79.999 (Current Year 6)   Household income \$1.00 to \$79.999 (Current Year 6)   Household income \$1.00 to \$79.999 (Current Year 7)   Household income \$1.00 to \$79.9			<del>  1                                   </del>	, , ,
Household by Income (Current Year)				
1550 3**PANNIXOBO   Household income \$50,000 to \$79,999 (Current Year 5)   Households by Income (Current Year)   1551 3**PANNIXOB   Household income \$100,000 or Dever (Current Year 5)   Households by Income (Current Year)   1552 3**PANNIXOB   Household Income \$100,000 or Dever (Current Year 5)   Households by Income (Current Year)   1553 3**PANNIXOB   Household Income \$100,000 or Dever (Current Year 5)   Households by Income (Current Year)   1554 3**PANNIXOB   Household Income \$100,000 or Dever (Current Year 5)   Households by Income (Current Year)   1555 9**PANNIXOD   Household Income \$100,000 or Dever (Current Year 5)   Households by Income (Current Year)   1556 9**PANNIXOD   Household Income \$100,000 or Dever (Current Year 5)   Households by Income (Current Year 7)   1557 9**PANNIXOD   Household Income \$100,000 or Dever (Current Year 5)   Households by Income (Current Year 7)   1557 9**PANNIXOD   Household Income \$100,000 or Dever (Current Year 5)   Households by Income (Current Year 7)   1558 9**PANNIXOD   Household Income \$100,000 to \$279.999 (Current Year 5)   Households by Income (Current Year 7)   1559 9**PANNIXOD   Household Income \$100,000 to \$279.999 (Current Year 5)   Households by Income (Current Year 7)   1550 9**PANNIXOD   Household Income \$100,000 to \$279.999 (Current Year 7)   Households by Income (Current Year 7)   1550 9**PANNIXOD   Household Income (Current Year 7)   Households by Income (Current Year 7)   1550 9**PANNIXOD   Household Income (Current Year 5)   Households by Income (Current Year 7)   1561 9**PANNIXOD   Household Income (Current Year 5)   Households by Income (Current Year 7)   1562 9**PANNIXOD   Household Income (Current Year 5)   Households by Income (Current Year 7)   1563 9**PANNIXOD   Household Income (Current Year 5)   Households by Income (Current Year 7)   1564 9**PANNIXOD   Household Income (Current Year 5)   Household Income (Current Year 7)   1565 9**PANNIXOD   Household Income (Current Year 5)   Household Income (Current Year 7)   1566 9**PANNIXOD   Household Incom	1548			
1931   1931	1549	P3YHNI4060	Household Income \$40,000 To \$59,999 (Current Year \$)	Households by Income (Current Year)
1935   39*NN100P   Household Income \$100,000 or Over (Current Year 5)   Households by Income (Current Year)			Household Income \$60,000 To \$79,999 (Current Year \$)	Households by Income (Current Year)
BYANNINIZS   Household Income \$100,000 To \$124,999 (Current Year \$1				
Households by Income (Current Year)				
Bayshink200   Household income \$100,000 To Stay 9,090 (Current Year S)   Households by Income (Current Year)				
Bay-New 2009   Household Income \$200,000 to \$279 \$99 (Current Year \$)   Households by Income (Current Year)				
Households by Income (Current Year)				
Households by Income (Current Year)		ì		
1550 P3YMMANS   Average Household Income (Current Year S)   Household by Income (Current Year)				
1550   P3YMMNED   Median Household Income (Current Year S)				
1851   32YHNIAGG   Aggregate Household Income (Current Year)   1852   23YEDUNED   1852   23YEDUNED   1852   23YEDUNED   1852   23YEDUNED   No. Certificate. Diploma Or Degree   1814 Pop. 15 Years or Over by Educational Attainment   1854   23YEDUNED   No. Certificate. Diploma Or Degree   1814 Pop. 15 Years or Over by Educational Attainment   1856   23YEDUNED   No. Certificate. Diploma Or Degree   1814 Pop. 15 Years or Over by Educational Attainment   1856   23YEDUNED   Apprenticeship Or Trades Certificate Or Diploma   1814 Pop. 15 Years or Over by Educational Attainment   1857   23YEDUNED   College. CEEP Or Other Non-University Certificate Or Diploma   1814 Pop. 15 Years or Over by Educational Attainment   1858   23YEDUNED   College. CEEP Or Other Non-University Certificate Or Diploma   1814 Pop. 15 Years or Over by Educational Attainment   1858   23YEDUNED   University Degree   1814 Pop. 15 Years or Over by Educational Attainment   1859   23YEDUNED   University Degree   1814 Pop. 15 Years or Over by Educational Attainment   1870   23YEDUNED   University Degree   1814 Pop. 15 Years or Over by Educational Attainment   1871   23YEDUNED   Above Bachelor's   1814 Pop. 15 Years or Over by Educational Attainment   1872   23YEDUNED   Above Bachelor's   1814 Pop. 15 Years or Over by Educational Attainment   1872   23YEDUNED   Above Bachelor's   1814 Pop. 15 Years or Over by Educational Attainment   1872   23YEDUNED   Above Bachelor's   1814 Pop. 15 Years or Over by Educational Attainment   1872   23YEDUNED   The International Pop. 1814 Po				
1556   PAYEDUNDD   Nocertificate Diploma Or Degree   HH. Pop. 15 Years or Over by Educational Attainment   1556   PAYEDUNDD   Nocertificate Diploma Or Degree   HH. Pop. 15 Years or Over by Educational Attainment   1556   PAYEDUNDC   High School Certificate Or Equivalent   HH. Pop. 15 Years or Over by Educational Attainment   1556   PAYEDUNDC   College, CEGF Or Other Non-University Certificate Or Diploma   HH. Pop. 15 Years or Over by Educational Attainment   1556   PAYEDUNDC   College, CEGF Or Other Non-University Certificate Or Diploma   HH. Pop. 15 Years or Over by Educational Attainment   1568   PAYEDUNDB   University Certificate Or Diploma   HH. Pop. 15 Years or Over by Educational Attainment   1569   PAYEDUNDB   University Certificate Or Diploma Below Bachelor   HH. Pop. 15 Years or Over by Educational Attainment   1569   PAYEDUNDB   University Degree   HH. Pop. 15 Years or Over by Educational Attainment   1569   PAYEDUNDB   Sachelor's Degree   HH. Pop. 15 Years or Over by Educational Attainment   1570   PAYEDUNDB   Sachelor's Degree   HH. Pop. 15 Years or Over by Educational Attainment   1571   PAYEDUNDB   Sachelor's Degree   HH. Pop. 15 Years or Over by Educational Attainment   1572   PAYEDUNDB   Sachelor's Degree   HH. Pop. 15 Years or Over by Educational Attainment   1573   PAYEDUNDB   Sachelor's Degree   HH. Pop. 15 Years or Over by Educational Attainment   1574   PAYEDUNDB   Sachelor's Degree   HH. Pop. 15 Years or Over by Educational Attainment   1575   PAYEDUNDB   Sachelor's Degree   HH. Pop. 15 Years or Over by Educational Attainment   1576   PAYEDUNDB   Sachelor's Degree   HH. Pop. 15 Years or Over by Educational Attainment   1577   PAYEDUNDB   The Labour Force   HH. Pop. 15 Years or Over by Educational Attainment   1578   PAYEDUNDB   The Labour Force   HH. Pop. 15 Years or Over by Educational Attainment   1579   PAYEDUNDB   The Labour Force   HH. Pop. 15 Years or Over by Educational Attainment   1571   PAYEDUNDB   The Labour Force   HH. Pop. 15 Years or Over by Educational PAYEDUNDB   1579   P				
BAYEDUNCDD   No Certificate, Diploma Or Degree   HH. Pop., 15 Years or Over by Educational Attainment   HE. Pop., 15 Years or Over by Educational Years or Over by Educational Years or Over by Educational Years or Over by Educatio				
PAYEDURISCE   High School Certificate Or Equivalent   H.H. Pop. 15 Years or Over by Educational Attainment				
PAYEDUATCD   Apprenticeship Or Trades Certificate Or Diploma				
SYEDULUDBS	1565	P3YEDUATCD	Apprenticeship Or Trades Certificate Or Diploma	
1558   3YEDUUBD   University Degree	1566	P3YEDUCOLL	College, CEGEP Or Other Non-University Certificate Or Diploma	HH. Pop. 15 Years or Over by Educational Attainment
1570   P3YEDUUDBP   Above Bachelor's Degree   HH. Pop. 15 Years or Over by Educational Attainment   1571   P3YACTIFILE   Household Population 15 Years or Over by Labour Force A   Household	1567	P3YEDUUDBB	University Certificate Or Diploma Below Bachelor	HH. Pop. 15 Years or Over by Educational Attainment
1970   1970	1568	P3YEDUUD	University Degree	HH. Pop. 15 Years or Over by Educational Attainment
BYMCTHPL   Household Population 15 Years or Over by Labour Force   Household Population 15 Years or Over by Labour Force   Household Population 15 Years or Over by Labour Force A				
Bound   Boun				
1574   P3YACTEMP   Employed   Household Population 15 Years or Over by Labour Force At   1575   P3YACTMOLF   Not In The Labour Force   1576   P3YACTROLF   Not In The Labour Force   1577   P3YACTROLF   P3YACTROLF   P3YACTROLF   1578   P3YACTROLF   P3YACTROLF   P3YACTROLF   1579   P3YACTROLF   P3YACTROLF   1570   P3YACTROLF   P3YACTROLF   1570   P3YACTROLF   P3YACTROLF   1570   P3YACTROLF   P3YACTROLF   1571   P3YACTROLF   P3YACTROLF   1572   P3YACTROLF   Household Population 15 Years or Over by Labour Force At   1573   P3YACTROLF   Household Population 15 Years or Over by Labour Force At   1574   P3YACTROLF   Household Population 15 Years or Over by Labour Force At   1575   P3YACTROLF   Household Population 15 Years or Over by Class of Worker   1579   P3YCWHPL   Household Population 15 Years or Over by Class of Worker   1580   P3YCWT   In the Labour Force For Class of Worker   Household Population 15 Years or Over by Class of Worker   1580   P3YCWT   In the Labour Force For Class of Worker   1580   P3YCWF   Employee   Household Population 15 Years or Over by Class of Worker   1581   P3YUSWPSEI   Self-employee   Household Population 15 Years or Over by Class of Worker   1582   P3YUSWPSEI   Self-employee   Household Population 15 Years or Over by Class of Worker   1583   P3YUSWPSEI   Self-employee   Household Population 15 Years or Over by Class of Worker   1584   P3YUSWM   Visible Minority Status   1585   P3YUSWM   Visible Minority Status   1586   P3YUSSA   Visible Minority Status   1587   P3YUSSA   Visible Minority Status   1588   P3YUSSA   Visible Minority Status   1589   P3YUSSA   Visible Minority Status   1589   P3YUSSA   Visible Minority Status   1590   P3YUSSA   Visible Minority Status   1591   P3YUSSA   Visible Minority Status   1592   P3YUSSA   Visible Minority Status   1593   P3YUSSA   Visible Minority Status   1594   P3YUSSA   Visible Minority Status   1595   P3YUSSA   Visible Minority Status   1596   P3YUSSA   Visible Minority Status   1597   P3YUSSA   Visible Minority Status   1598   P3YUSSA   Visib				
1575   P3YACTNOLF   Not in The Labour Force At				
1576   P3YACTROLF   Not in The Labour Force   Household Population 15 Years or Over by Labour Force Are   1576   P3YACTRR   Participation Rate   Household Population 15 Years or Over by Labour Force Are   1578   P3YACTRR   Employment Rate   Household Population 15 Years or Over by Labour Force Are   1578   P3YACTUR   Unemployment Rate   Household Population 15 Years or Over by Labour Force Are   1579   P3YCWHPL   Household Population 15 Years or Over by Labour Force Are   Household Population 15 Years or Over by Class of Worker   Household Population 15 Years or Over by Class of Worker   Household Population 15 Years or Over by Class of Worker   Household Population 15 Years or Over by Class of Worker   1580   P3YCWF   Household Population 15 Years or Over by Class of Worker   1581   P3YCWEMP   Employee   Household Population 15 Years or Over by Class of Worker   1582   P3YCWFSEI   Self-employed   Household Population 15 Years or Over by Class of Worker   1583   P3YVISVM   Visible Minority Status   Visible Minority Status   Visible Minority Status   Visible Minority Status   Visible Minority Chinese   Household Population by Visible Minority Status   Visible Minority Arab   Household Population by Visible Minority Status   Visible Minority Status   Visible Minority Status   Visible Minority Arab   Household Population by Visible Minority Status   Visible Minority Arab   Household Population by Visible Minority Status   Visible Minority Arab   Household Population by Visible Minority Status   Visible Minority Motter Visible Minority Status   Visible Minority Motter Visible Minority Status   Household P				
1576   P3YACTPR   Participation Rate   Household Population 15 Years or Over by Labour Force At   1577   P3YACTR   Employment Rate   Household Population 15 Years or Over by Labour Force At   1578   P3YACTUR   Unemployment Rate   Household Population 15 Years or Over by Labour Force At   1579   P3YCWHPL   Household Population 15 Years or Over by Class of Worker   Household Population 15 Years or Over by Class of Worker   1580   P3YCWT   In the Labour Force For Class of Worker   Household Population 15 Years or Over by Class of Worker   1581   P3YCWEMPL   Employee   Household Population 15 Years or Over by Class of Worker   1582   P3YCWEMPL   Employee   Household Population 15 Years or Over by Class of Worker   1583   P3YCWEMPL   Household Population Por Visible Minority Status   1584   P3YVISHPOP   Household Population For Visible Minority Status   1585   P3YVISCHIN   Visible Minority Chinese   Household Population by Visible Minority Status   1586   P3YVISSA   Visible Minority South Asian   Household Population by Visible Minority Status   1587   P3YVISFIU   Visible Minority South Asian   Household Population by Visible Minority Status   1588   P3YVISFIU   Visible Minority Filipino   Household Population by Visible Minority Status   1589   P3YVISFIU   Visible Minority Filipino   Household Population by Visible Minority Status   1590   P3YVISAA   Visible Minority Arab   Household Population by Visible Minority Status   1591   P3YVISAA   Visible Minority Arab   Household Population by Visible Minority Status   1592   P3YVISAA   Visible Minority West Asian   Household Population by Visible Minority Status   1593   P3YVISAA   Visible Minority West Asian   Household Population by Visible Minority Status   1594   P3YVISAA   Visible Minority West Asian   Household Population by Visible Minority Status   1595   P3YVISAA   Visible Minority Mest Asian   Household Population by Visible Minority Status   1596   P3YVISAA   Visible Minority Mest Asian   Household Population by Visible Minority Status   1596   P3YVISAA   V				
1577   P3YACTER   Employment Rate   Household Population 15 Years or Over by Labour Force Act   1578   P3YACTUR   Unemployment Rate   Household Population 15 Years or Over by Labour Force Act   1579   P3YCWHPL   Household Population 15 Years or Over by Class of Worker   1580   P3YCWT   In the Labour Force For Class of Worker   Household Population 15 Years or Over by Class of Worker   1581   P3YCWEMPN   Employee   Household Population 15 Years or Over by Class of Worker   1582   P3YCWPSE   Self-employed   Household Population 15 Years or Over by Class of Worker   1583   P3YVISHPOP   Household Population For Visible Minority Status   1584   P3YVISWM   Visible Minority Total   Household Population by Visible Minority Status   1585   P3YVISCHIN   Visible Minority Status   1586   P3YVISCHIN   Visible Minority Status   1587   P3YVISSE   Visible Minority Status   1588   P3YVISSE   Visible Minority Status   1589   P3YVISSE   Visible Minority Black   Household Population by Visible Minority Status   1589   P3YVISSE   Visible Minority Black   Household Population by Visible Minority Status   1589   P3YVISSE   Visible Minority Status   1580   P3YVISSE   Visible Minority Status   1580   P3YVISSE   Visible Minority Status   1581   Visible Minority Status   Visible Minority Status   1582   P3YVISSE   Visible Minority Status   1583   P3YVISSE   Visible Minority Status   1584   P3YVISSE   Visible Minority Status   1585   P3YVISSE   Visible Minority Status   1586   P3YVISSE   Visible Minority Status   1587   P3YVISSE   Visible Minority Status   1588   P3YVISSE   Visible Minority Status   1589   P3YVISSE   Visible Minority Status   1590   P3YVISSE   Visible Minority Status   1591   P3YVISSE   Visible Minority Status   1592   P3YVISSE   Visible Minority Multiple Visible Minority Status   1593   P3YVISSE   Visible Minority Multiple Visible Minority Status   1594   P3YVISSE   Household Population by Visible Minority Status   1596   P3YVISSE   Household Population by Visible Minority Status   1597   P3YVISSE   Household Populatio				
1578 P3YACTUR Unemployment Rate 1579 P3YCWHPL Household Population 15 Years or Over by Llabour Force Act 1579 P3YCWHPL Household Population 15 Years or Over by Class of Worke Household Population 15 Years or Over by Class of Worke 1581 P3YCWFMP Employee Household Population 15 Years or Over by Class of Worke 1582 P3YCWFMP Employee Household Population 15 Years or Over by Class of Worke 1582 P3YCWFMP Employee Household Population 15 Years or Over by Class of Worke 1582 P3YCWFMP Employee Household Population 15 Years or Over by Class of Worke 1582 P3YCWFMP Household Population For Visible Minority More Payout 1584 P3YVISHOP Household Population For Visible Minority More Payout 1584 P3YVISHOP Household Population by Visible Minority Status 1584 P3YVISCHIN Visible Minority Chinese Household Population by Visible Minority Status 1585 P3YVISCHIN Visible Minority Status 1586 P3YVISA Visible Minority Status 1586 P3YVISA Visible Minority Status 1587 P3YVISBLCK Visible Minority Black Household Population by Visible Minority Status 1588 P3YVISLA Visible Minority Black Household Population by Visible Minority Status 1589 P3YVISLA Visible Minority Latin American Household Population by Visible Minority Status 1589 P3YVISLA Visible Minority Status 1589 P3YVISLA Visible Minority Status 1589 P3YVISLA Visible Minority Status 1580 P3YVISLA Visible Minority West Asian Household Population by Visible Minority Status 1580 P3YVISLA Visible Minority Mathyla Payous Payou			i .	
1579 P3YCWHPL   Household Population 15 Years or Over by Class of Worker   Household Population 15 Years or Over by Class of Worker   Household Population 15 Years or Over by Class of Worker   Household Population 15 Years or Over by Class of Worker   Sale PayCWFS   Household Population 15 Years or Over by Class of Worker   Sale PayCWFS   Household Population 15 Years or Over by Class of Worker   Household Population 15 Years or Over by Class of Worker   Household Population 15 Years or Over by Class of Worker   Household Population by Visible Minority Status   Sale PayVISCHIN   Visible Minority Status   Visible Minority Status   Household Population by Visible Minority Status   Visible Minority Mest Asian   Household Population by Visible Minority Status   Visible Minority West Asian   Household Population by Visible Minority Status   Visible Minority Japanese   Household Population by Visible Minority Status   Visible Minority Japanese   Household Population by Visible Minority Status   Visible Minority Mother Visible Minority Status   Household Population by Visible Minority Status   Visible Minority Mother Visible Minority Status   Household Population by Visible Minority Status   Household Population by Visible Minority Status   Household Population by Visible Minority Status   Household Population				Household Population 15 Years or Over by Labour Force Activity
PayCWEMP   Employee   Household Population 15 Years or Over by Class of Worke				Household Population 15 Years or Over by Class of Worker
PayCWEMP				Household Population 15 Years or Over by Class of Worker
1582 P3YVISHPOP   Household Population For Visible Minority Status				Household Population 15 Years or Over by Class of Worker
Payvishpop   Household Population For Visible Minority Status				Household Population 15 Years or Over by Class of Worker
1585 P3YVISCHIN   Visible Minority Chinese   Household Population by Visible Minority Status	1583		Household Population For Visible Minority	
1586   P3YVISSA   Visible Minority South Asian   Household Population by Visible Minority Status     1587   P3YVISBLCK   Visible Minority Black   Household Population by Visible Minority Status     1588   P3YVISILI   Visible Minority Filipino   Household Population by Visible Minority Status     1589   P3YVISLAM   Visible Minority Latin American   Household Population by Visible Minority Status     1590   P3YVISSEA   Visible Minority Southeast Asian   Household Population by Visible Minority Status     1591   P3YVISARAB   Visible Minority Arab   Household Population by Visible Minority Status     1592   P3YVISWA   Visible Minority West Asian   Household Population by Visible Minority Status     1593   P3YVISKOR   Visible Minority Korean   Household Population by Visible Minority Status     1594   P3YVISAPA   Visible Minority Japanese   Household Population by Visible Minority Status     1595   P3YVISOVM   Visible Minority All Other Visible Minorities   Household Population by Visible Minority Status     1596   P3YVISNVM   Visible Minority Multiple Visible Minority Status     1597   P3YVISNVM   Visible Minority Multiple Visible Minority Status     1598   P3YMOTHPOP   Household Population For Mother Tongue   Household Population by Mother Tongue	1584			
P3YVISBLCK   Visible Minority Black   Household Population by Visible Minority Status				
1588 P3YVISFILI   Visible Minority Filipino   Household Population by Visible Minority Status     1589 P3YVISLAM   Visible Minority Latin American   Household Population by Visible Minority Status     1590 P3YVISSEA   Visible Minority Status     1591 P3YVISARAB   Visible Minority Arab   Household Population by Visible Minority Status     1592 P3YVISWA   Visible Minority West Asian   Household Population by Visible Minority Status     1593 P3YVISKOR   Visible Minority Korean   Household Population by Visible Minority Status     1594 P3YVISJAPA   Visible Minority Most Asian   Household Population by Visible Minority Status     1595 P3YVISOVM   Visible Minority Japanese   Household Population by Visible Minority Status     1596 P3YVISOVM   Visible Minority Multiple Visible Minorities   Household Population by Visible Minority Status     1597 P3YVISOVM   Visible Minority Multiple Visible Minority Status     1598 P3YMOTHPOP   Household Population For Mother Tongue				
1589 P3YVISLAM   Visible Minority Latin American   Household Population by Visible Minority Status				
1590 P3YVISSEA   Visible Minority Southeast Asian   Household Population by Visible Minority Status				
P3YVISARAB   Visible Minority Arab   Household Population by Visible Minority Status		i e		
1592 P3YVISWA Visible Minority West Asian				
P3YVISKOR   Visible Minority Korean   Household Population by Visible Minority Status		ì	·	
1594 P3YVISJAPA   Visible Minority Japanese   Household Population by Visible Minority Status				
1595     P3YVISOVM     Visible Minority All Other Visible Minorities     Household Population by Visible Minority Status       1596     P3YVISMVM     Visible Minority Multiple Visible Minorities     Household Population by Visible Minority Status       1597     P3YVISNVM     Visible Minority Not A Visible Minority     Household Population by Visible Minority Status       1598     P3YMOTHPOP     Household Population For Mother Tongue     Household Population by Mother Tongue       1599     P3YMOTSING     Total Single Response     Household Population by Mother Tongue				
1596     P3YVISMVM     Visible Minority Multiple Visible Minorities     Household Population by Visible Minority Status       1597     P3YVISNVM     Visible Minority Not A Visible Minority     Household Population by Visible Minority Status       1598     P3YMOTHPOP     Household Population For Mother Tongue     Household Population by Mother Tongue       1599     P3YMOTSING     Total Single Response     Household Population by Mother Tongue				
1597     P3YVISNVM     Visible Minority Not A Visible Minority     Household Population by Visible Minority Status       1598     P3YMOTHPOP     Household Population For Mother Tongue     Household Population by Mother Tongue       1599     P3YMOTSING     Total Single Response     Household Population by Mother Tongue				
1598     P3YMOTHPOP     Household Population For Mother Tongue     Household Population by Mother Tongue       1599     P3YMOTSING     Total Single Response     Household Population by Mother Tongue			†	
1599 P3YMOTSING Total Single Response Household Population by Mother Tongue				
	1600	P3YMOTENGL	English	Household Population by Mother Tongue



Oudou	Verieble	Description	Catagoni
	Variable P3YMOTFREN	Description French	Category Household Population by Mother Tongue
	P3YMOTNOFF	Total Non-Official	Household Population by Mother Tongue
	P3YMOTITAL	Italian	Household Population by Mother Tongue
1604	P3YMOTGERM	German	Household Population by Mother Tongue
1605	P3YMOTPANJ	Panjabi	Household Population by Mother Tongue
1606	P3YMOTCANT	Cantonese	Household Population by Mother Tongue
	P3YMOTSPAN	Spanish	Household Population by Mother Tongue
	P3YMOTARAB	Arabic	Household Population by Mother Tongue
	P3YMOTTAGA	Tagalog	Household Population by Mother Tongue
	P3YMOTPORT		Household Population by Mother Tongue
	P3YMOTPOLI	Polish	Household Population by Mother Tongue
	P3YMOTMAND P3YMOTCHIN	Mandarin Chinese N.O.S	Household Population by Mother Tongue  Household Population by Mother Tongue
	P3YMOTURDU	Urdu	Household Population by Mother Tongue
	P3YMOTVIET	Vietnamese	Household Population by Mother Tongue
	P3YMOTUKRA	Ukrainian	Household Population by Mother Tongue
1617	P3YMOTPERS	Persian	Household Population by Mother Tongue
1618	P3YMOTRUSS	Russian	Household Population by Mother Tongue
	P3YMOTDUTC	Dutch	Household Population by Mother Tongue
	P3YMOTKORE	Korean	Household Population by Mother Tongue
	P3YMOTGREE	Greek	Household Population by Mother Tongue
	P3YMOTTAMI	Tamil	Household Population by Mother Tongue
	P3YMOTGUJA P3YMOTROMA	Gujarati Pomanjan	Household Population by Mother Tongue  Household Population by Mother Tongue
	P3YMOTROMA P3YMOTHIND	Romanian Hindi	Household Population by Mother Tongue Household Population by Mother Tongue
	P3YMOTHIND P3YMOTHUNG	Hindi Hungarian	Household Population by Mother Tongue
	P3YMOTCROA	Croatian	Household Population by Mother Tongue
	P3YMOTCREO		Household Population by Mother Tongue
	P3YMOTSERB	Serbian	Household Population by Mother Tongue
-	P3YMOTBENG	Bengali	Household Population by Mother Tongue
1631	P3YMOTJAPA	Japanese	Household Population by Mother Tongue
	P3YMOTTURK	Turkish	Household Population by Mother Tongue
	P3YMOTCZEC	Czech	Household Population by Mother Tongue
	P3YMOTSOMA	Somali	Household Population by Mother Tongue
	P3YMOTABOR	Indigenous Languages	Household Population by Mother Tongue
	P3YMOTOTHR P3YMOTMULT		Household Population by Mother Tongue
	P3YMOTENFR	Multiple Languages English & French	Household Population by Mother Tongue Household Population by Mother Tongue
	P3YMOTENON	English & Non-Official	Household Population by Mother Tongue
	P3YMOTFNON	French & Non-Official	Household Population by Mother Tongue
	P3YMOTEFNO		Household Population by Mother Tongue
	P3YTIMHPOP	Total Household Population	Household Population by Total Immigrants and Place of Birth
1643	P3YTIMNI	Non-Immigrant	Household Population by Total Immigrants and Place of Birth
1644	P3YTIMNIIN	Non-Immigrant In Province Of Birth	Household Population by Total Immigrants and Place of Birth
	P3YTIMNIOS	Non-Immigrant Outside Province Of Birth	Household Population by Total Immigrants and Place of Birth
	P3YTIMIMGT	Total Immigrant	Household Population by Total Immigrants and Place of Birth
	P3YTIMAM	Americas	Household Population by Total Immigrants and Place of Birth
	P3YTIMNAM P3YTIMUSA	North America United States	Household Population by Total Immigrants and Place of Birth Household Population by Total Immigrants and Place of Birth
	P3YTIMONAM	Other North America	Household Population by Total Immigrants and Place of Birth
	P3YTIMCAM	Central America	Household Population by Total Immigrants and Place of Birth
	P3YTIMELSA	El Salvador	Household Population by Total Immigrants and Place of Birth
1653	P3YTIMMEXI	Mexico	Household Population by Total Immigrants and Place of Birth
1654	P3YTIMOCAM	Other Central America	Household Population by Total Immigrants and Place of Birth
	P3YTIMCB	Caribbean And Bermuda	Household Population by Total Immigrants and Place of Birth
	P3YTIMCUBA	Cuba	Household Population by Total Immigrants and Place of Birth
4 6 5 6	P3YTIMHAIT	Haiti	Household Population by Total Immigrants and Place of Birth
	P3YTIMJAMA	Jamaica	Household Population by Total Immigrants and Place of Birth
1659	P3YTIMJAMA P3YTIMTRIN	Jamaica Trinidad And Tobago	Household Population by Total Immigrants and Place of Birth Household Population by Total Immigrants and Place of Birth
1659 1660	P3YTIMJAMA P3YTIMTRIN P3YTIMOCB	Jamaica Trinidad And Tobago Other Caribbean And Bermuda	Household Population by Total Immigrants and Place of Birth Household Population by Total Immigrants and Place of Birth Household Population by Total Immigrants and Place of Birth
1659 1660 1661	P3YTIMJAMA P3YTIMTRIN P3YTIMOCB P3YTIMSAM	Jamaica Trinidad And Tobago Other Caribbean And Bermuda South America	Household Population by Total Immigrants and Place of Birth Household Population by Total Immigrants and Place of Birth Household Population by Total Immigrants and Place of Birth Household Population by Total Immigrants and Place of Birth
1659 1660 1661 1662	P3YTIMJAMA P3YTIMTRIN P3YTIMOCB P3YTIMSAM P3YTIMBRAZ	Jamaica Trinidad And Tobago Other Caribbean And Bermuda South America Brazil	Household Population by Total Immigrants and Place of Birth Household Population by Total Immigrants and Place of Birth Household Population by Total Immigrants and Place of Birth Household Population by Total Immigrants and Place of Birth Household Population by Total Immigrants and Place of Birth Household Population by Total Immigrants and Place of Birth
1659 1660 1661 1662 1663	P3YTIMJAMA P3YTIMTRIN P3YTIMOCB P3YTIMSAM	Jamaica Trinidad And Tobago Other Caribbean And Bermuda South America	Household Population by Total Immigrants and Place of Birth Household Population by Total Immigrants and Place of Birth Household Population by Total Immigrants and Place of Birth Household Population by Total Immigrants and Place of Birth
1659 1660 1661 1662 1663 1664	P3YTIMJAMA P3YTIMTRIN P3YTIMOCB P3YTIMSAM P3YTIMBRAZ P3YTIMCHIL	Jamaica Trinidad And Tobago Other Caribbean And Bermuda South America Brazil Chile	Household Population by Total Immigrants and Place of Birth Household Population by Total Immigrants and Place of Birth Household Population by Total Immigrants and Place of Birth Household Population by Total Immigrants and Place of Birth Household Population by Total Immigrants and Place of Birth Household Population by Total Immigrants and Place of Birth
1659 1660 1661 1662 1663 1664 1665 1666	P3YTIMJAMA P3YTIMTRIN P3YTIMOCB P3YTIMSAM P3YTIMBRAZ P3YTIMCHIL P3YTIMCOLO	Jamaica Trinidad And Tobago Other Caribbean And Bermuda South America Brazil Chile Colombia Guyana Peru	Household Population by Total Immigrants and Place of Birth Household Population by Total Immigrants and Place of Birth Household Population by Total Immigrants and Place of Birth Household Population by Total Immigrants and Place of Birth Household Population by Total Immigrants and Place of Birth Household Population by Total Immigrants and Place of Birth Household Population by Total Immigrants and Place of Birth Household Population by Total Immigrants and Place of Birth Household Population by Total Immigrants and Place of Birth Household Population by Total Immigrants and Place of Birth Household Population by Total Immigrants and Place of Birth
1659 1660 1661 1662 1663 1664 1665 1666	P3YTIMJAMA P3YTIMTRIN P3YTIMOCB P3YTIMSAM P3YTIMBRAZ P3YTIMCHIL P3YTIMCOLO P3YTIMGUYA P3YTIMPERU P3YTIMVENE	Jamaica Trinidad And Tobago Other Caribbean And Bermuda South America Brazil Chile Colombia Guyana Peru Venezuela	Household Population by Total Immigrants and Place of Birth Household Population by Total Immigrants and Place of Birth Household Population by Total Immigrants and Place of Birth Household Population by Total Immigrants and Place of Birth Household Population by Total Immigrants and Place of Birth Household Population by Total Immigrants and Place of Birth Household Population by Total Immigrants and Place of Birth Household Population by Total Immigrants and Place of Birth Household Population by Total Immigrants and Place of Birth Household Population by Total Immigrants and Place of Birth Household Population by Total Immigrants and Place of Birth Household Population by Total Immigrants and Place of Birth
1659 1660 1661 1662 1663 1664 1665 1666 1667 1668	P3YTIMJAMA P3YTIMTRIN P3YTIMOCB P3YTIMSAM P3YTIMBRAZ P3YTIMCHIL P3YTIMCOLO P3YTIMGUYA P3YTIMPERU P3YTIMPERU P3YTIMVENE P3YTIMOSAM	Jamaica Trinidad And Tobago Other Caribbean And Bermuda South America Brazil Chile Colombia Guyana Peru Venezuela Other South America	Household Population by Total Immigrants and Place of Birth Household Population by Total Immigrants and Place of Birth Household Population by Total Immigrants and Place of Birth Household Population by Total Immigrants and Place of Birth Household Population by Total Immigrants and Place of Birth Household Population by Total Immigrants and Place of Birth Household Population by Total Immigrants and Place of Birth Household Population by Total Immigrants and Place of Birth Household Population by Total Immigrants and Place of Birth Household Population by Total Immigrants and Place of Birth Household Population by Total Immigrants and Place of Birth Household Population by Total Immigrants and Place of Birth Household Population by Total Immigrants and Place of Birth
1659 1660 1661 1662 1663 1664 1665 1666 1667 1668 1669	P3YTIMJAMA P3YTIMTRIN P3YTIMOCB P3YTIMSAM P3YTIMBRAZ P3YTIMCHIL P3YTIMCOLO P3YTIMGUYA P3YTIMPERU P3YTIMPERU P3YTIMVENE P3YTIMOSAM P3YTIMEU	Jamaica Trinidad And Tobago Other Caribbean And Bermuda South America Brazil Chile Colombia Guyana Peru Venezuela Other South America Europe	Household Population by Total Immigrants and Place of Birth Household Population by Total Immigrants and Place of Birth Household Population by Total Immigrants and Place of Birth Household Population by Total Immigrants and Place of Birth Household Population by Total Immigrants and Place of Birth Household Population by Total Immigrants and Place of Birth Household Population by Total Immigrants and Place of Birth Household Population by Total Immigrants and Place of Birth Household Population by Total Immigrants and Place of Birth Household Population by Total Immigrants and Place of Birth Household Population by Total Immigrants and Place of Birth Household Population by Total Immigrants and Place of Birth Household Population by Total Immigrants and Place of Birth Household Population by Total Immigrants and Place of Birth Household Population by Total Immigrants and Place of Birth
1659 1660 1661 1662 1663 1664 1665 1666 1667 1668 1669 1670	P3YTIMJAMA P3YTIMTRIN P3YTIMOCB P3YTIMSAM P3YTIMBRAZ P3YTIMCHIL P3YTIMCOLO P3YTIMERU P3YTIMPERU P3YTIMVENE P3YTIMOSAM P3YTIMEU P3YTIMEU P3YTIMEU	Jamaica Trinidad And Tobago Other Caribbean And Bermuda South America Brazil Chile Colombia Guyana Peru Venezuela Other South America Europe Western Europe	Household Population by Total Immigrants and Place of Birth Household Population by Total Immigrants and Place of Birth Household Population by Total Immigrants and Place of Birth Household Population by Total Immigrants and Place of Birth Household Population by Total Immigrants and Place of Birth Household Population by Total Immigrants and Place of Birth Household Population by Total Immigrants and Place of Birth Household Population by Total Immigrants and Place of Birth Household Population by Total Immigrants and Place of Birth Household Population by Total Immigrants and Place of Birth Household Population by Total Immigrants and Place of Birth Household Population by Total Immigrants and Place of Birth Household Population by Total Immigrants and Place of Birth Household Population by Total Immigrants and Place of Birth Household Population by Total Immigrants and Place of Birth Household Population by Total Immigrants and Place of Birth
1659 1660 1661 1662 1663 1664 1665 1666 1667 1668 1669 1670 1671	P3YTIMJAMA P3YTIMTRIN P3YTIMOCB P3YTIMSAM P3YTIMBRAZ P3YTIMCHIL P3YTIMCOLO P3YTIMGUYA P3YTIMFERU P3YTIMVENE P3YTIMOSAM P3YTIMEU P3YTIMEU P3YTIMEU P3YTIMWEU P3YTIMFRAN	Jamaica Trinidad And Tobago Other Caribbean And Bermuda South America Brazil Chile Colombia Guyana Peru Venezuela Other South America Europe Western Europe France	Household Population by Total Immigrants and Place of Birth Household Population by Total Immigrants and Place of Birth Household Population by Total Immigrants and Place of Birth Household Population by Total Immigrants and Place of Birth Household Population by Total Immigrants and Place of Birth Household Population by Total Immigrants and Place of Birth Household Population by Total Immigrants and Place of Birth Household Population by Total Immigrants and Place of Birth Household Population by Total Immigrants and Place of Birth Household Population by Total Immigrants and Place of Birth Household Population by Total Immigrants and Place of Birth Household Population by Total Immigrants and Place of Birth Household Population by Total Immigrants and Place of Birth Household Population by Total Immigrants and Place of Birth Household Population by Total Immigrants and Place of Birth Household Population by Total Immigrants and Place of Birth Household Population by Total Immigrants and Place of Birth Household Population by Total Immigrants and Place of Birth
1659 1660 1661 1662 1663 1664 1665 1666 1667 1668 1669 1670 1671	P3YTIMJAMA P3YTIMTRIN P3YTIMOCB P3YTIMSAM P3YTIMSAM P3YTIMSAZ P3YTIMCHIL P3YTIMCOLO P3YTIMGUYA P3YTIMPERU P3YTIMVENE P3YTIMEU P3YTIMEU P3YTIMEU P3YTIMWEU P3YTIMWEU P3YTIMWENE P3YTIMWENE P3YTIMWENE P3YTIMWEU P3YTIMFRAN P3YTIMGERM	Jamaica Trinidad And Tobago Other Caribbean And Bermuda South America Brazil Chile Colombia Guyana Peru Venezuela Other South America Europe Western Europe France Germany	Household Population by Total Immigrants and Place of Birth Household Population by Total Immigrants and Place of Birth Household Population by Total Immigrants and Place of Birth Household Population by Total Immigrants and Place of Birth Household Population by Total Immigrants and Place of Birth Household Population by Total Immigrants and Place of Birth Household Population by Total Immigrants and Place of Birth Household Population by Total Immigrants and Place of Birth Household Population by Total Immigrants and Place of Birth Household Population by Total Immigrants and Place of Birth Household Population by Total Immigrants and Place of Birth Household Population by Total Immigrants and Place of Birth Household Population by Total Immigrants and Place of Birth Household Population by Total Immigrants and Place of Birth Household Population by Total Immigrants and Place of Birth Household Population by Total Immigrants and Place of Birth Household Population by Total Immigrants and Place of Birth Household Population by Total Immigrants and Place of Birth Household Population by Total Immigrants and Place of Birth Household Population by Total Immigrants and Place of Birth
1659 1660 1661 1662 1663 1664 1665 1666 1667 1668 1669 1670 1671 1672	P3YTIMJAMA P3YTIMTRIN P3YTIMOCB P3YTIMSAM P3YTIMSAM P3YTIMSAZ P3YTIMCHIL P3YTIMCOLO P3YTIMGUYA P3YTIMPERU P3YTIMPERU P3YTIMOSAM P3YTIMEU P3YTIMEU P3YTIMWEU P3YTIMWEU P3YTIMFRAN P3YTIMGERM P3YTIMGERM	Jamaica Trinidad And Tobago Other Caribbean And Bermuda South America Brazil Chile Colombia Guyana Peru Venezuela Other South America Europe Western Europe France Germany Netherlands	Household Population by Total Immigrants and Place of Birth Household Population by Total Immigrants and Place of Birth
1659 1660 1661 1662 1663 1664 1665 1666 1667 1668 1669 1670 1671 1672 1673 1674	P3YTIMJAMA P3YTIMTRIN P3YTIMOCB P3YTIMOCB P3YTIMSAM P3YTIMBRAZ P3YTIMCHIL P3YTIMCOLO P3YTIMGUYA P3YTIMPERU P3YTIMVENE P3YTIMVENE P3YTIMUSAM P3YTIMEU P3YTIMWEU P3YTIMFRAN P3YTIMGERM P3YTIMGERM P3YTIMOWEU	Jamaica Trinidad And Tobago Other Caribbean And Bermuda South America Brazil Chile Colombia Guyana Peru Venezuela Other South America Europe Western Europe France Germany Netherlands Other Western Europe	Household Population by Total Immigrants and Place of Birth Household Population by Total Immigrants and Place of Birth
1659 1660 1661 1662 1663 1664 1665 1666 1667 1668 1669 1670 1671 1672 1673 1674	P3YTIMJAMA P3YTIMTRIN P3YTIMOCB P3YTIMSAM P3YTIMSAM P3YTIMCHIL P3YTIMCOLO P3YTIMGUVA P3YTIMPERU P3YTIMVENE P3YTIMVENE P3YTIMEU P3YTIMEU P3YTIMEU P3YTIMFRAN P3YTIMGERM P3YTIMGEM P3YTIMEH P3YTIMOWEU P3YTIMEU P3YTIMEH P3YTIMOWEU P3YTIMEU	Jamaica Trinidad And Tobago Other Caribbean And Bermuda South America Brazil Chile Colombia Guyana Peru Venezuela Other South America Europe Western Europe France Germany Netherlands Other Western Europe Eastern Europe Eastern Europe	Household Population by Total Immigrants and Place of Birth Household Population by Total Immigrants and Place of Birth
1659 1660 1661 1662 1663 1664 1665 1666 1667 1668 1669 1670 1671 1672 1673 1674	P3YTIMJAMA P3YTIMTRIN P3YTIMOCB P3YTIMOCB P3YTIMSAM P3YTIMBRAZ P3YTIMCHIL P3YTIMCOLO P3YTIMGUYA P3YTIMPERU P3YTIMVENE P3YTIMVENE P3YTIMEU P3YTIMEU P3YTIMFRAN P3YTIMFRAN P3YTIMGERM P3YTIMOWEU P3YTIMOWEU P3YTIMOWEU P3YTIMOWEU P3YTIMEU P3YTIMOWEU P3YTIMEU P3YTIMOWEU P3YTIMEU	Jamaica Trinidad And Tobago Other Caribbean And Bermuda South America Brazil Chile Colombia Guyana Peru Venezuela Other South America Europe Western Europe France Germany Netherlands Other Western Europe Eastern Europe Eastern Europe Czech Republic	Household Population by Total Immigrants and Place of Birth Househ
1659 1660 1661 1662 1663 1664 1665 1666 1667 1668 1670 1671 1672 1673 1674 1675 1676	P3YTIMJAMA P3YTIMTRIN P3YTIMOCB P3YTIMSAM P3YTIMSAM P3YTIMCHIL P3YTIMCOLO P3YTIMGUVA P3YTIMPERU P3YTIMVENE P3YTIMVENE P3YTIMEU P3YTIMEU P3YTIMEU P3YTIMFRAN P3YTIMGERM P3YTIMGEM P3YTIMEH P3YTIMOWEU P3YTIMEU P3YTIMEH P3YTIMOWEU P3YTIMEU	Jamaica Trinidad And Tobago Other Caribbean And Bermuda South America Brazil Chile Colombia Guyana Peru Venezuela Other South America Europe Western Europe France Germany Netherlands Other Western Europe Eastern Europe Eastern Europe	Household Population by Total Immigrants and Place of Birth Household Population by Total Immigrants and Place of Birth
1659 1660 1661 1662 1663 1664 1665 1666 1667 1668 1670 1671 1672 1673 1674 1675 1676 1677	P3YTIMJAMA P3YTIMTRIN P3YTIMOCB P3YTIMSAM P3YTIMSAM P3YTIMSAZ P3YTIMCOLO P3YTIMGUYA P3YTIMFERU P3YTIMVENE P3YTIMVENE P3YTIMWEU P3YTIMWEU P3YTIMWEU P3YTIMFRAN P3YTIMGERM P3YTIMOWEU P3YTIMOZEC P3YTIMHUNG	Jamaica Trinidad And Tobago Other Caribbean And Bermuda South America Brazil Chile Colombia Guyana Peru Venezuela Other South America Europe Western Europe Germany Nether lands Other Western Europe Eastern Europe Eastern Europe Czech Republic Hungary	Household Population by Total Immigrants and Place of Birth Househ



Order	Variable	Description	Catagory
	Variable P3YTIMRUSS	Description Russia	Category Household Population by Total Immigrants and Place of Birth
	P3YTIMUKRA	Ukraine	Household Population by Total Immigrants and Place of Birth
	P3YTIMOEEU	Other Eastern Europe	Household Population by Total Immigrants and Place of Birth
1684	P3YTIMNEU	Northern Europe	Household Population by Total Immigrants and Place of Birth
1685	P3YTIMUK	United Kingdom	Household Population by Total Immigrants and Place of Birth
	P3YTIMIREL	Ireland	Household Population by Total Immigrants and Place of Birth
	P3YTIMONEU	Other Northern Europe	Household Population by Total Immigrants and Place of Birth
	P3YTIMSEU P3YTIMGREE	Southern Europe Greece	Household Population by Total Immigrants and Place of Birth Household Population by Total Immigrants and Place of Birth
	P3YTIMITAL	Italy	Household Population by Total Immigrants and Place of Birth
	P3YTIMPORT	Portugal	Household Population by Total Immigrants and Place of Birth
1692	P3YTIMBOSN	Bosnia Herzegovina	Household Population by Total Immigrants and Place of Birth
	P3YTIMCROA	Croatia	Household Population by Total Immigrants and Place of Birth
	P3YTIMSERB	Serbia	Household Population by Total Immigrants and Place of Birth
	P3YTIMOSEU	Other Southern Europe	Household Population by Total Immigrants and Place of Birth
	P3YTIMAF P3YTIMWAF	Africa Western Africa	Household Population by Total Immigrants and Place of Birth Household Population by Total Immigrants and Place of Birth
	P3YTIMCOTE	Côte d'Ivoire	Household Population by Total Immigrants and Place of Birth
	P3YTIMGHAN	Ghana	Household Population by Total Immigrants and Place of Birth
1700	P3YTIMNIGE	Nigeria	Household Population by Total Immigrants and Place of Birth
1701	P3YTIMOWAF	Other Western Africa	Household Population by Total Immigrants and Place of Birth
	P3YTIMEAF	Eastern Africa	Household Population by Total Immigrants and Place of Birth
	P3YTIMERIT	Eritrea	Household Population by Total Immigrants and Place of Birth
	P3YTIMETHI P3YTIMKENY	Ethiopia Kenya	Household Population by Total Immigrants and Place of Birth Household Population by Total Immigrants and Place of Birth
	P3YTIMKENY P3YTIMSOMA	Kenya Somalia	Household Population by Total Immigrants and Place of Birth
	P3YTIMTANZ	Tanzania	Household Population by Total Immigrants and Place of Birth
1708	P3YTIMOEAF	Other Eastern Africa	Household Population by Total Immigrants and Place of Birth
	P3YTIMCAF	Central Africa	Household Population by Total Immigrants and Place of Birth
	P3YTIMCAME	Cameroon	Household Population by Total Immigrants and Place of Birth
	P3YTIMCONG	Congo, The Democratic Republic of The	Household Population by Total Immigrants and Place of Birth
	P3YTIMCAFO P3YTIMNAF	Other Central Africa Northern Africa	Household Population by Total Immigrants and Place of Birth Household Population by Total Immigrants and Place of Birth
	P3YTIMALGE	Algeria	Household Population by Total Immigrants and Place of Birth
	P3YTIMEGYP	Egypt	Household Population by Total Immigrants and Place of Birth
	P3YTIMMORO	Morocco	Household Population by Total Immigrants and Place of Birth
1717	P3YTIMTUNI	Tunisia	Household Population by Total Immigrants and Place of Birth
	P3YTIMONAF	Other Northern Africa	Household Population by Total Immigrants and Place of Birth
	P3YTIMSAF	Southern Africa	Household Population by Total Immigrants and Place of Birth
	P3YTIMSAFR P3YTIMOSAF	South Africa	Household Population by Total Immigrants and Place of Birth
	P3YTIMOSAF P3YTIMA	Other Southern Africa Asia	Household Population by Total Immigrants and Place of Birth Household Population by Total Immigrants and Place of Birth
	P3YTIMWCA	West Central Asia And Middle East	Household Population by Total Immigrants and Place of Birth
	P3YTIMAFGH	Afghanistan	Household Population by Total Immigrants and Place of Birth
1725	P3YTIMIRAN	Iran	Household Population by Total Immigrants and Place of Birth
	P3YTIMIRAQ	Iraq	Household Population by Total Immigrants and Place of Birth
	P3YTIMISRA	Israel	Household Population by Total Immigrants and Place of Birth
	P3YTIMLEBA P3YTIMSAUD	Lebanon Saudi Arabia	Household Population by Total Immigrants and Place of Birth Household Population by Total Immigrants and Place of Birth
	P3YTIMSYRI	Syria	Household Population by Total Immigrants and Place of Birth
	P3YTIMTURK	Turkey	Household Population by Total Immigrants and Place of Birth
	P3YTIMUAE	United Arab Emirates	Household Population by Total Immigrants and Place of Birth
	P3YTIMOWCA	Other West Central Asia And Middle East	Household Population by Total Immigrants and Place of Birth
	P3YTIMEA		Household Population by Total Immigrants and Place of Birth
	P3YTIMCHIN	China	Household Population by Total Immigrants and Place of Birth
	P3YTIMHONG P3YTIMJAPA	Hong Kong	Household Population by Total Immigrants and Place of Birth Household Population by Total Immigrants and Place of Birth
	P3YTIMSKOR	Japan South Korea	Household Population by Total Immigrants and Place of Birth
	P3YTIMTAIW	Taiwan	Household Population by Total Immigrants and Place of Birth
	P3YTIMOEA	Other Eastern Asia	Household Population by Total Immigrants and Place of Birth
_	P3YTIMSEA	Southeast Asia	Household Population by Total Immigrants and Place of Birth
	P3YTIMCAMB	Cambodia	Household Population by Total Immigrants and Place of Birth
	P3YTIMMALA	Malaysia	Household Population by Total Immigrants and Place of Birth
	P3YTIMPHIL	Philippines Victory	Household Population by Total Immigrants and Place of Birth
	P3YTIMVIET P3YTIMOSEA	Vietnam Other Southeast Asia	Household Population by Total Immigrants and Place of Birth Household Population by Total Immigrants and Place of Birth
	P3YTIMOSEA P3YTIMSA	Southern Asia	Household Population by Total Immigrants and Place of Birth
	P3YTIMBANG	Bangladesh	Household Population by Total Immigrants and Place of Birth
	P3YTIMINDI	India	Household Population by Total Immigrants and Place of Birth
	P3YTIMNEPA	Nepal	Household Population by Total Immigrants and Place of Birth
	P3YTIMPAKI	Pakistan	Household Population by Total Immigrants and Place of Birth
	DOVERNICH	Sri Lanka	Household Population by Total Immigrants and Place of Birth
	P3YTIMSRI		Household Population by Total Immigrants and Place of Birth
1753	P3YTIMOSA	Other Southern Asia	
1753 1754	P3YTIMOSA P3YTIMOCE	Oceania And Other	Household Population by Total Immigrants and Place of Birth
1753 1754 1755	P3YTIMOSA P3YTIMOCE P3YTIMAUSS	Oceania And Other Australia	Household Population by Total Immigrants and Place of Birth Household Population by Total Immigrants and Place of Birth
1753 1754 1755 1756	P3YTIMOSA P3YTIMOCE	Oceania And Other	Household Population by Total Immigrants and Place of Birth
1753 1754 1755 1756 1757	P3YTIMOSA P3YTIMOCE P3YTIMAUSS P3YTIMFIJI	Oceania And Other Australia Fiji	Household Population by Total Immigrants and Place of Birth Household Population by Total Immigrants and Place of Birth Household Population by Total Immigrants and Place of Birth
1753 1754 1755 1756 1757 1758 1759	P3YTIMOSA P3YTIMOCE P3YTIMAUSS P3YTIMFIJI P3YTIMOOCE P3YTIMNPER P5YBASPOP	Oceania And Other Australia Fiji Other Oceania And Other Non-Permanent Resident Total Population	Household Population by Total Immigrants and Place of Birth Household Population by Total Immigrants and Place of Birth Household Population by Total Immigrants and Place of Birth Household Population by Total Immigrants and Place of Birth




	Variable	Description	Category
1761	P5YBASHPOP	Total Household Population	Basics
1762	P5YBAS12P	Total Population 12 Year Or Over	Basics
1763	P5YBAS15P	Total Population 15 Years Or Over	Basics
	P5YBAS18P P5YBAS19P	Total Population 18 Years Or Over	Basics Basics
1766	P5YBAS19P	Total Population 19 Years Or Over Total Household Population 12 Years Or Over	Basics
	P5YBAS15HP	Total Household Population 15 Years Or Over	Basics
1768	P5YBAS18HP	Total Household Population 18 Years Or Over	Basics
1769	P5YBAS19HP	Total Household Population 19 Years Or Over	Basics
	P5YBASTNGH	Total Household Population 12 To 17	Basics
	P5YBASADUH	Total Household Population 25 To 64	Basics
1772	P5YBASCF	Total Census Families	Basics
1773	P5YBASCFH	Total Census Family Households	Basics
1774	P5YBASKID	Total Children Living In Households (Children At Home)	Basics
1775	P5YBASLF	Total Household Population 15 Years Or Over In The Labour Force	Basics
1776	P5YPTAPOP	Total Population	Total Population by Age
	P5YPTA_0_4	Total 0 To 4	Total Population by Age
	P5YPTA_5_9	Total 5 To 9	Total Population by Age
1779	P5YPTA1014	Total 10 To 14	Total Population by Age
	P5YPTA1519	Total 15 To 19	Total Population by Age
1781 1782	P5YPTA2024	Total 20 To 24	Total Population by Age
1783	P5YPTA2529 P5YPTA3034	Total 25 To 29	Total Population by Age
1784	P5YPTA3034 P5YPTA3539	Total 30 To 34  Total 35 To 39	Total Population by Age Total Population by Age
1785	P5YPTA4044	Total 40 To 44	Total Population by Age
1786	P5YPTA4549	Total 45 To 49	Total Population by Age
1787	P5YPTA5054	Total 50 To 54	Total Population by Age
1788	P5YPTA5559	Total 55 To 59	Total Population by Age
1789	P5YPTA6064	Total 60 To 64	Total Population by Age
1790	P5YPTA6569	Total 65 To 69	Total Population by Age
1791	P5YPTA7074	Total 70 To 74	Total Population by Age
1792	P5YPTA7579	Total 75 To 79	Total Population by Age
1793	P5YPTA8084	Total 80 To 84	Total Population by Age
1794	P5YPTA85P	Total 85 Or Older	Total Population by Age
1795	P5YPTAAVG	Average Age Of Total Population	Total Population by Age
1796	P5YPTAMED	Median Age Of Total Population	Total Population by Age
	P5YPMAPOP	Males	Male Population by Age
	P5YPMA_0_4	Males 0 To 4	Male Population by Age
1799	P5YPMA_5_9	Males 5 To 9	Male Population by Age
	P5YPMA1014	Males 10 To 14	Male Population by Age
1801 1802	P5YPMA1519 P5YPMA2024	Males 15 To 19	Male Population by Age
	P5YPMA2529	Males 20 To 24  Males 25 To 29	Male Population by Age  Male Population by Age
	P5YPMA3034	Males 30 To 34	Male Population by Age
1805	P5YPMA3539	Males 35 To 39	Male Population by Age
	P5YPMA4044	Males 40 To 44	Male Population by Age
	P5YPMA4549	Males 45 To 49	Male Population by Age
1808	P5YPMA5054	Males 50 To 54	Male Population by Age
1809	P5YPMA5559	Males 55 To 59	Male Population by Age
1810	P5YPMA6064	Males 60 To 64	Male Population by Age
1811	P5YPMA6569	Males 65 To 69	Male Population by Age
1812	P5YPMA7074	Males 70 To 74	Male Population by Age
1813	P5YPMA7579	Males 75 To 79	Male Population by Age
	P5YPMA8084	Males 80 To 84	Male Population by Age
	P5YPMA85P	Males 85 Or Older	Male Population by Age
	P5YPMAAVG	Average Age Of Male Population	Male Population by Age
	P5YPMAMED	Median Age Of Male Population	Male Population by Age
	P5YPFAPOP	Females CT- 4	Female Population by Age
	P5YPFA_0_4	Females 0 To 4	Female Population by Age
	P5YPFA_5_9 P5YPFA1014	Females 5 To 9	Female Population by Age
	P5YPFA1014 P5YPFA1519	Females 10 To 14  Females 15 To 19	Female Population by Age
	P5YPFA1519 P5YPFA2024	Females 20 To 24	Female Population by Age Female Population by Age
	P5YPFA2024 P5YPFA2529	Females 25 To 29	Female Population by Age
1825	P5YPFA3034	Females 30 To 34	Female Population by Age
	P5YPFA3539	Females 35 To 39	Female Population by Age
	P5YPFA4044	Females 40 To 44	Female Population by Age
1828	P5YPFA4549	Females 45 To 49	Female Population by Age
	P5YPFA5054	Females 50 To 54	Female Population by Age
	P5YPFA5559	Females 55 To 59	Female Population by Age
1831	P5YPFA6064	Females 60 To 64	Female Population by Age
1832	P5YPFA6569	Females 65 To 69	Female Population by Age
1833	P5YPFA7074	Females 70 To 74	Female Population by Age
1834	P5YPFA7579	Females 75 To 79	Female Population by Age
	P5YPFA8084	Females 80 To 84	Female Population by Age
	P5YPFA85P	Females 85 Or Older	Female Population by Age
	P5YPFAAVG	Average Age Of Female Population	Female Population by Age
1838	P5YPFAMED	Median Age Of Female Population	Female Population by Age
	P5YHTAHPOP	Household Population	Total Household Population by Age
	P5YHTA 0 4	Household Population 0 To 4	Total Household Population by Age




	Variable	Description	Category
1841	P5YHTA_5_9	Household Population 5 To 9	Total Household Population by Age
1842	P5YHTA1014	Household Population 10 To 14	Total Household Population by Age
1843	P5YHTA1519	Household Population 15 To 19	Total Household Population by Age
1844 1845	P5YHTA2024	Household Population 20 To 24	Total Household Population by Age Total Household Population by Age
1846	P5YHTA2529 P5YHTA3034	Household Population 25 To 29 Household Population 30 To 34	Total Household Population by Age
1847	P5YHTA3539	Household Population 35 To 39	Total Household Population by Age
1848	P5YHTA4044	Household Population 40 To 44	Total Household Population by Age  Total Household Population by Age
1849	P5YHTA4549	Household Population 45 To 49	Total Household Population by Age
1850	P5YHTA5054	Household Population 50 To 54	Total Household Population by Age
1851	P5YHTA5559	Household Population 55 To 59	Total Household Population by Age
1852	P5YHTA6064	Household Population 60 To 64	Total Household Population by Age
1853	P5YHTA6569	Household Population 65 To 69	Total Household Population by Age
1854	P5YHTA7074	Household Population 70 To 74	Total Household Population by Age
1855	P5YHTA7579	Household Population 75 To 79	Total Household Population by Age
1856	P5YHTA8084	Household Population 80 To 84	Total Household Population by Age
1857	P5YHTA85P	Household Population 85 Or Older	Total Household Population by Age
1858	P5YHTAAVG	Average Age Of Total Household Population	Total Household Population by Age
1859	P5YHTAMED	Median Age Of Total Household Population	Total Household Population by Age
1860	P5YHMAHPOP	Household Population Male	Male Household Population by Age
1861	P5YHMA_0_4	Household Population Male 0 To 4	Male Household Population by Age
1862	P5YHMA_5_9	Household Population Male 5 To 9	Male Household Population by Age
1863	P5YHMA1014	Household Population Male 10 To 14	Male Household Population by Age
1864	P5YHMA1519	Household Population Male 15 To 19	Male Household Population by Age
1865	P5YHMA2024 P5YHMA2529	Household Population Male 20 To 24	Male Household Population by Age
1866 1867	P5YHMA2529 P5YHMA3034	Household Population Male 25 To 29 Household Population Male 30 To 34	Male Household Population by Age
1867	P5YHMA3034 P5YHMA3539	Household Population Male 30 To 39	Male Household Population by Age Male Household Population by Age
1868	P5YHMA3539 P5YHMA4044	Household Population Male 40 To 44	Male Household Population by Age Male Household Population by Age
1869	P5YHMA4549	Household Population Male 45 To 49	Male Household Population by Age  Male Household Population by Age
1871	P5YHMA5054	Household Population Male 50 To 54	Male Household Population by Age
1872	P5YHMA5559	Household Population Male 55 To 59	Male Household Population by Age  Male Household Population by Age
1873	P5YHMA6064	Household Population Male 60 To 64	Male Household Population by Age
1874	P5YHMA6569	Household Population Male 65 To 69	Male Household Population by Age
1875	P5YHMA7074	Household Population Male 70 To 74	Male Household Population by Age
1876	P5YHMA7579	Household Population Male 75 To 79	Male Household Population by Age
1877	P5YHMA8084	Household Population Male 80 To 84	Male Household Population by Age
1878	P5YHMA85P	Household Population Male 85 Or Older	Male Household Population by Age
1879	P5YHMAAVG	Average Age Of Household Population Male	Male Household Population by Age
1880	P5YHMAMED	Median Age Of Household Population Male	Male Household Population by Age
1881	P5YHFAHPOP	Household Population Female	Female Household Population by Age
1882	P5YHFA_0_4	Household Population Female 0 To 4	Female Household Population by Age
1883	P5YHFA_5_9	Household Population Female 5 To 9	Female Household Population by Age
1884	P5YHFA1014	Household Population Female 10 To 14	Female Household Population by Age
1885	P5YHFA1519	Household Population Female 15 To 19	Female Household Population by Age
1886	P5YHFA2024	Household Population Female 20 To 24	Female Household Population by Age
1887	P5YHFA2529	Household Population Female 25 To 29	Female Household Population by Age
1888	P5YHFA3034	Household Population Female 30 To 34	Female Household Population by Age
1889	P5YHFA3539	·	Female Household Population by Age
1890	P5YHFA4044	Household Population Female 40 To 44	Female Household Population by Age
1891	P5YHFA4549	Household Population Female 45 To 49	Female Household Population by Age
1892	P5YHFA5054	Household Population Female 50 To 54	Female Household Population by Age
1893	P5YHFA5559	Household Population Female 55 To 59	Female Household Population by Age
	P5YHFA6064 P5YHFA6569	Household Population Female 60 To 64 Household Population Female 65 To 69	Female Household Population by Age Female Household Population by Age
1895 1896	P5YHFA6569 P5YHFA7074	Household Population Female 65 To 74	Female Household Population by Age Female Household Population by Age
1896	P5YHFA7074 P5YHFA7579	Household Population Female 70 To 74  Household Population Female 75 To 79	Female Household Population by Age Female Household Population by Age
1898	P5YHFA8084	Household Population Female 80 To 84	Female Household Population by Age
1899	P5YHFA85P	Household Population Female 85 Or Older	Female Household Population by Age
1900	P5YHFAAVG	Average Age Of Household Population Female	Female Household Population by Age
1901	P5YHFAMED	Median Age Of Household Population Female	Female Household Population by Age
1902	P5YMTNHHD	Total Households For Maintainer Ages	Households by Maintainer Age
1903	P5YMTN1524	Maintainers 15 To 24	Households by Maintainer Age
1904	P5YMTN2534	Maintainers 25 To 34	Households by Maintainer Age
1905	P5YMTN3544	Maintainers 35 To 44	Households by Maintainer Age
1906	P5YMTN4554	Maintainers 45 To 54	Households by Maintainer Age
1907	P5YMTN5564	Maintainers 55 To 64	Households by Maintainer Age
1908	P5YMTN6574	Maintainers 65 To 74	Households by Maintainer Age
1909	P5YMTN75P	Maintainers 75 Or Older	Households by Maintainer Age
1910	P5YMTNAVG	Average Maintainer Age	Households by Maintainer Age
1911	P5YMTNMED	Median Maintainer Age	Households by Maintainer Age
1912	P5YHSZHHD	Total Households For Household Size	Households by Size of Household
1913	P5YHSZ1PER	1 Person	Households by Size of Household
1914	P5YHSZ2PER	2 Persons	Households by Size of Household
1915	P5YHSZ3PER		Households by Size of Household
1916	P5YHSZ4PER	4 Persons	Households by Size of Household
1917	P5YHSZ5PER		Households by Size of Household
1918	P5YHSZTPER	Number Of Persons In Private Households	Households by Size of Household
1919	P5YHSZAVG		Households by Size of Household
1920	P5YHTYHHD	Total Households For Household Type	Households by Household Type




	Variable	Description	Category
1921	P5YHTYFHT	Total Family Households	Households by Household Type
1922	P5YHTY1FH	One-Family Households	Households by Household Type
1923	P5YHTYMFH	Multiple-Family Households	Households by Household Type
1924 1925	P5YHTYNFH P5YHTY1PH	Non-Family Households One-Person Households	Households by Household Type Households by Household Type
1925	P5YHTY1PH P5YHTYN65A	People 65 Years Or Over Living Alone	Households by Household Type
	P5YHTY2PPH	Two-Or-More-Person Households	Households by Household Type
1928	P5YMARHP15	Household Population 15 Years Or Over	Household Population 15 Years or Over by Marital Status
1929	P5YMARMCL	Married Or Living With A Common-Law Partner	Household Population 15 Years or Over by Marital Status
	P5YMARM	Married (And Not Separated)	Household Population 15 Years or Over by Marital Status
1931	P5YMARCL	Living Common Law	Household Population 15 Years or Over by Marital Status
1932	P5YMARNMCL	Not Married And Not Living With A Common-Law Partner	Household Population 15 Years or Over by Marital Status
1933	P5YMARSING	Single (Never Legally Married)	Household Population 15 Years or Over by Marital Status
1934	P5YMARSEP	Separated	Household Population 15 Years or Over by Marital Status
1935	P5YMARDIV	Divorced	Household Population 15 Years or Over by Marital Status
1936	P5YMARWID	Widowed	Household Population 15 Years or Over by Marital Status
1937	P5YCFSCF	Total Census Families	Census Families by Family Structure
	P5YCFSC	Total Couple Families	Census Families by Family Structure
1939	P5YCFSCNC	Without Children At Home	Census Families by Family Structure
	P5YCFSCWC	With Children At Home	Census Families by Family Structure
1941	P5YCFSC1C	1 Child	Census Families by Family Structure
1942 1943	P5YCFSC2C P5YCFSC3C	2 Children	Census Families by Family Structure Census Families by Family Structure
1943	P5YCFSC3C P5YCFSM	3 Or More Children  Married Couple Families	, ,
1944	P5YCFSMNC	Without Children At Home	Census Families by Family Structure Census Families by Family Structure
1945	P5YCFSMWC	With Children At Home With Children At Home	Census Families by Family Structure
1946	P5YCFSM1C	1 Child	Census Families by Family Structure  Census Families by Family Structure
	P5YCFSM2C	2 Children	Census Families by Family Structure
1949	P5YCFSM3C	3 Or More Children	Census Families by Family Structure
	P5YCFSCL	Common-Law Couple Families	Census Families by Family Structure
	P5YCFSCLNC	Without Children At Home	Census Families by Family Structure
1952	P5YCFSCLWC	With Children At Home	Census Families by Family Structure
	P5YCFSCL1C	1 Child	Census Families by Family Structure
1954	P5YCFSCL2C	2 Children	Census Families by Family Structure
1955	P5YCFSCL3C	3 Or More Children	Census Families by Family Structure
1956	P5YCFSLP	Total Lone-Parent Families	Census Families by Family Structure
1957	P5YCFSLP1C	1 Child	Census Families by Family Structure
1958	P5YCFSLP2C	2 Children	Census Families by Family Structure
1959	P5YCFSLP3C	3 Or More Children	Census Families by Family Structure
1960	P5YCFSFP	Female Parent Families	Census Families by Family Structure
1961	P5YCFSFP1C	1 Child	Census Families by Family Structure
1962	P5YCFSFP2C	2 Children	Census Families by Family Structure
1963	P5YCFSFP3C	3 Or More Children	Census Families by Family Structure
	P5YCFSMP	Male Parent Families	Census Families by Family Structure
1965	P5YCFSMP1C	1 Child	Census Families by Family Structure
	P5YCFSMP2C	2 Children	Census Families by Family Structure
1967	P5YCFSMP3C	3 Or More Children	Census Families by Family Structure
1968	P5YCFSNFP	Number Of Family Persons	Census Families by Family Structure
1969	P5YHFSCF	Total Courte Families	Census Family Households by Family Structure
1970	P5YHFSC DEVUESONG	Total Couple Families  Without Children At Home	Census Family Households by Family Structure
1971 1972	P5YHFSCNC P5YHFSCWC	Without Children At Home With Children At Home	Census Family Households by Family Structure Census Family Households by Family Structure
	P5YHFSCWC P5YHFSC1C	1 Child	Census Family Households by Family Structure  Census Family Households by Family Structure
	P5YHFSC2C	2 Children	Census Family Households by Family Structure  Census Family Households by Family Structure
	P5YHFSC3C	3 Or More Children	Census Family Households by Family Structure
	P5YHFSM	Married Couple Families	Census Family Households by Family Structure
	P5YHFSMNC	Without Children At Home	Census Family Households by Family Structure
	P5YHFSMWC	With Children At Home	Census Family Households by Family Structure
	P5YHFSM1C	1 Child	Census Family Households by Family Structure
1980	P5YHFSM2C	2 Children	Census Family Households by Family Structure
	P5YHFSM3C	3 Or More Children	Census Family Households by Family Structure
1982	P5YHFSCL	Common-Law Couple Families	Census Family Households by Family Structure
1983	P5YHFSCLNC	Without Children At Home	Census Family Households by Family Structure
1984	P5YHFSCLWC	With Children At Home	Census Family Households by Family Structure
1985	P5YHFSCL1C	1 Child	Census Family Households by Family Structure
1986	P5YHFSCL2C	2 Children	Census Family Households by Family Structure
	P5YHFSCL3C	3 Or More Children	Census Family Households by Family Structure
1988	P5YHFSLP	Total Lone-Parent Families	Census Family Households by Family Structure
1989	P5YHFSLP1C	1 Child	Census Family Households by Family Structure
1990	P5YHFSLP2C	2 Children	Census Family Households by Family Structure
1991	P5YHFSLP3C	3 Or More Children	Census Family Households by Family Structure
1992	P5YHFSFP	Female Parent Families	Census Family Households by Family Structure
1993	P5YHFSFP1C	1 Child	Census Family Households by Family Structure
1994	P5YHFSFP2C	2 Children	Census Family Households by Family Structure
1995	P5YHFSFP3C	3 Or More Children	Census Family Households by Family Structure
1996	P5YHFSMP	Male Parent Families	Census Family Households by Family Structure
1997	P5YHFSMP1C	1 Child	Census Family Households by Family Structure
1998	P5YHFSMP2C	2 Children	Census Family Households by Family Structure
	P5YHFSMP3C	3 Or More Children	Census Family Households by Family Structure
2000	P5YHFSWC	Number Of Family Persons	Census Family Households by Family Structure



Order  Or	
Dec	
Total Children At Home by Age	
Section	
Total Children Al Home by Age	
Special Content   Special Co	
Total Children At Home by Age   Total POINT   Total Poin	
SOTTON-MICE   Concept Private Deadings by France	
Description	
975790000000000000000000000000000000000	enure
STATEMENT   South Provided P	enure
SYSTYPHION   DOTAL HOUSENED FOR TOWN	enure
December	enure
SYSTYPSICE   Somple-Detached House   Occupied Private Dealings by Structure No.	tructure Type
Description	tructure Type
	tructure Type
2021   PSYSTYAPP   Apartment, Building That Is Fewer Plan Five Story   Occupied Private Detellings by Structure P; 2022   PSYSTYAPP   Apartment, Building That Is Fewer Plan Five Story   Occupied Private Detellings by Structure P; 2023   PSYSTYAPP   Apartment, Building That Is Fewer Plan Five Story   Occupied Private Detellings by Structure P; 2024   PSYSTYCHIR   Occupied P; 202	tructure Type
DOCUMENT	tructure Type
2022   PSYSTYAPUS   Apartment, Building That Has Fewer Than Five Sory   Occupied Private Develling by Structure P;   Occupied Private Develling By Structu	
2022   PSYSTYAPUS   Apartment, Building That Has Fewer Than Five Sory   Occupied Private Develling by Structure P;   Occupied Private Develling By Structu	
2022 PSYNTOHEN Ober Debuting Types Occupied Private Develling by Structure 1, 2025 PSYNTOHEN Other Develling by Structure 1, 2025 PSYNTOHEN Ober Single Attached House Occupied Private Develling by Structure 1, 2025 PSYNTOHEN Ober Single Attached House Occupied Private Develling by Structure 1, 2027 PSYNTHOME Household Income 550,000 to \$35,999 (Constant Year 2020 5) Households by Income (Constant Year) Occupied Private Develling by Structure 1, 2022 PSYNTHOME Household Income 550,000 to \$35,999 (Constant Year 2020 5) Households by Income (Constant Year) Occupied Private Develling By Income (Develling Year) Occupied Private Develling By Income (D	
2022   PSYSTYCHE   Other Dealing Types   Occupied Private Dealing by Structure   Psystymy   Occupied Private Dealing by Structure   Occupied Private Dealing by Stru	
2025   PSYSTIOATT	
Decupied Private Dwelling   Decupied Private Dwelling   Decupied Private Dwelling   Decupied Structure Ty	
	71
2020   PSYNRIB060   Household Income \$0.000 To \$59.999 (Constant Year 2020 S)   Households by Income (Constant Year) 2023   PSYNRIB080   Household Income \$0.000 To \$57.999 (Constant Year 2020 S)   Households by Income (Constant Year) 2023   PSYNRIB080   Household Income \$0.000 To \$79.999 (Constant Year 2020 S)   Households by Income (Constant Year) 2023   PSYNRIB00   Household Income \$100.000 To \$79.999 (Constant Year) 2020 S)   Households by Income (Constant Year) 2023   PSYNRIB00   Household Income \$100.000 To \$124.999 (Constant Year) 2020 S)   Household Syncome (Constant Year) 2020 S)   Household Income \$100.000 To \$124.999 (Constant Year) 2020 S)   Household Syncome (Constant Year) 2021 S)   Household Syncome (Constant Year) 2021 Synthiation (Constant Year) 2021 S)   Household Syncome (Constant Year) 2021 Synthiation (Constant Year) 2021 S)   Household Synthiation (Co	•
PSYNRHARGO	
2031   PSYNRIBOR   Household Income \$0,000 To \$79.99 (Constant Year (200.5)   Households by Income (Constant Year) (200.5)   Households by Income (Constant Year) (200.5)   Households by Income (Constant Year) (200.5)   Household Income \$10,000 To \$29.999 (Constant Year) (200.5)   Household Income \$10,000 To \$21.999 (Constant Year) (200.5)   Household Income \$10.000 To	•
BOYHRILDOP	•
BYMERIX15   Household income \$100,000 To \$124,999 (Constant Year 2020 5)   Household by Income (Constant Year)	
PSYMERIZOD   Household Income \$125,000 To \$139,999 (Constant Year 2020 \$)   Households by Income (Constant Year)	
PSYMERIZOD	
PSYMERIZOOP Household Income \$20,000 or Over (Constant Year 2020 \$)  PSYMERIZOOP Household Income \$200,000 or Over (Constant Year 2020 \$)  PSYMERIZOOP Household Income \$20,000 or Over (Constant Year 2020 \$)  PSYMERIZOOP Household Income \$20,000 or Over (Constant Year 2020 \$)  PSYMERIZOOP Household Income (Constant Year 2020 \$)  PSYMERIZOOP Mouseholds by Income (Constant Year 2020 \$)  PSYMERIZOOP Mouseholds by Income (Constant Year 2020 \$)  PSYMERIZOOP Mousehold Spy Income (Constant Year 2020 \$)  PSYMERIZOOP Mousehold Income \$20,000 To \$19,999 (Current Year \$)  PSYMERIZOOP Mousehold Income \$20,000 To \$39,999 (Current Year \$)  PSYMERIZOOP Mousehold Income \$20,000 To \$59,999 (Current Year \$)  PSYMERIZOOP Mousehold Income \$20,000 To \$59,999 (Current Year \$)  PSYMERIZOOP Mousehold Income \$20,000 To \$59,999 (Current Year \$)  PSYMERIZOOP Mousehold Income \$20,000 To \$59,999 (Current Year \$)  PSYMERIZOOP Mousehold Income \$20,000 To \$59,999 (Current Year \$)  PSYMERIZOOP Mousehold Income \$20,000 To \$59,999 (Current Year \$)  PSYMERIZOOP Mousehold Income \$20,000 To \$20,999 (Current Year \$)  PSYMERIZOOP Mousehold Income \$20,000 To \$20,999 (Current Year \$)  PSYMERIZOOP Mousehold Income \$100,000 Or Over (Current Year \$)  PSYMERIZOOP Mousehold Income \$100,000 To \$20,000 To \$2	
PSYHRIX300	
PSYMINIZOD   Household Income \$300,000 or Over (Constant Year 2020 \$)   Households by Income (Constant Year)	
SYMRIANG   Average Household Income (Constant Year 2000 S)   Households by Income (Constant Year) 2011   SYMRIANG   Aggregate Household income (Constant Year 2000 S)   Households by Income (Constant Year) 2042   PSYMRIAGG   Aggregate Household Income (Constant Year 2020 S)   Households by Income (Current Year)   Households Dynation	
SYMRIMED   Median Household Income (Constant Year 200 S)   Households by Income (Constant Year)	
PSYHRIAGG   Aggregate Household Income (Constant Year 2020 S)	
BYHNIHHO   Total Households   Households by Income (Current Year)	•
SYHNI D20	
PSYHNIZO40   Household income \$20,000 To \$39,999 (current Year \$)   Households by Income (current Year)	•
PSYHNIA050   Household Income \$40,000 To \$59,999 (Current Year \$)   Households by Income (Current Year)	
PSYHNIKOSO	
PSYHNIX100   Household Income \$80,000 To \$99,999 (Current Year \$)   Households by Income (Current Year)	/ear)
PSYHNI10DP	/ear)
PSYHNIX125	/ear)
PSYHNIXI50	/ear)
PSYHNIX200 Household Income \$150,000 To \$199,999 (Current Year \$) Households by Income (Current Year) Household Income \$200,000 or Over (Current Year \$) Households by Income (Current Year) 2053 PSYHNIX300 Household Income \$200,000 to \$299,999 (Current Year \$) Households by Income (Current Year) 2055 PSYHNIX300 Household Income \$300,000 Or Over (Current Year \$) Households by Income (Current Year) 2056 PSYHNIX300 Household Income (Current Year \$) Households by Income (Current Year) 2057 PSYHNIX40 Average Household Income (Current Year \$) Households by Income (Current Year) 2058 PSYHNIX40 Average Household Income (Current Year \$) Households by Income (Current Year) 2059 PSYHNIX40 Average Household Income (Current Year \$) Households by Income (Current Year) 2059 PSYHNIX40 Average Household Income (Current Year \$) Households by Income (Current Year) 2059 PSYEDUHP15 Household Population 15 Years or Over by Household Population 15 Years or Over by 2060 PSYEDUHP15 Household Population 15 Years or Over by 2061 PSYEDUHSCE High School Certificate Or Equivalent Household Population 15 Years or Over by 2062 PSYEDUATCD Apprenticeship Or Trades Certificate Or Diploma Household Population 15 Years or Over by 2063 PSYEDUUOL 2064 PSYEDUUDB University Certificate Or Diploma Below Bachelor Household Population 15 Years or Over by 2065 PSYEDUUDB University Opere Household Population 15 Years or Over by 2066 PSYEDUUDB Bachelor's Degree Household Population 15 Years or Over by 2067 PSYEDUUDB Bachelor's Degree Household Population 15 Years or Over by 2068 PSYEDUUDB Bachelor's Household Population 15 Years or Over by 2070 PSYACTIMIF In The Labour Force Household Population 15 Years or Over by 2071 PSYACTIMIP Unemployed Household Population 15 Years or Over by 2071 PSYACTIMIP Unemployed Household Population 15 Years or Over by 2072 PSYACTIMIP Unemployed Household Population 15 Years or Over by 2073 PSYACTIMIP Household Population 15 Years or Over by 2074 PSYACTIMIP Household Population 15 Years or Over by 2075 PSYACTIMIP Household Popul	/ear)
PSYHNIZOOP Household Income \$200,000 Or Over (Current Year \$)  Households by Income (Current Year)  Household Population 15 Years or Over by	/ear)
PSYHNIX300 Household Income \$200,000 to \$299,999 (Current Year \$) Households by Income (Current Year) PSYHNIMED Median Household Income (Current Year) Households by Income (Current Year) Household Population 15 Years or Over by PSYEDUHP15 Household Population 15 Years or Over by Household Population 15 Years or Over by Household Population 15 Years or Over by PSYEDUHSCE High School Certificate Or Equivalent Household Population 15 Years or Over by Display PSYEDUATED Apprenticeship or Trades Certificate Or Diploma Household Population 15 Years or Over by Display PSYEDUATED Household Population 15 Years or Over by Display PSYEDUATED Household Population 15 Years or Over by Display PSYEDUATED Household Population 15 Years or Over by Display PSYEDUATED Household Population 15 Years or Over by Display PSYEDUATED Household Population 15 Years or Over by Display PSYEDUATED Household Population 15 Years or Over by Household Population 15 Years or Over by Display PSYACTIENT Household Population 15 Years or Over by Display PSYACTIENT Household Population 15 Years or Over by Display PSYACTIENT Household Population 15 Years or Over by Display PSYACTIENT Household Population 15 Years or Over by Display PSYACTIENT Household Population 15 Years or Over by Display PSYACTIENT Household Population 15 Years or Over by Display PSYACTIENT Household Population 15 Years or Over by Display PSYACTIENT Household Population 15 Years or Over by Display PSYACTIENT Household	fear)
P5YHNI300P   Household Income \$300,000 Or Over (Current Year \$)   Households by Income (Current Year)	fear)
PSYHNIAVG	Year)
PSYHNIAVG	
PSYHNIMED   Median Household Income (Current Year \$)   Households by Income (Current Year)	
PSYFNIAGG   Aggregate Household Income (Current Year \$)   Households by Income (Current Year)	/ear)
PSYEDUHP15	
PSYEDUNCDD   No Certificate, Diploma Or Degree   Household Population 15 Years or Over by 2061   PSYEDUHSCE   High School Certificate Or Equivalent   Household Population 15 Years or Over by 2062   PSYEDUATCD   Apprenticeship Or Trades Certificate Or Diploma   Household Population 15 Years or Over by 2063   PSYEDUCOLL   College, CEGEP Or Other Non-University Certificate Or Diploma   Household Population 15 Years or Over by 2064   PSYEDUUDBB   University Certificate Or Diploma Below Bachelor   Household Population 15 Years or Over by 2065   PSYEDUUDB   University Degree   Household Population 15 Years or Over by 2066   PSYEDUUDBD   Bachelor's Degree   Household Population 15 Years or Over by 2066   PSYEDUUDBP   Above Bachelor's   Household Population 15 Years or Over by 2068   PSYACTHPL   Household Population 15 Years or Over by 2069   PSYACTHPL   Household Population 15 Years or Over by 2069   PSYACTHPL   Household Population 15 Years or Over by 2069   PSYACTHPL   Household Population 15 Years or Over by 2070   PSYACTEMP   Employed   Household Population 15 Years or Over by 2071   PSYACTUMP   Unemployed   Household Population 15 Years or Over by 2072   PSYACTUMP   Unemployed   Household Population 15 Years or Over by 2073   PSYACTER   Participation Rate   Household Population 15 Years or Over by 2074   PSYACTER   Employment Rate   Household Population 15 Years or Over by 2075   PSYACTUMP   Unemployment Rate   Household Population 15 Years or Over by 2076   PSYACTUMP   Household Population 15 Years or Over by 2076   PSYACTUMP   Unemployment Rate   Household Population 15 Years or Over by 2076   PSYACTUMP   Household Population 15 Years or Over by 2076   PSYACTUMP   Household Population 15 Years or Over by 2076   PSYACTUMP   Household Population 15 Years or Over by 2077   PSYCWT   Household Population 15 Years or Over by 2077   PSYCWT   Household Population 15 Years or Over by 2077   PSYCWT   Household Population 15 Years or Over by 2077   PSYCWT   Household Population 15 Years or Over by 2077   PSYCWT   Househ	
PSYEDUHSCE	
Apprenticeship Or Trades Certificate Or Diploma   Household Population 15 Years or Over by 2063   PSYEDUCOLL   College, CEGEP Or Other Non-University Certificate Or Diploma   Household Population 15 Years or Over by 2064   PSYEDUUDBB   University Certificate Or Diploma Below Bachelor   Household Population 15 Years or Over by 2065   PSYEDUUD   University Degree   Household Population 15 Years or Over by 2066   PSYEDUUDBD   Bachelor's Degree   Household Population 15 Years or Over by 2067   PSYEDUUDBP   Above Bachelor's   Household Population 15 Years or Over by 2068   PSYACTHPL   Household Population 15 Years or Over by 2068   PSYACTHPL   Household Population 15 Years or Over by 2069   PSYACTINEF   In The Labour Force   Household Population 15 Years or Over by 2070   PSYACTEMP   Employed   Household Population 15 Years or Over by 2071   PSYACTURMP   Unemployed   Household Population 15 Years or Over by 2072   PSYACTNOLF   Not In The Labour Force   Household Population 15 Years or Over by 2073   PSYACTRR   Participation Rate   Household Population 15 Years or Over by 2074   PSYACTRR   Employment Rate   Household Population 15 Years or Over by 2076   PSYACTUR   Unemployment Rate   Household Population 15 Years or Over by 2076   PSYACTUR   Unemployment Rate   Household Population 15 Years or Over by 2076   PSYACTUR   Household Population 15 Years or Over by 2076   PSYACTUR   Household Population 15 Years or Over by 2076   PSYACTUR   Household Population 15 Years or Over by 2076   PSYACTUR   Household Population 15 Years or Over by 2077   PSYCWT   In the Labour Force For Class of Worker   Household Population 15 Years or Over by 2077   PSYCWT   In the Labour Force For Class of Worker   Household Population 15 Years or Over by 2077   PSYCWT   In the Labour Force For Class of Worker   Household Population 15 Years or Over by 2077   PSYCWT   In the Labour Force For Class of Worker   Household Population 15 Years or Over by 2077   PSYCWT   In the Labour Force For Class of Worker   Household Population 15 Years or Ove	
2063   PSYEDUCOLL   College, CEGEP Or Other Non-University Certificate Or Diploma   Household Population 15 Years or Over by	
PSYEDUUDBB	
2065PSYEDUUDUniversity DegreeHousehold Population 15 Years or Over by2066PSYEDUUDBDBachelor's DegreeHousehold Population 15 Years or Over by2067PSYEDUUDBPAbove Bachelor'sHousehold Population 15 Years or Over by2068PSYACTHPLHousehold Population 15 Years or Over by2069PSYACTINLFIn The Labour ForceHousehold Population 15 Years or Over by2070PSYACTEMPEmployedHousehold Population 15 Years or Over by2071PSYACTUREMPUnemployedHousehold Population 15 Years or Over by2072PSYACTNOLFNot In The Labour ForceHousehold Population 15 Years or Over by2073PSYACTRRParticipation RateHousehold Population 15 Years or Over by2074PSYACTEREmployment RateHousehold Population 15 Years or Over by2075PSYACTURUnemployment RateHousehold Population 15 Years or Over by2076PSYCWHPLHousehold Population 15 Years or Over by2077PSYCWTIn the Labour Force For Class of WorkerHousehold Population 15 Years or Over by	
2066   PSYEDUUDBD   Bachelor's Degree   Household Population 15 Years or Over by	
2067     PSYEDUUDBP     Above Bachelor's     Household Population 15 Years or Over by       2068     PSYACTHPL     Household Population 15 Years or Over by       2069     PSYACTINLF     In The Labour Force     Household Population 15 Years or Over by       2070     PSYACTEMP     Employed     Household Population 15 Years or Over by       2071     PSYACTUEMP     Unemployed     Household Population 15 Years or Over by       2072     PSYACTNOLF     Not In The Labour Force     Household Population 15 Years or Over by       2073     PSYACTPR     Participation Rate     Household Population 15 Years or Over by       2074     PSYACTER     Employment Rate     Household Population 15 Years or Over by       2075     PSYACTUR     Unemployment Rate     Household Population 15 Years or Over by       2076     PSYCWHPL     Household Population 15 Years or Over by       2077     PSYCWT     In the Labour Force For Class of Worker     Household Population 15 Years or Over by	
2068     P5YACTHPL     Household Population 15 Years or Over by       2069     P5YACTINIF     In The Labour Force     Household Population 15 Years or Over by       2070     P5YACTINIF     In The Labour Force     Household Population 15 Years or Over by       2071     P5YACTEMP     Unemployed     Household Population 15 Years or Over by       2072     P5YACTOLEMP     Not In The Labour Force     Household Population 15 Years or Over by       2073     P5YACTER     Participation Rate     Household Population 15 Years or Over by       2074     P5YACTER     Employment Rate     Household Population 15 Years or Over by       2075     P5YACTUR     Unemployment Rate     Household Population 15 Years or Over by       2076     P5YCWHPL     Household Population 15 Years or Over by       2077     P5YCWT     In the Labour Force For Class of Worker     Household Population 15 Years or Over by	•
2069P5YACTINLFIn The Labour ForceHousehold Population 15 Years or Over by2070P5YACTEMPEmployedHousehold Population 15 Years or Over by2071P5YACTUMPPUnemployedHousehold Population 15 Years or Over by2072P5YACTNOLFNot In The Labour ForceHousehold Population 15 Years or Over by2073P5YACTPRParticipation RateHousehold Population 15 Years or Over by2074P5YACTEREmployment RateHousehold Population 15 Years or Over by2075P5YACTURUnemployment RateHousehold Population 15 Years or Over by2076P5YCWHPLHousehold Population 15 Years or Over by2077P5YCWTIn the Labour Force For Class of WorkerHousehold Population 15 Years or Over by	
2070     P5YACTEMP     Employed     Household Population 15 Years or Over by       2071     P5YACTUEMP     Unemployed     Household Population 15 Years or Over by       2072     P5YACTNOLF     Not In The Labour Force     Household Population 15 Years or Over by       2073     P5YACTPR     Participation Rate     Household Population 15 Years or Over by       2074     P5YACTR     Employment Rate     Household Population 15 Years or Over by       2075     P5YACTUR     Unemployment Rate     Household Population 15 Years or Over by       2076     P5YCWHPL     Household Population 15 Years or Over by       2077     P5YCWT     In the Labour Force For Class of Worker     Household Population 15 Years or Over by	•
2071     PSYACTUEMP     Unemployed     Household Population 15 Years or Over by       2072     PSYACTNOLF     Not In The Labour Force     Household Population 15 Years or Over by       2073     PSYACTPR     Participation Rate     Household Population 15 Years or Over by       2074     PSYACTER     Employment Rate     Household Population 15 Years or Over by       2075     PSYACTUR     Unemployment Rate     Household Population 15 Years or Over by       2076     PSYCWHPL     Household Population 15 Years or Over by       2077     PSYCWT     In the Labour Force For Class of Worker     Household Population 15 Years or Over by	
2072     PSYACTNOLF     Not In The Labour Force     Household Population 15 Years or Over by       2073     PSYACTPR     Participation Rate     Household Population 15 Years or Over by       2074     PSYACTER     Employment Rate     Household Population 15 Years or Over by       2075     PSYACTUR     Unemployment Rate     Household Population 15 Years or Over by       2076     PSYCWHPL     Household Population 15 Years or Over by       2077     PSYCWT     In the Labour Force For Class of Worker     Household Population 15 Years or Over by	
2073PSYACTPRParticipation RateHousehold Population 15 Years or Over by2074PSYACTEREmployment RateHousehold Population 15 Years or Over by2075PSYACTURUnemployment RateHousehold Population 15 Years or Over by2076PSYCWHPLHousehold Population 15 Years or Over by2077PSYCWTIn the Labour Force For Class of WorkerHousehold Population 15 Years or Over by	
2074     PSYACTER     Employment Rate     Household Population 15 Years or Over by       2075     PSYACTUR     Unemployment Rate     Household Population 15 Years or Over by       2076     PSYCWHPL     Household Population 15 Years or Over by       2077     PSYCWT     In the Labour Force For Class of Worker     Household Population 15 Years or Over by       4077     Household Population 15 Years or Over by       4078     Household Population 15 Years or Over by       4079     Household Population 15 Years or Over by	
2075     PSYACTUR     Unemployment Rate     Household Population 15 Years or Over by       2076     PSYCWHPL     Household Population 15 Years or Over by       2077     PSYCWT     In the Labour Force For Class of Worker     Household Population 15 Years or Over by       4     Household Population 15 Years or Over by       4     Household Population 15 Years or Over by       4     Household Population 15 Years or Over by	
2076     PSYCWHPL     Household Population 15 Years Or Over For Class of Worker     Household Population 15 Years or Over by       2077     PSYCWT     In the Labour Force For Class of Worker     Household Population 15 Years or Over by	
2077 P5YCWT In the Labour Force For Class of Worker Household Population 15 Years or Over by	
2078 PSYCWEMP Employee Household Population 15 Years or Over by	
2079 PSYCWPSEI Self-employed Household Population 15 Years or Over by	
2080 P5YVISHPOP Household Population For Visible Minority Household Population by Visible Minority	Minority Status



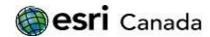
Ordor	Variable	Programtica	Catagony
Order 2081	Variable P5YVISVM	Description Visible Minority Total	Category Household Population by Visible Minority Status
2082	P5YVISCHIN	Visible Minority Chinese	Household Population by Visible Minority Status
2083	P5YVISSA	Visible Minority South Asian	Household Population by Visible Minority Status
2084	P5YVISBLCK	Visible Minority Black	Household Population by Visible Minority Status
2085	P5YVISFILI	Visible Minority Filipino	Household Population by Visible Minority Status
2086	P5YVISLAM	Visible Minority Latin American	Household Population by Visible Minority Status
2087	P5YVISSEA	Visible Minority Southeast Asian	Household Population by Visible Minority Status
2088	P5YVISARAB	Visible Minority Arab	Household Population by Visible Minority Status
2089	P5YVISWA	Visible Minority West Asian	Household Population by Visible Minority Status
	P5YVISKOR P5YVISKOR	Visible Minority Korean	Household Population by Visible Minority Status
2091	P5YVISJAPA	Visible Minority Japanese	Household Population by Visible Minority Status
2092	P5YVISOVM	Visible Minority All Other Visible Minorities	Household Population by Visible Minority Status
	P5YVISMVM	Visible Minority Multiple Visible Minorities	Household Population by Visible Minority Status
2094	P5YVISNVM	Visible Minority Not A Visible Minority	Household Population by Visible Minority Status
2095 2096	P5YMOTHPOP P5YMOTSING	Household Population For Mother Tongue	Household Population by Mother Tongue
2096	P5YMOTENGL	Total Single Response English	Household Population by Mother Tongue  Household Population by Mother Tongue
2098	P5YMOTEREN	French	Household Population by Mother Tongue
	P5YMOTNOFF	Total Non-Official	Household Population by Mother Tongue
2100	P5YMOTITAL	Italian	Household Population by Mother Tongue
2101	P5YMOTGERM	German	Household Population by Mother Tongue
2102	P5YMOTPANJ	Panjabi	Household Population by Mother Tongue
2103	P5YMOTCANT	Cantonese	Household Population by Mother Tongue
2104	P5YMOTSPAN	Spanish	Household Population by Mother Tongue
2105	P5YMOTARAB	Arabic	Household Population by Mother Tongue
2106	P5YMOTTAGA	Tagalog	Household Population by Mother Tongue
2107	P5YMOTPORT	Portuguese	Household Population by Mother Tongue
	P5YMOTPOLI	Polish	Household Population by Mother Tongue
2109	P5YMOTMAND	Mandarin	Household Population by Mother Tongue
	P5YMOTCHIN	Chinese N.O.S	Household Population by Mother Tongue
2111	P5YMOTURDU	Urdu	Household Population by Mother Tongue
2112	P5YMOTVIET P5YMOTVIET	Vietnamese	Household Population by Mother Tongue
2113	P5YMOTUKRA	Ukrainian	Household Population by Mother Tongue
2114	P5YMOTPERS	Persian	Household Population by Mother Tongue
2115	P5YMOTRUSS	Russian	Household Population by Mother Tongue
	P5YMOTDUTC	Dutch	Household Population by Mother Tongue
2117	P5YMOTKORE P5YMOTKORE	Korean	Household Population by Mother Tongue
	P5YMOTGREE	Greek	Household Population by Mother Tongue
2119	P5YMOTTAMI	Tamil	Household Population by Mother Tongue
2120	P5YMOTGUJA	Gujarati	Household Population by Mother Tongue
	P5YMOTROMA	Romanian	Household Population by Mother Tongue
2122	P5YMOTHIND	Hindi	Household Population by Mother Tongue
	P5YMOTHUNG P5YMOTCROA	Hungarian Croatian	Household Population by Mother Tongue Household Population by Mother Tongue
	P5YMOTCREO	Creoles	Household Population by Mother Tongue
2126	P5YMOTSERB	Serbian	Household Population by Mother Tongue
2127	P5YMOTBENG	Bengali	Household Population by Mother Tongue
	P5YMOTJAPA	Japanese	Household Population by Mother Tongue
2129	P5YMOTTURK	Turkish	Household Population by Mother Tongue
2130	P5YMOTCZEC	Czech	Household Population by Mother Tongue
	P5YMOTSOMA	Somali	Household Population by Mother Tongue
2132	P5YMOTABOR	Indigenous Languages	Household Population by Mother Tongue
2133	P5YMOTOTHR	Other Languages	Household Population by Mother Tongue
2134	P5YMOTMULT	Multiple Languages	Household Population by Mother Tongue
	P5YMOTENFR	English & French	Household Population by Mother Tongue
	P5YMOTENON	English & Non-Official	Household Population by Mother Tongue
	P5YMOTFNON	French & Non-Official	Household Population by Mother Tongue
	P5YMOTEFNO	English & French & Non-Official	Household Population by Mother Tongue
	P5YTIMHPOP	Total Household Population	Household Population by Total Immigrants and Place of Birth
2140	P5YTIMNI	Non-Immigrant Section 2015	Household Population by Total Immigrants and Place of Birth
	P5YTIMNIIN	Non-Immigrant In Province Of Birth	Household Population by Total Immigrants and Place of Birth
	P5YTIMNIOS	Non-Immigrant Outside Province Of Birth	Household Population by Total Immigrants and Place of Birth
2143	P5YTIMIMGT	Total Immigrant	Household Population by Total Immigrants and Place of Birth
	P5YTIMAM	Americas	Household Population by Total Immigrants and Place of Birth
2145	P5YTIMNAM	North America	Household Population by Total Immigrants and Place of Birth
2146	P5YTIMUSA	United States	Household Population by Total Immigrants and Place of Birth
	P5YTIMONAM DEVTIMONAM	Other North America	Household Population by Total Immigrants and Place of Birth
2148	PSYTIMCAM	Central America	Household Population by Total Immigrants and Place of Birth
	P5YTIMELSA P5YTIMMEXI	El Salvador	Household Population by Total Immigrants and Place of Birth
	P5YTIMOCAM	Mexico Other Central America	Household Population by Total Immigrants and Place of Birth
2151	i	Other Central America	Household Population by Total Immigrants and Place of Birth Household Population by Total Immigrants and Place of Birth
2152	P5YTIMCB P5YTIMCUBA	Caribbean And Bermuda Cuba	•
	P5YTIMCUBA P5YTIMHAIT	Cupa Haiti	Household Population by Total Immigrants and Place of Birth Household Population by Total Immigrants and Place of Birth
	P5YTIMHATI P5YTIMJAMA	Jamaica	Household Population by Total Immigrants and Place of Birth Household Population by Total Immigrants and Place of Birth
	P5YTIMTRIN	Trinidad And Tobago	Household Population by Total Immigrants and Place of Birth  Household Population by Total Immigrants and Place of Birth
	P5YTIMOCB	Other Caribbean And Bermuda	Household Population by Total Immigrants and Place of Birth Household Population by Total Immigrants and Place of Birth
2157	P5YTIMSAM	South America	Household Population by Total Immigrants and Place of Birth
2159	P5YTIMBRAZ	Brazil	Household Population by Total Immigrants and Place of Birth
	P5YTIMCHIL	Chile	Household Population by Total Immigrants and Place of Birth



		Description	Category
2161	P5YTIMCOLO P5YTIMCUIVA	Colombia	Household Population by Total Immigrants and Place of Birth
2162 2163	P5YTIMGUYA P5YTIMPERU	Guyana Peru	Household Population by Total Immigrants and Place of Birth Household Population by Total Immigrants and Place of Birth
2164	PSYTIMPERO	Venezuela	Household Population by Total Immigrants and Place of Birth
2165	P5YTIMOSAM	Other South America	Household Population by Total Immigrants and Place of Birth
2166	P5YTIMEU	Europe	Household Population by Total Immigrants and Place of Birth
2167	P5YTIMWEU	Western Europe	Household Population by Total Immigrants and Place of Birth
2168	P5YTIMFRAN	France	Household Population by Total Immigrants and Place of Birth
2169	P5YTIMGERM	Germany	Household Population by Total Immigrants and Place of Birth
2170	P5YTIMNETH	Netherlands	Household Population by Total Immigrants and Place of Birth
2171	P5YTIMOWEU	Other Western Europe	Household Population by Total Immigrants and Place of Birth
2172 2173	P5YTIMEEU	Eastern Europe	Household Population by Total Immigrants and Place of Birth
2173	P5YTIMCZEC P5YTIMHUNG	Czech Republic Hungary	Household Population by Total Immigrants and Place of Birth Household Population by Total Immigrants and Place of Birth
2175	PSYTIMMOLD	Moldova	Household Population by Total Immigrants and Place of Birth
2176	P5YTIMPOLA	Poland	Household Population by Total Immigrants and Place of Birth
2177	P5YTIMROMA	Romania	Household Population by Total Immigrants and Place of Birth
2178	P5YTIMRUSS	Russia	Household Population by Total Immigrants and Place of Birth
2179	P5YTIMUKRA	Ukraine	Household Population by Total Immigrants and Place of Birth
2180	P5YTIMOEEU	Other Eastern Europe	Household Population by Total Immigrants and Place of Birth
2181	P5YTIMNEU	Northern Europe	Household Population by Total Immigrants and Place of Birth
2182	P5YTIMUK	United Kingdom	Household Population by Total Immigrants and Place of Birth
2183 2184	P5YTIMIREL P5YTIMONEU	Ireland Other Northern Furone	Household Population by Total Immigrants and Place of Birth Household Population by Total Immigrants and Place of Birth
2184	PSYTIMONEU	Other Northern Europe Southern Europe	Household Population by Total Immigrants and Place of Birth
2186	PSYTIMGREE	Greece	Household Population by Total Immigrants and Place of Birth
2187	P5YTIMITAL	Italy	Household Population by Total Immigrants and Place of Birth
2188	P5YTIMPORT	Portugal	Household Population by Total Immigrants and Place of Birth
2189	P5YTIMBOSN	Bosnia Herzegovina	Household Population by Total Immigrants and Place of Birth
2190	P5YTIMCROA	Croatia	Household Population by Total Immigrants and Place of Birth
2191	P5YTIMSERB	Serbia	Household Population by Total Immigrants and Place of Birth
2192	P5YTIMOSEU	Other Southern Europe	Household Population by Total Immigrants and Place of Birth
2193	P5YTIMAF	Africa	Household Population by Total Immigrants and Place of Birth
2194 2195	P5YTIMWAF P5YTIMCOTE	Western Africa Côte d'Ivoire	Household Population by Total Immigrants and Place of Birth Household Population by Total Immigrants and Place of Birth
2196	P5YTIMGHAN	Ghana	Household Population by Total Immigrants and Place of Birth
2197	P5YTIMNIGE	Nigeria	Household Population by Total Immigrants and Place of Birth
2198	P5YTIMOWAF	Other Western Africa	Household Population by Total Immigrants and Place of Birth
2199	P5YTIMEAF	Eastern Africa	Household Population by Total Immigrants and Place of Birth
2200	P5YTIMERIT	Eritrea	Household Population by Total Immigrants and Place of Birth
2201	P5YTIMETHI	Ethiopia	Household Population by Total Immigrants and Place of Birth
2202	P5YTIMKENY	Kenya	Household Population by Total Immigrants and Place of Birth
2203	P5YTIMSOMA	Somalia	Household Population by Total Immigrants and Place of Birth
2204	PSYTIMTANZ	Tanzania	Household Population by Total Immigrants and Place of Birth
2205 2206	P5YTIMOEAF P5YTIMCAF	Other Eastern Africa Central Africa	Household Population by Total Immigrants and Place of Birth Household Population by Total Immigrants and Place of Birth
2207	P5YTIMCAME	Cameroon	Household Population by Total Immigrants and Place of Birth
2208	P5YTIMCONG	Congo, The Democratic Republic of The	Household Population by Total Immigrants and Place of Birth
2209	P5YTIMCAFO	Other Central Africa	Household Population by Total Immigrants and Place of Birth
2210	P5YTIMNAF	Northern Africa	Household Population by Total Immigrants and Place of Birth
2211	P5YTIMALGE	Algeria	Household Population by Total Immigrants and Place of Birth
2212	P5YTIMEGYP	Egypt	Household Population by Total Immigrants and Place of Birth
2213	P5YTIMMORO	Morocco	Household Population by Total Immigrants and Place of Birth
	P5YTIMTUNI DEVTIMONAE	Tunisia Other Northern Africa	Household Population by Total Immigrants and Place of Birth
2215 2216	P5YTIMONAF P5YTIMSAF	Other Northern Africa Southern Africa	Household Population by Total Immigrants and Place of Birth Household Population by Total Immigrants and Place of Birth
2216	P5YTIMSAFR	South Africa	Household Population by Total Immigrants and Place of Birth
2218	P5YTIMOSAF	Other Southern Africa	Household Population by Total Immigrants and Place of Birth
2219	P5YTIMA	Asia	Household Population by Total Immigrants and Place of Birth
2220	P5YTIMWCA	West Central Asia And Middle East	Household Population by Total Immigrants and Place of Birth
2221	P5YTIMAFGH	Afghanistan	Household Population by Total Immigrants and Place of Birth
2222	P5YTIMIRAN	Iran	Household Population by Total Immigrants and Place of Birth
2223	P5YTIMIRAQ	Iraq	Household Population by Total Immigrants and Place of Birth
2224	P5YTIMISRA	Israel	Household Population by Total Immigrants and Place of Birth
2225 2226	P5YTIMLEBA P5YTIMSAUD	Lebanon Saudi Arabia	Household Population by Total Immigrants and Place of Birth Household Population by Total Immigrants and Place of Birth
2227	P5YTIMSYRI	Syria	Household Population by Total Immigrants and Place of Birth
2228	P5YTIMTURK	Turkey	Household Population by Total Immigrants and Place of Birth
2229	P5YTIMUAE	United Arab Emirates	Household Population by Total Immigrants and Place of Birth
2230	P5YTIMOWCA	Other West Central Asia And Middle East	Household Population by Total Immigrants and Place of Birth
2231	P5YTIMEA	Eastern Asia	Household Population by Total Immigrants and Place of Birth
2232	P5YTIMCHIN	China	Household Population by Total Immigrants and Place of Birth
2233	P5YTIMHONG	Hong Kong	Household Population by Total Immigrants and Place of Birth
2234	P5YTIMJAPA	Japan Courte Konne	Household Population by Total Immigrants and Place of Birth
2235	P5YTIMSKOR	South Korea	Household Population by Total Immigrants and Place of Birth
2236 2237	P5YTIMTAIW P5YTIMOEA	Taiwan Other Eastern Asia	Household Population by Total Immigrants and Place of Birth
2237	P5YTIMOEA P5YTIMSEA	Southeast Asia	Household Population by Total Immigrants and Place of Birth Household Population by Total Immigrants and Place of Birth
2239	P5YTIMCAMB	Cambodia	Household Population by Total Immigrants and Place of Birth
2240	P5YTIMMALA	Malaysia	Household Population by Total Immigrants and Place of Birth
	•	· · · · · · · · · · · · · · · · · · ·	, , , , , , , , , , , , , , , , , , , ,



Ordor	Variable	Description	Catagory
	Variable P5YTIMPHIL	Description Philippines	Category Household Population by Total Immigrants and Place of Birth
	P5YTIMVIET	Vietnam	Household Population by Total Immigrants and Place of Birth
	P5YTIMOSEA	Other Southeast Asia	Household Population by Total Immigrants and Place of Birth
	P5YTIMSA	Southern Asia	Household Population by Total Immigrants and Place of Birth
2245	P5YTIMBANG	Bangladesh	Household Population by Total Immigrants and Place of Birth
2246	P5YTIMINDI	India	Household Population by Total Immigrants and Place of Birth
2247	P5YTIMNEPA	Nepal	Household Population by Total Immigrants and Place of Birth
2248	P5YTIMPAKI	Pakistan	Household Population by Total Immigrants and Place of Birth
	P5YTIMSRI	Sri Lanka	Household Population by Total Immigrants and Place of Birth
	P5YTIMOSA		Household Population by Total Immigrants and Place of Birth
2251	P5YTIMOCE	Oceania And Other	Household Population by Total Immigrants and Place of Birth
	P5YTIMAUSS	Australia	Household Population by Total Immigrants and Place of Birth
_	P5YTIMFIJI P5YTIMOOCE	Fiji Other Oceania And Other	Household Population by Total Immigrants and Place of Birth Household Population by Total Immigrants and Place of Birth
	P5YTIMNPER	Non-Permanent Resident	Household Population by Total Immigrants and Place of Birth
	POYBASPOP	Total Population	Basics
	POYBASHHD	Total Households	Basics
	POYBASHPOP		Basics
	POYBAS12P	Total Population 12 Year Or Over	Basics
2260	POYBAS15P	Total Population 15 Years Or Over	Basics
2261	POYBAS18P	Total Population 18 Years Or Over	Basics
2262	POYBAS19P	Total Population 19 Years Or Over	Basics
	POYBAS12HP	Total Household Population 12 Years Or Over	Basics
2264	POYBAS15HP	Total Household Population 15 Years Or Over	Basics
	POYBAS18HP	Total Household Population 18 Years Or Over	Basics
	POYBAS19HP	Total Household Population 19 Years Or Over	Basics
2267	POYBASTNGH	Total Household Population 12 To 17	Basics
	POYBASADUH	Total Household Population 25 To 64	Basics
	POYBASCELL	Total Census Families  Total Census Family Households	Basics
	POYBASCFH POYBASKID	Total Census Family Households Total Children Living In Households (Children At Home)	Basics Basics
	POYBASLF	Total Household Population 15 Years Or Over In The Labour Force	Basics
	POYPTAPOP	Total Population	Total Population by Age
2274	POYPTA 0 4	Total 0 To 4	Total Population by Age
	POYPTA 5 9	Total 5 To 9	Total Population by Age
_	POYPTA1014	Total 10 To 14	Total Population by Age
2277	POYPTA1519	Total 15 To 19	Total Population by Age
2278	POYPTA2024	Total 20 To 24	Total Population by Age
2279	POYPTA2529	Total 25 To 29	Total Population by Age
2280	POYPTA3034	Total 30 To 34	Total Population by Age
2281	POYPTA3539	Total 35 To 39	Total Population by Age
	POYPTA4044	Total 40 To 44	Total Population by Age
	POYPTA4549	Total 45 To 49	Total Population by Age
	POYPTA5054	Total 50 To 54	Total Population by Age
	POYPTAS559	Total 55 To 59	Total Population by Age
2286 2287	POYPTA6064 POYPTA6569	Total 60 To 64 Total 65 To 69	Total Population by Age Total Population by Age
	P0YPTA7074	Total 70 To 74	Total Population by Age Total Population by Age
	P0YPTA7579	Total 75 To 79	Total Population by Age
	POYPTA8084	Total 80 To 84	Total Population by Age
	POYPTA85P	Total 85 Or Older	Total Population by Age
2292	POYPTAAVG	Average Age Of Total Population	Total Population by Age
	POYPTAMED	Median Age Of Total Population	Total Population by Age
2294	POYPMAPOP	Males	Male Population by Age
2295	POYPMA_0_4	Males 0 To 4	Male Population by Age
	POYPMA_5_9		Male Population by Age
	POYPMA1014	Males 10 To 14	Male Population by Age
	POYPMA1519	Males 15 To 19	Male Population by Age
	POYPMA2024	Males 20 To 24	Male Population by Age
	POYPMA2529	Males 25 To 29	Male Population by Age
	POYPMA3034	Males 30 To 34	Male Population by Age
	POYPMA3539	Males 35 To 39	Male Population by Age
	P0YPMA4044 P0YPMA4549	Males 40 To 44	Male Population by Age Male Population by Age
2304	POYPMA5054	Males 45 To 49 Males 50 To 54	Male Population by Age Male Population by Age
2306	POYPMA5559	Males 55 To 59	Male Population by Age  Male Population by Age
	POYPMA6064		Male Population by Age
	POYPMA6569	Males 65 To 69	Male Population by Age
	POYPMA7074	Males 70 To 74	Male Population by Age
	POYPMA7579	Males 75 To 79	Male Population by Age
	POYPMA8084	Males 80 To 84	Male Population by Age
	POYPMA85P	Males 85 Or Older	Male Population by Age
	POYPMAAVG	Average Age Of Male Population	Male Population by Age
	POYPMAMED	Median Age Of Male Population	Male Population by Age
	POYPFAPOP		Female Population by Age
	POYPFA_0_4	Females 0 To 4	Female Population by Age
	POYPFA_5_9	Females 5 To 9	Female Population by Age
	POYPFA1014	Females 10 To 14	Female Population by Age
_	POYPFA1519 POYPFA2024	Females 15 To 19	Female Population by Age
2320		Females 20 To 24	Female Population by Age



Ouden	Maniabla	Description	Catanani
	Variable POYPFA2529	Description Females 25 To 29	Category Female Population by Age
	P0YPFA3034	Females 30 To 34	Female Population by Age
	POYPFA3539	Females 35 To 39	Female Population by Age
2324	POYPFA4044	Females 40 To 44	Female Population by Age
2325	POYPFA4549	Females 45 To 49	Female Population by Age
	POYPFA5054	Females 50 To 54	Female Population by Age
	POYPFA5559		Female Population by Age
	POYPFA6064 POYPFA6569	Females 60 To 64 Females 65 To 69	Female Population by Age Female Population by Age
	P0YPFA7074		Female Population by Age
	POYPFA7579	Females 75 To 79	Female Population by Age
	POYPFA8084	Females 80 To 84	Female Population by Age
	POYPFA85P	Females 85 Or Older	Female Population by Age
	POYPFAAVG	Average Age Of Female Population	Female Population by Age
		Median Age Of Female Population	Female Population by Age
	POYHTAHPOP POYHTA 0 4	Household Population	Total Household Population by Age
	POYHTA 5 9	Household Population 0 To 4 Household Population 5 To 9	Total Household Population by Age Total Household Population by Age
	P0YHTA1014	Household Population 10 To 14	Total Household Population by Age
	POYHTA1519	Household Population 15 To 19	Total Household Population by Age
2341	POYHTA2024	Household Population 20 To 24	Total Household Population by Age
2342	POYHTA2529	Household Population 25 To 29	Total Household Population by Age
	POYHTA3034	Household Population 30 To 34	Total Household Population by Age
	POYHTA3539	Household Population 35 To 39	Total Household Population by Age
	POYHTA4044	Household Population 45 To 49	Total Household Population by Age
	POYHTA4549 POYHTA5054	Household Population 45 To 49 Household Population 50 To 54	Total Household Population by Age Total Household Population by Age
	P0YHTA5559	Household Population 55 To 59	Total Household Population by Age  Total Household Population by Age
	POYHTA6064	Household Population 60 To 64	Total Household Population by Age
2350	POYHTA6569	Household Population 65 To 69	Total Household Population by Age
2351	POYHTA7074	Household Population 70 To 74	Total Household Population by Age
	POYHTA7579	Household Population 75 To 79	Total Household Population by Age
	POYHTA8084	Household Population 80 To 84	Total Household Population by Age
	POYHTA85P POYHTAAVG	Household Population 85 Or Older	Total Household Population by Age
		Average Age Of Total Household Population  Median Age Of Total Household Population	Total Household Population by Age Total Household Population by Age
		Household Population Male	Male Household Population by Age
	POYHMA 0 4	·	Male Household Population by Age
2359	P0YHMA_5_9	Household Population Male 5 To 9	Male Household Population by Age
2360	P0YHMA1014	Household Population Male 10 To 14	Male Household Population by Age
	P0YHMA1519		Male Household Population by Age
	POYHMA2024		Male Household Population by Age
	POYHMA2529 POYHMA3034		Male Household Population by Age Male Household Population by Age
	POYHMA3539		Male Household Population by Age  Male Household Population by Age
	P0YHMA4044		Male Household Population by Age
	P0YHMA4549		Male Household Population by Age
2368	P0YHMA5054	Household Population Male 50 To 54	Male Household Population by Age
2369	P0YHMA5559	Household Population Male 55 To 59	Male Household Population by Age
	POYHMA6064		Male Household Population by Age
	POYHMA6569		Male Household Population by Age
	POYHMA7074 POYHMA7579		Male Household Population by Age Male Household Population by Age
	POYHMA8084		Male Household Population by Age  Male Household Population by Age
	POYHMA85P		Male Household Population by Age
	POYHMAAVG		Male Household Population by Age
	POYHMAMED		Male Household Population by Age
		Household Population Female	Female Household Population by Age
	POYHFA_0_4	Household Population Female 0 To 4	Female Household Population by Age
	POYHFA_5_9	Household Population Female 5 To 9	Female Household Population by Age
	POYHFA1014 POYHFA1519	Household Population Female 15 To 19	Female Household Population by Age Female Household Population by Age
	P0YHFA1519 P0YHFA2024	Household Population Female 15 To 19 Household Population Female 20 To 24	Female Household Population by Age Female Household Population by Age
	POYHFA2024 POYHFA2529	Household Population Female 25 To 29	Female Household Population by Age Female Household Population by Age
	P0YHFA3034	Household Population Female 30 To 34	Female Household Population by Age
	POYHFA3539	Household Population Female 35 To 39	Female Household Population by Age
	POYHFA4044	Household Population Female 40 To 44	Female Household Population by Age
	POYHFA4549	Household Population Female 45 To 49	Female Household Population by Age
	POYHFA5054	Household Population Female 50 To 54	Female Household Population by Age
	POYHEAS559	Household Population Female 55 To 59	Female Household Population by Age
	POYHFA6064 POYHFA6569	Household Population Female 60 To 64  Household Population Female 65 To 69	Female Household Population by Age Female Household Population by Age
	FOLLIFADODA	Household Population Female 55 10 69  Household Population Female 70 To 74	Female Household Population by Age Female Household Population by Age
	POYHEA7074	nouschola i spalation i chiare /o 10 / T	Cinate Council of Operation by Age
	POYHFA7074 POYHFA7579	Household Population Female 75 To 79	Female Household Population by Age
2394	P0YHFA7074 P0YHFA7579 P0YHFA8084	Household Population Female 75 To 79 Household Population Female 80 To 84	Female Household Population by Age Female Household Population by Age
2394 2395	POYHFA7579		
2394 2395 2396	POYHFA7579 POYHFA8084 POYHFA85P	Household Population Female 80 To 84	Female Household Population by Age
2394 2395 2396 2397 2398	POYHFA7579 POYHFA8084 POYHFA85P POYHFAAVG POYHFAMED	Household Population Female 80 To 84 Household Population Female 85 Or Older Average Age Of Household Population Female Median Age Of Household Population Female	Female Household Population by Age Female Household Population by Age Female Household Population by Age Female Household Population by Age
2394 2395 2396 2397 2398 2399	POYHFA7579 POYHFA8084 POYHFA85P POYHFAAVG	Household Population Female 80 To 84 Household Population Female 85 Or Older Average Age Of Household Population Female Median Age Of Household Population Female Total Households For Maintainer Ages	Female Household Population by Age Female Household Population by Age Female Household Population by Age



	Variable	Description	Category
	POYMTN2534	Maintainers 25 To 34	Households by Maintainer Age
2402	POYMTN3544 POYMTN4554	Maintainers 35 To 44 Maintainers 45 To 54	Households by Maintainer Age Households by Maintainer Age
	POYMTN5564		Households by Maintainer Age
	POYMTN6574		Households by Maintainer Age
	POYMTN75P	Maintainers 75 Or Older	Households by Maintainer Age
2407	POYMTNAVG		Households by Maintainer Age
2408	POYMTNMED	Median Maintainer Age	Households by Maintainer Age
2409	POYHSZHHD	Total Households For Household Size	Households by Size of Household
	POYHSZ1PER		Households by Size of Household
	POYHSZ2PER	2 Persons	Households by Size of Household
	POYHSZ3PER	3 Persons	Households by Size of Household
	POYHSZ4PER POYHSZ5PER	4 Persons 5 Or More Persons	Households by Size of Household Households by Size of Household
	POYHSZTPER		Households by Size of Household
2415	POYHSZAVG	Average Number Of Persons In Private Households	Households by Size of Household
	POYHTYHHD		Households by Household Type
	POYHTYFHT		Households by Household Type
2419	POYHTY1FH	One-Family Households	Households by Household Type
2420	P0YHTYMFH	Multiple-Family Households	Households by Household Type
2421	POYHTYNFH		Households by Household Type
2422	POYHTY1PH	One-Person Households	Households by Household Type
	POYHTYN65A	·	Households by Household Type
	POYHTY2PPH		Household Spanulation 15 Years or Over by Marital Status
	POYMARHP15 POYMARMCL	Household Population 15 Years Or Over  Married Or Living With A Common-Law Partner	Household Population 15 Years or Over by Marital Status Household Population 15 Years or Over by Marital Status
	POYMARMCL		Household Population 15 Years or Over by Marital Status  Household Population 15 Years or Over by Marital Status
	POYMARCL		Household Population 15 Years or Over by Marital Status
2429	POYMARNMCL		Household Population 15 Years or Over by Marital Status
	POYMARSING	,	Household Population 15 Years or Over by Marital Status
	POYMARSEP	Separated	Household Population 15 Years or Over by Marital Status
2432	POYMARDIV	Divorced	Household Population 15 Years or Over by Marital Status
	POYMARWID	Widowed	Household Population 15 Years or Over by Marital Status
	POYCFSCF	Total Census Families	Census Families by Family Structure
	POYCESCALO	Total Couple Families	Census Families by Family Structure
	POYCESCING	Without Children At Home	Census Families by Family Structure
	POYCFSCWC POYCFSC1C	With Children At Home 1 Child	Census Families by Family Structure Census Families by Family Structure
	POYCFSC2C	2 Children	Census Families by Family Structure
	POYCFSC3C	3 Or More Children	Census Families by Family Structure
	POYCFSM	Married Couple Families	Census Families by Family Structure
2442	POYCFSMNC	Without Children At Home	Census Families by Family Structure
2443	POYCFSMWC	With Children At Home	Census Families by Family Structure
2444	POYCFSM1C	1 Child	Census Families by Family Structure
2445	P0YCFSM2C	2 Children	Census Families by Family Structure
	POYCFSM3C	3 Or More Children	Census Families by Family Structure
	POYCESCLAIG	Common-Law Couple Families	Census Families by Family Structure
2448 2449	POYCFSCLWC POYCFSCLWC	Without Children At Home With Children At Home	Census Families by Family Structure Census Families by Family Structure
	POYCFSCL1C	1 Child	Census Families by Family Structure
	POYCFSCL2C	2 Children	Census Families by Family Structure
	POYCFSCL3C	3 Or More Children	Census Families by Family Structure
2453	POYCFSLP	Total Lone-Parent Families	Census Families by Family Structure
2454	POYCFSLP1C	1 Child	Census Families by Family Structure
	POYCFSLP2C	2 Children	Census Families by Family Structure
	POYCFSLP3C	3 Or More Children	Census Families by Family Structure
	POYCESEPIC	Female Parent Families	Census Families by Family Structure
	POYCFSFP1C POYCFSFP2C	1 Child 2 Children	Consus Families by Family Structure
	POYCFSFP2C POYCFSFP3C	2 Children 3 Or More Children	Census Families by Family Structure Census Families by Family Structure
	POYCFSMP	Male Parent Families	Census Families by Family Structure  Census Families by Family Structure
	POYCFSMP1C	1 Child	Census Families by Family Structure
	POYCFSMP2C	2 Children	Census Families by Family Structure
	P0YCFSMP3C	3 Or More Children	Census Families by Family Structure
	POYCFSNFP	Number Of Family Persons	Census Families by Family Structure
	POYHFSCF	Total Census Family Households	Census Family Households by Family Structure
	POYHFSC	Total Couple Family Households	Census Family Households by Family Structure
	POYHESCING	Without Children At Home	Census Family Households by Family Structure
	POYHESC1C	With Children At Home 1 Child	Consus Family Households by Family Structure
2470 2471	POYHFSC1C POYHFSC2C	1 Child 2 Children	Census Family Households by Family Structure Census Family Households by Family Structure
	POYHFSC3C	3 Or More Children	Census Family Households by Family Structure  Census Family Households by Family Structure
	POYHFSM	Married Couple Family Households	Census Family Households by Family Structure
	POYHFSMNC	Without Children At Home	Census Family Households by Family Structure
	POYHFSMWC	With Children At Home	Census Family Households by Family Structure
	P0YHFSM1C	1 Child	Census Family Households by Family Structure
	P0YHFSM2C	2 Children	Census Family Households by Family Structure
	P0YHFSM3C	3 Or More Children	Census Family Households by Family Structure
	POYHFSCL	Common-Law Couple Family Households	Census Family Households by Family Structure
2480	POYHFSCLNC	Without Children At Home	Census Family Households by Family Structure



April   Professor   American				
April   Propriet   Company   Compa			•	
Content Format Viscondate In Principle Content Format V	2481			
John Street   John Mark Collings   Control Spring Venoched B   Control Spring Venoch				
John Doministry  And Roomstry 1. 1 Calls  Constant Replication for State		i e		
Consumer Florida   Consumer Fl				
April   Print   State   Command   Family Sta	_		·	
Job Mary Children  Front a Young Tomat John County  Front a Young				
Female Farent stamily incompleted   Compact Stamily Stamphone   Compact Stamphon	_			
Consumer Face   Consumer Fac				
2009 POPPINSPICE   3 Or Notes Children   Centus Family Instanchalds by Tambil Structure   Centus Family Instanchalds   Centus Family Ins				
Anna Province of Concess Service Servi	2491	P0YHFSFP2C	2 Children	Census Family Households by Family Structure
April   Print Sparty   Commission   Commis	2492	POYHFSFP3C	3 Or More Children	Census Family Households by Family Structure
Census Samily Households for Samily Structure	2493	POYHFSMP	Male Parent Family Households	Census Family Households by Family Structure
2005 POPPISSOR   POPPISSOR   Processing of Emily Households with Children Living Attionne   Cross a Family Households by Family Spructure		i		
Percentage of anny toucardoids with Children brong at lotne    Percentage of anny toucardoids with Children brong at lotne				
Total Children At Isome by Age				
1989   1970-14, 19.				
POPULADIS   10 10 14   Total Children Al Home by Age				
1951   1971-1975				
Stock   Stoc				
Section   Processing   Proces				
Total Children At Income by Age				
POST-MARCHE   Newage Children Per Cessus Family   Total Children At Home by Age				
Total Children At Home by Age	2505			
Section   Port Name   Control Port Name   Control Children At Home by Age				
Comparison	2507			Total Children At Home by Age
Description   Private Note Impair   Description   Description   Private Doetlings by Terrure	2508	POYTENHHD	Total Households For Tenure	Occupied Private Dwellings by Tenure
Sand Housing   Occupied Private Detailing by Tenure				
STATE   STATE   STATE   Total Households for Structure Type   Cocquied Private Dealing by Structure Type				
Decigned Private Dealing by Structure Type				
Single Detarted House   Occupied Private Dwelling by Structure Type				
Semi-Detached House   Occupied Private Dwellings by Structure Type				
District   Apartment, Building Law And High Bise				
DySYMPAUS   Agartment, Building That Has Fewer Than Five Story   Occupied Private Dwellings by Structure Type				
OrstyOTHR				
Occupied Private Dwellings by Structure Type	2521			
	2522			
Household in Lorene S 10	2523	POYSTYMOVE	Movable Dwelling	Occupied Private Dwellings by Structure Type
Household by Income (Constant Year)	2524	POYHRIHHD	Total Households	Households by Income (Constant Year)
POYHRIA060	2525	POYHRI_020	Household Income \$0 To \$19,999 (Constant Year 2020 \$)	Households by Income (Constant Year)
POYHRISORO		POYHRI2040	Household Income \$20,000 To \$39,999 (Constant Year 2020 \$)	Households by Income (Constant Year)
POYHRIX100		i e		
POYHRI 100P				
POYHRIX125				
POYHRIX150 Household Income \$125,000 To \$149,999 (Constant Year 2020 \$) Households by Income (Constant Year) POYHRIX200 Household Income \$150,000 To \$199,999 (Constant Year 2020 \$) Households by Income (Constant Year) POYHRIX300 Household Income \$200,000 To Yeve (Constant Year 2020 \$) Households by Income (Constant Year) POYHRIX300 Household Income \$200,000 To \$299,999 (Constant Year 2020 \$) Households by Income (Constant Year) POYHRIX300 Household Income \$300,000 To Yeve (Constant Year 2020 \$) Households by Income (Constant Year) POYHRIX40G Average Household Income (Constant Year 2020 \$) Households by Income (Constant Year) POYHRIXA0G Average Household Income (Constant Year 2020 \$) Households by Income (Constant Year) POYHRIXA0G Aggregate Household Income (Constant Year 2020 \$) Households by Income (Constant Year) POYHRIXA0G Aggregate Households POYHRIXA0G Aggregate Households POYHRIXA0G Aggregate Households POYHRIXA0G Household Income \$40,000 To \$39,999 (Current Year \$) POYHRIXA0G Households by Income (Current Year) POYHRIXA0G Household Income \$40,000 To \$59,999 (Current Year \$) Households by Income (Current Year) POYHRIXA0G Household Income \$40,000 To \$59,999 (Current Year \$) Households by Income (Current Year) POYHRIXA0G Household Income \$40,000 To \$59,999 (Current Year \$) Households by Income (Current Year) POYHRIXA0G Household Income \$40,000 To \$49,999 (Current Year \$) Households by Income (Current Year) POYHRIXA0G Household Income \$40,000 To \$49,999 (Current Year \$) Households by Income (Current Year) POYHRIXA0G Household Income \$40,000 To \$49,999 (Current Year \$) Households by Income (Current Year) POYHRIXA0G House				
POYHRIX200   Household Income \$150,000 To \$199,999 (Constant Year 2020 \$)   Households by Income (Constant Year)	_			
POYHRIZOOP Household Income \$200,000 Or Over (Constant Year 2020 \$) Households by Income (Constant Year) POYHRIX300 Household Income \$200,000 To \$299,999 (Constant Year 2020 \$) Households by Income (Constant Year) POYHRIX300 Household Income \$300,000 Or Over (Constant Year 2020 \$) Households by Income (Constant Year) POYHRIAVG Average Household Income (Constant Year 2020 \$) Households by Income (Constant Year) POYHRIAVG Average Household Income (Constant Year 2020 \$) Households by Income (Constant Year) POYHRIAVG Agergate Household Income (Constant Year 2020 \$) Households by Income (Constant Year) POYHRIAVG Agergate Household Income (Constant Year 2020 \$) Households by Income (Constant Year) POYHRIAVG Agergate Household Income (Constant Year 2020 \$) Households by Income (Constant Year) POYHRIAVG Agergate Household Income (Constant Year 2020 \$) Households by Income (Constant Year) POYHRIAVG Agergate Household Income (Constant Year 2020 \$) Households by Income (Current Year) POYHNIHD Total Households POYHNIHD Total Households Households by Income (Current Year) POYHNIHD OD Household Income \$20,000 To \$39,999 (Current Year \$) Households by Income (Current Year) POYHNIHOBO Household Income \$40,000 To \$79,999 (Current Year \$) Households by Income (Current Year) POYHNIXIOD Household Income \$40,000 To \$79,999 (Current Year \$) Households by Income (Current Year) POYHNIXIOD Household Income \$40,000 To \$79,999 (Current Year \$) Households by Income (Current Year) POYHNIXIOD Household Income \$40,000 To \$124,999 (Current Year \$) Households by Income (Current Year) POYHNIXIOD Household Income \$100,000 Or To \$144,999 (Current Year \$) Households by Income (Current Year) POYHNIXIOD Household Income \$150,000 To \$149,999 (Current Year \$) Households by Income (Current Year) POYHNIXIOD Household Income \$200,000 To \$299,999 (Current Year \$) Household by Income (Current Year) POYHNIXIOD Household Income \$200,000 To \$299,999 (Current Year \$) Household by Income (Current Year) POYHNIXIOD Household Income \$200,000 To \$299,999 (Current Y				
POYHRIX300   Household Income \$200,000 To \$299,999 (Constant Year 2020 \$)   Household s by Income (Constant Year)				
POYHRI300P   Household Income \$300,000 Or Over (Constant Year 2020 \$)   Households by Income (Constant Year)				
POYHRIAVG Average Household Income (Constant Year 2020 \$) POYHRIAVED Median Household Income (Constant Year 2020 \$) POYHRIADED Median Household Income (Constant Year 2020 \$) POYHRIAGE Aggregate Households POYHRIAGE Aggregate Households POYHNIHID Total Households Households by Income (Current Year) POYHNI 020 Household Income \$0 To \$19,999 (Current Year \$) Households by Income (Current Year) POYHNI2040 Household Income \$40,000 To \$39,999 (Current Year \$) Households by Income (Current Year) POYHNI4060 Household Income \$60,000 To \$79,999 (Current Year \$) Households by Income (Current Year) POYHNI5080 Household Income \$60,000 To \$79,999 (Current Year \$) Households by Income (Current Year) POYHNI5080 Household Income \$80,000 To \$79,999 (Current Year \$) Households by Income (Current Year) POYHNI100P Household Income \$100,000 Or Over (Current Year \$) Households by Income (Current Year) POYHNIX125 Household Income \$100,000 To \$124,999 (Current Year \$) Households by Income (Current Year) POYHNIX150 Household Income \$100,000 To \$149,999 (Current Year \$) Households by Income (Current Year) POYHNIX120 Household Income \$150,000 To \$149,999 (Current Year \$) Households by Income (Current Year) POYHNIX200 Household Income \$200,000 To \$149,999 (Current Year \$) Households by Income (Current Year) POYHNIX300 Household Income \$200,000 To \$29,999 (Current Year \$) Households by Income (Current Year) POYHNIX300 Household Income \$200,000 To \$29,999 (Current Year \$) Households by Income (Current Year) POYHNIX300 Household Income \$200,000 To \$29,999 (Current Year \$) Households by Income (Current Year) Households				
POYHRIMED Median Household Income (Constant Year 2020 \$)  POYHRIAGG Aggregate Household Income (Constant Year 2020 \$)  Households by Income (Constant Year)  POYHNIHDD Total Households  Households by Income (Current Year)  Households	2537			
POYHRIAGG Aggregate Household Income (Constant Year 2020 \$) POYHRIAHID Total Households POYHNIHID Total Households Households by Income (Current Year) Households by Income (Current Year) POYHNI 020 Household Income \$0 To \$19,999 (Current Year \$) Households by Income (Current Year) POYHNI 040 Household Income \$20,000 To \$39,999 (Current Year \$) Households by Income (Current Year) POYHNI 050 Household Income \$40,000 To \$59,999 (Current Year \$) Households by Income (Current Year) POYHNI 050 Household Income \$60,000 To \$79,999 (Current Year \$) Households by Income (Current Year) POYHNI 050 POYHNI 050 POYHNI 050 Household Income \$40,000 To \$79,999 (Current Year \$) POYHNI 050 POY				
POYHNI 020 Household Income \$0 To \$19,999 (Current Year \$) Households by Income (Current Year)  POYHNI 02040 Household Income \$20,000 To \$39,999 (Current Year \$) Households by Income (Current Year)  POYHNI 02040 Household Income \$20,000 To \$39,999 (Current Year \$) Households by Income (Current Year)  POYHNI 02050 Household Income \$60,000 To \$79,999 (Current Year \$) Households by Income (Current Year)  POYHNI 02060 Household Income \$80,000 To \$79,999 (Current Year \$) Households by Income (Current Year)  POYHNI 02070 Household Income \$100,000 To \$99,999 (Current Year \$) Households by Income (Current Year)  POYHNI 02070 Household Income \$100,000 To \$124,999 (Current Year \$) Households by Income (Current Year)  POYHNI 02070 Household Income \$100,000 To \$149,999 (Current Year \$) Households by Income (Current Year)  POYHNI 02070 Household Income \$150,000 To \$149,999 (Current Year \$) Households by Income (Current Year)  POYHNI 02070 Household Income \$150,000 To \$199,999 (Current Year \$) Households by Income (Current Year)  POYHNI 02070 Household Income \$150,000 To \$199,999 (Current Year \$) Households by Income (Current Year)  POYHNI 02070 Household Income \$200,000 To Over (Current Year \$) Households by Income (Current Year)  POYHNI 02070 Household Income \$200,000 To Over (Current Year \$) Households by Income (Current Year)  POYHNI 02070 Household Income \$200,000 To Over (Current Year \$) Households by Income (Current Year)  POYHNI 02070 Household Income \$200,000 To Over (Current Year \$) Households by Income (Current Year)  POYHNI 02070 Household Income (Current Year \$) Households by Income (Current Year)  POYHNI 02070 Household Income (Current Year \$) Households by Income (Current Year)  POYHNI 02070 Household Income (Current Year \$) Households by Income (Current Year)  POYHNI 02070 Household Income (Current Year \$) Households by Income (Current Year)  POYHNI 02070 Household Income (Current Year \$) Households by Income (Current Year)  POYHNI 02070 Household Income (Current Year \$) Households by Income (Current Year)  P	2539			Households by Income (Constant Year)
Household Income \$20,000 To \$39,999 (Current Year \$) Households by Income (Current Year) Household Income \$80,000 To \$99,999 (Current Year \$) Households by Income (Current Year) Households by Income (Current Ye	2540			
POYHNI4060 Household Income \$40,000 To \$59,999 (Current Year \$) Households by Income (Current Year) Ho				
Household Income \$60,000 To \$79,999 (Current Year \$) Households by Income (Current Year) Households Income \$80,000 To \$99,999 (Current Year \$) Households by Income (Current Year) Households by Income (Current Y	2542			
Household Income \$80,000 To \$99,999 (Current Year \$) Households by Income (Current Year) Households Income \$100,000 Or Over (Current Year \$) Households by Income (Current Year) Households by Income (Current Yea				
Household Income \$100,000 Or Over (Current Year \$) Household Income \$100,000 To \$124,999 (Current Year \$) Households by Income (Current Year) Households Income \$125,000 To \$124,999 (Current Year \$) Households by Income (Current Year) Households Income \$155,000 To \$194,999 (Current Year \$) Households by Income (Current Year) Households by Income (Curren				
POYHNIX125 Household Income \$100,000 To \$124,999 (Current Year \$) Households by Income (Current Year) POYHNIX300 Household Income \$200,000 or Over (Current Year \$) Households by Income (Current Year) Households				
POYHNIX150 Household Income \$125,000 To \$149,999 (Current Year \$) Households by Income (Current Year)  Household Income \$150,000 To \$199,999 (Current Year \$) Households by Income (Current Year)  H				
POYHNIX200 Household Income \$150,000 To \$199,999 (Current Year \$) Households by Income (Current Year) Household Income \$200,000 or Over (Current Year \$) Households by Income (Current Year) Households by Income				
POYHNIZOOP Household Income \$200,000 Or Over (Current Year \$) Households by Income (Current Year) POYHNIXOO Household Income \$200,000 Or Over (Current Year \$) Households by Income (Current Year) POYHNIAGG Average Household Income (Current Year \$) Households by Income (Current Year) Households by Income (Current Year) POYHNIMED Median Household Income (Current Year \$) Households by Income (Current Year) Households by Income (Current Year) POYHNIAGG Aggregate Household Income (Current Year \$) Households by Income (Current Year) Households by Income (Current Year) POYEDUHP15 Household Population 15 Years Or Over HH. Pop. 15 Years or Over by Educational Attainment POYEDUHSCE High School Certificate Or Equivalent HH. Pop. 15 Years or Over by Educational Attainment HH. Pop. 15 Years or Over by Educational Attainment HH. Pop. 15 Years or Over by Educational Attainment HH. Pop. 15 Years or Over by Educational Attainment HH. Pop. 15 Years or Over by Educational Attainment HH. Pop. 15 Years or Over by Educational Attainment HH. Pop. 15 Years or Over by Educational Attainment				
POYHNIX300 Household Income \$200,000 to \$299,999 (Current Year \$) Households by Income (Current Year) POYHNIMED Median Household Income (Current Year \$) Households by Income (Current Year) POYHNIAGG Aggregate Household Income (Current Year \$) Households by Income (Current Year) Households by Income (Current Year) Households by Income (Current Year) POYEDUHP15 Household Population 15 Years Or Over HH. Pop. 15 Years or Over by Educational Attainment POYEDUHOLDD No Certificate, Diploma Or Degree HH. Pop. 15 Years or Over by Educational Attainment HH. Pop. 15 Years or Over by Educational Attainment HH. Pop. 15 Years or Over by Educational Attainment HH. Pop. 15 Years or Over by Educational Attainment HH. Pop. 15 Years or Over by Educational Attainment				
POYEDUATCD Apprenticeship Or Trades Certificate Or Equivalent  Household Income \$300,000 Or Over (Current Year \$)  Households by Income (Current Year)  Househo	2551			
POYHNIAVG Average Household Income (Current Year \$) Households by Income (Current Year)  2554 POYHNIMED Median Household Income (Current Year \$) Households by Income (Current Year)  2555 POYHNIAGG Aggregate Household Income (Current Year \$) Households by Income (Current Year)  2556 POYEDUHP15 Household Population 15 Years Or Over HH. Pop. 15 Years or Over by Educational Attainment  2557 POYEDUNCDD No Certificate, Diploma Or Degree HH. Pop. 15 Years or Over by Educational Attainment  2558 POYEDUHSCE High School Certificate Or Equivalent HH. Pop. 15 Years or Over by Educational Attainment  2559 POYEDUATCD Apprenticeship Or Trades Certificate Or Diploma	2552			
POYHNIMED Median Household Income (Current Year \$) Households by Income (Current Year)  Aggregate Household Income (Current Year \$) Households by Income (Current Year)  Households by Income (Current Year)  HH. Pop. 15 Years or Over by Educational Attainment  POYEDUHP15 No Certificate Or Equivalent  HH. Pop. 15 Years or Over by Educational Attainment  HH. Pop. 15 Years or Over by Educational Attainment  HH. Pop. 15 Years or Over by Educational Attainment  HH. Pop. 15 Years or Over by Educational Attainment  HH. Pop. 15 Years or Over by Educational Attainment  HH. Pop. 15 Years or Over by Educational Attainment	2553			
POYEDUHP15 Household Population 15 Years Or Over HH. Pop. 15 Years or Over by Educational Attainment  No Certificate, Diploma Or Degree HH. Pop. 15 Years or Over by Educational Attainment  HH. Pop. 15 Years or Over by Educational Attainment  HH. Pop. 15 Years or Over by Educational Attainment  HH. Pop. 15 Years or Over by Educational Attainment  HH. Pop. 15 Years or Over by Educational Attainment  HH. Pop. 15 Years or Over by Educational Attainment				
POYEDUNCDD No Certificate, Diploma Or Degree HH. Pop. 15 Years or Over by Educational Attainment HH. Pop. 15 Years or Over by Educational Attainment HH. Pop. 15 Years or Over by Educational Attainment HH. Pop. 15 Years or Over by Educational Attainment HH. Pop. 15 Years or Over by Educational Attainment	2555			
2558     POYEDUHSCE     High School Certificate Or Equivalent     HH. Pop. 15 Years or Over by Educational Attainment       2559     POYEDUATCD     Apprenticeship Or Trades Certificate Or Diploma     HH. Pop. 15 Years or Over by Educational Attainment	2556	POYEDUHP15		
2559 POYEDUATCD Apprenticeship Or Trades Certificate Or Diploma HH. Pop. 15 Years or Over by Educational Attainment				
2560   POYEDUCOLL   College, CEGEP Or Other Non-University Certificate Or Diploma   HH. Pop. 15 Years or Over by Educational Attainment				
	2560	POYEDUCOLL	College, CEGEP Or Other Non-University Certificate Or Diploma	HH. Pop. 15 Years or Over by Educational Attainment



1965   POTFOLIADO   Bacherio To Degree   Mar. Pag. 15 Years on 2014   POTFOLIADO   Bacherio To Degree   Mar. Pag. 15 Years on 2014   POTFOLIADO   Bacherio To Degree   Mar. Pag. 15 Years on 2014   POTFOLIADO   Mar. Pag. 15 Years on 2014	
Internative Designation   See   Proceedings   Processing	irs or Over by Educational Attainment
Test	irs or Over by Educational Attainment
Test	ars or Over by Educational Attainment
Sees   POYNCHIME   Sees   Se	irs or Over by Educational Attainment
September   Pemployed   Pemp	ulation 15 Years or Over by Labour Force Activity
	ulation 15 Years or Over by Labour Force Activity
	ulation 15 Years or Over by Labour Force Activity
Park   Participation Rate   Mousehold Regulat   Mousehold Regulat   Mousehold Regulat   Mousehold Regulat   Mousehold Regulat   Mousehold Regulat   Park	ulation 15 Years or Over by Labour Force Activity
	ulation 15 Years or Over by Labour Force Activity
	ulation 15 Years or Over by Labour Force Activity
2373   POYCK-MPIL   Household Population IS Years Or Over For Class of Worker   Household Population   2576   POYCK-MPIL   In the table or Force For Class of Worker   Household Population   2576   POYCK-MPIS   Self-employed   Household Population   2577   POYCK-MPIS   Self-employed   Household Population   2577   POYCK-MPIS   Self-employed   Household Population   2578   POYCK-MPIS   Self-employed   Household Population   2578   POYCK-MPIS   Self-employed   Household Population   2579   POYCK-MPIS   Workshold Population   2579   POYCK-MPIS	ulation 15 Years or Over by Labour Force Activity
	ulation 15 Years or Over by Labour Force Activity
	ulation 15 Years or Over by Class of Worker
PoursPerp   Household Populate   PoursPerp   Household Populate   PoursPerp   Household Populate   PoursPerp   Household Populate   PoursPerp   PoursPerp   Household Populate   PoursPerp   PoursPe	ulation 15 Years or Over by Class of Worker
Mousehold Populate	ulation 15 Years or Over by Class of Worker
System   S	ulation 15 Years or Over by Class of Worker ulation by Visible Minority Status
	ulation by Visible Minority Status
90WISSA Wisble Minority Stack (1998)  90WISELK Wisble Minority Stack (1998)  90WISELM Wisble Minority Filiption (1998)  90WISELM Wisble Minority Filiption (1998)  90WISSA Wisble Minority Asia American (1998)  90WISSA Wisble Minority Asia (1998)  90WISSA Wisble Minority Wisble Minority Asia (1998)  90WISSA Wisble Minority Minority Asia (1998)  90WISSA Wisble Minority Misble Minority Wisble Minorities (1998)  90WISSA Wisble Minority Misble Minorities (1998)  90WISSA Wisble Minority Misble Minorities (1998)  90WISSAW Wisble Minority Wisble Minorities (1998)  90WISSAW Wisble Minority Wisble Minority Wisble Minorities (1998)  90WISSAW Wisble Minority Wisble Minorit	ulation by Visible Minority Status
2381         POWISELX         Visible Minority Bilack         Household Populat           2383         POWISEAN         Visible Minority Fullipino         Household Populat           2384         POWISEAN         Visible Minority Southeast Asian         Household Populat           2385         POWISEAN         Visible Minority Arab         Household Populat           2388         POWISEAN         Visible Minority Arab         Household Populat           2387         POWISEAN         Visible Minority Research         Household Populat           2388         POWISEAN         Visible Minority Research         Household Populat           2388         POWISEAN         Visible Minority Minority Population         Household Populat           2389         POWISEAN         Visible Minority Minority Population For Mother Tongue         Household Populat           2390         POWISEAN         Visible Minority Minority Population For Mother Tongue         Household Populat           2391         POWISTORY         Visible Minority Minority Population For Mother Tongue         Household Populat           2392         POWISTORY         Household Populat         Populat           2393         POWISTORY         Household Populat         Household Populat           2394         POWISTORY         Household Popula	ulation by Visible Minority Status
Season	ulation by Visible Minority Status
238.6 POW/SSEA   Visible Minority Yab	ulation by Visible Minority Status
2938   POWNSEA   Wisble Minority Yab	ulation by Visible Minority Status
	ulation by Visible Minority Status
2587   POWNSKOR   Wishle Minority Korean   Household Pownshild	ulation by Visible Minority Status
2588 POWNSIAPA  SISSIN POWNSIAPA  Wisble Minority All Order Wisble Minority See Household Populat  Seyn Pownsian Wisble Minority Multiple Wisble Minorities  POWNSIANM  SISSIN POWNSIANM  Wisble Minority Multiple Wisble Minority See Household Populat  Seyn Pownsian Wisble Minority Multiple Wisble Minority Seyn A Sustend Populat  Seyn Pownsian Wisble Minority Multiple Wisble Minority Seyn A Sustend Populat  Seyn Pownsian Wisble Minority Multiple Wisble Minority Seyn A Sustend Populat  Seyn Pownsian Wisble Minority Multiple Wisble Minority Seyn A Sustend Populat  Seyn Pownsian Wisble Minority Multiple Wisble Minority Seyn A Sustend Populat  Seyn Pownsian Wisble Minority Multiple Wisble Minority Seyn A Sustend Populat  Seyn Pownsian Wisble Wisble Minority Seyn A Sustend Populat  Seyn Pownsian Wisble Wisble Minority Seyn A Sustend Populat  Seyn Pownsian Wisble Wisble Minority Seyn A Sustend Populat  Seyn Pownsian Wisble Wisble Minority Seyn Minority Se	ulation by Visible Minority Status
2898 POWNSOWM Wisible Minority Multiple Visible Minorities   Household Populat   2891 POWNSWM Visible Minority Multiple Visible Minority   Household Populat   2892 POWNSWM Visible Minority Not A Visible Minority   Household Populat   2892 POWNSWM Visible Minority Not A Visible Minority   Household Populat   2893 POWNSWM Visible Minority Not A Visible Minority   Household Populat   2893 POWNSWM Visible Minority Not A Visible Minority   Household Populat   2894 POWNSWM Visible Minority Not A Visible Minority   2895 POWNSWM Visible Minority Not A Visible Minority   2896 POWNSWM Visible Minority Not A Visible Minority   2897 POWNSWM Visible Minority Not A Visible Minority   2898 POWNSWM Visible Minority Not A Visible Minority   2899 POWNSWM Visible Minority Not A Visible Minority   2890 POWNSWM Visible Minority Not A Visible M	ulation by Visible Minority Status
2399 DOVISMAM         Visible Minority Multiple Visible Minority         Household Populat           2391 DOVISMAN         Visible Minority Nat Av Sible Minority         Household Populat           2392 DOVISOTHOR         Household Population For Mother Tongue         thousehold Populat           2393 POYMOTHOR         Louis Single Response         shousehold Populat           2394 DOVISOTING         English         thousehold Populat           2395 POYMOTHEN         French         shousehold Populat           2395 POYMOTTEN         Total Non-Official         thousehold Populat           2398 POYMOTTEN         Total Non-Official         thousehold Populat           2398 POYMOTESH         Total Non-Official         thousehold Populat           2398 POYMOTESH         Total Non-Official         thousehold Populat           2399 POYMOTESH         Total Non-Official         thousehold Populat           2399 POYMOTESH         Total Non-Official         thousehold Populat           2399 POYMOTESH         Pormoteshold Populat         thousehold Populat           2309 POYMOTESH         Pormoteshold Populat         thousehold Populat           2301 POYMOTESHOLD         Poymoteshold Populat         thousehold Populat           2302 POYMOTESHOLD         Total Social Poymoteshold Populat         thousehold Populat <tr< td=""><td>ulation by Visible Minority Status</td></tr<>	ulation by Visible Minority Status
2991 BOYNSMM         Wisible Minority Not A Visible Minority         Household Populate in For Mother Tongue           2992 PDMOTINIG         Total Single Response         Household Populate in Visible Minority Minority           2993 POYNOTINIG         Total Single Response         Household Populate           2994 POYNOTINIG         Regish         Household Populate           2995 POYNOTING         Total Single Response         Household Populate           2995 POYNOTING         Total Non-Official         Household Populate           2995 POYNOTING         Total Non-Official         Household Populate           2997 POYNOTING         Total Non-Official         Household Populate           2998 POYNOTING         Total Non-Official         Household Populate           2000 POYNOTING         Total Non-Official         Household Populate           2001 POYNOTING         Total Non-Official         Household Populate           2002 POYNOTING         Cartonice         Household Populate           2001 POYNOTING         Total Non-Non-Non-Non-Non-Non-Non-Non-Non-Non-	ulation by Visible Minority Status
BOYMOTIFIOP   Household Population For Mother Tongue   Household Population For Mother For Total Non-Official   Household Population For Mother For Total Non-Official   Household Population For Mother For Total Non-Official   Household Population For Mother For Foreign For Foreign For Foreign Fo	ulation by Visible Minority Status
	ulation by Visible Minority Status
2594 BOYMOTTEN         English         Household Populat           2595 BOYMOTTEN         Total Non-Official         Household Populat           2596 POYMOTTOFF         Total Non-Official         Household Populat           2597 POYMOTTEN         Total Non-Official         Household Populat           2598 POYMOTTEN         German         Household Populat           2599 POYMOTTAN         Papilabi         Household Populat           2600 POYMOTTAN         Household Populat           2601 POYMOTTAN         Spanish         Household Populat           2602 POYMOTTARA         Arabic         Household Populat           2603 POYMOTTARA         Tagalog         Household Populat           2604 POYMOTTARA         Tagalog         Household Populat           2605 POYMOTTOL         Poltsh         Household Populat           2606 POYMOTTOL         Poltsh         Household Populat           2607 POYMOTTOLI         Poltsh         Household Populat           2608 POYMOTTOLI         Victia         Household Populat           2609 POYMOTTOLI<	
POYMOTTREN   French	
2996   POYMOTTITAL         Total Non-Official         Household Populat           2597   POYMOTERM         German         Household Populat           2598   POYMOTERM         German         Household Populat           2599   POYMOTEANI         Panjabi         Household Populat           2601   POYMOTEANI         Household Populat           2602   POYMOTEANI         Spanish         Household Populat           2603   POYMOTEANI         Arabic         Household Populat           2604   POYMOTEANI         Arabic         Household Populat           2603   POYMOTEANI         Tagalog         Household Populat           2604   POYMOTEANI         Tagalog         Household Populat           2605   POYMOTEANI         Tagalog         Household Populat           2606   POYMOTEANI         Tagalog         Household Populat           2607   POYMOTEANI         Tagalog         Household Populat           2608   POYMOTEMOTEMI         Porlish         Household Populat           2609   POYMOTEMOTEMI         Polish         Household Populat           2609   POYMOTURE         Urdu         Household Populat           2610   POYMOTURE         Urdu         Household Populat           2611   POYMOTUREA         Household Populat           2612   POYMOTUREA<	
2597 POYMOTTAL         Italian         Household Populat           2598 POYMOTEAN         German         Household Populat           2599 POYMOTEANT         Cantonese         Household Populat           2600 POYMOTEANT         Cantonese         Household Populat           2601 POYMOTEANT         Cantonese         Household Populat           2602 POYMOTEANA         Arabic         Household Populat           2603 POYMOTEARA         Arabic         Household Populat           2604 POYMOTEAR         Arabic         Household Populat           2605 POYMOTEAR         Portuguese         Household Populat           2606 POYMOTEAR         Portuguese         Household Populat           2607 POYMOTEAR         Household Populat           2608 POYMOTEAR         Household Populat           2609 POYMOTURUBU         Urdu         Household Populat           2609 POYMOTUREA         Vietnamese         Household Populat           2610 POYMOTUREA         Vietnamese         Household Populat           2611 POYMOTUREA         Vietnamese         Household Populat           2612 POYMOTRUSS         Russian         Household Populat           2613 POYMOTRUSS         Russian         Household Populat           2614 POYMOTRUSS         Russian	
POYMOTERM   German	
2599         DYMOTEANU         Panjabi         Household Populat           2600         POYMOTCANT         Cantonese         Household Populat           2601         POYMOTSAN         Spanish         Household Populat           2602         POYMOTRARAB         Arabic         Household Populat           2603         POYMOTTORT         Tagalog         Household Populat           2604         POYMOTPORT         Portuguese         Household Populat           2605         POYMOTPORT         Portuguese         Household Populat           2606         POYMOTRORT         Portuguese         Household Populat           2607         POYMOTRORT         Household Populat           2608         POYMOTRORT         Household Populat           2609         POYMOTRORT         Lord         Household Populat           2609         POYMOTRORT         Vietnamese         Household Populat           2610         POYMOTRORT         Vietnamese         Household Populat           2611         POYMOTRORT         Vietnamese         Household Populat           2612         POYMOTRORT         Russian         Household Populat           2613         POYMOTRORS         Russian         Household Populat	ulation by Mother Tongue
2500         POYMOTCANT         Cantonese         Household Populat           2601         POYMOTSPAN         Spanish         Household Populat           2602         POYMOTRARB         Arabic         Household Populat           2603         POYMOTRORT         Household Populat           2604         POYMOTRORT         Household Populat           2605         POYMOTRORT         Household Populat           2606         POYMOTRORT         Household Populat           2607         POYMOTRORT         Household Populat           2608         POYMOTRORT         Household Populat           2609         POYMOTRORT         Household Populat           2609         POYMOTRUB         Urdu         Household Populat           2610         POYMOTRUB         Urdu         Household Populat           2611         POYMOTRUB         Vietnamese         Household Populat           2611         POYMOTRUBA         Ukrainian         Household Populat           2611         POYMOTRUSA         Russian         Household Populat           2612         POYMOTRUSA         Russian         Household Populat           2613         POYMOTRUSA         Korean         Household Populat           2614	ulation by Mother Tongue
2601         POYMOTSPAN         Spanish         Household Populat           2602         POYMOTRABA         Arabic         Household Populat           2603         POYMOTTAGA         Tagalog         Household Populat           2604         POYMOTRORT         Portuguese         Household Populat           2605         POYMOTROR         Portuguese         Household Populat           2606         POYMOTOTHN         Chinese N.O.S         Household Populat           2607         POYMOTURIN         Chinese N.O.S         Household Populat           2608         POYMOTURIDU         Urdu         Household Populat           2609         POYMOTURET         Vietnamese         Household Populat           2610         POYMOTURET         Vietnamese         Household Populat           2611         POYMOTURES         Persian         Household Populat           2612         POYMOTRES         Persian         Household Populat           2613         POYMOTROSE         Russian         Household Populat           2614         POYMOTROSE         Korean         Household Populat           2615         POYMOTROSE         Korean         Household Populat           2616         POYMOTROMA         Romanian	ulation by Mother Tongue
POYMOTTAGA   Tagalog	ulation by Mother Tongue
POYMOTPORT   Portuguese	ulation by Mother Tongue
2605       POYMOTPOLI       Polish       Household Populat         2606       POYMOTMAND       Mandarin       Household Populat         2607       POYMOTCHIN       Chinese N.O.S       Household Populat         2608       POYMOTURDU       Urdu       Household Populat         2610       POYMOTURET       Vietnamese       Household Populat         2611       POYMOTURRA       Ukrainian       Household Populat         2612       POYMOTURS       Persian       Household Populat         2613       POYMOTURTS       Russian       Household Populat         2614       POYMOTURE       Rorea       Household Populat         2615       POYMOTTORE       Korean       Household Populat         2616       POYMOTGREE       Greek       Household Populat         2617       POYMOTGRIA       Gujarati       Household Populat         2618       POYMOTGRIA       Gujarati       Household Populat         2619       POYMOTGRIA       Romanian       Household Populat         2611       POYMOTGRIA       Household Populat       Household Populat         2612       POYMOTGRIA       Household Populat       Household Populat         2613       POYMOTTROMA       Romanian	ulation by Mother Tongue
POYMOTTCHIN   Chinese N.O.S   Household Populat	ulation by Mother Tongue
2607       POYMOTCHIN       Chinese N.O.S       Household Populat         2608       POYMOTURED       Urdu       Household Populat         2609       POYMOTURET       Vietnamese       Household Populat         2610       POYMOTUKRA       Ukrainian       Household Populat         2611       POYMOTERS       Persian       Household Populat         2612       POYMOTRUS       Russian       Household Populat         2613       POYMOTUTC       Dutch       Household Populat         2614       POYMOTRUS       Korean       Household Populat         2615       POYMOTROKE       Korean       Household Populat         2616       POYMOTROMA       Korean       Household Populat         2617       POYMOTGUIA       Gujarati       Household Populat         2618       POYMOTROMA       Romanian       Household Populat         2619       POYMOTROMA       Romanian       Household Populat         2610       POYMOTHIND       Hindi       Household Populat         2611       POYMOTHIND       Hindi       Household Populat         2612       POYMOTINGE       Creeles       Household Populat         2612       POYMOTINGE       Creeles       Household Po	ulation by Mother Tongue
2608       POYMOTURDU       Urdu       Household Populat         2609       POYMOTURET       Vietnamese       Household Populat         2610       POYMOTURES       Ukrainian       Household Populat         2611       POYMOTERS       Persian       Household Populat         2612       POYMOTURD       Household Populat         2613       POYMOTDUTC       Dutch       Household Populat         2614       POYMOTGREE       Korean       Household Populat         2615       POYMOTGREE       Greek       Household Populat         2616       POYMOTGREE       Greek       Household Populat         2617       POYMOTGUIA       Gujarati       Household Populat         2618       POYMOTGUIA       Gujarati       Household Populat         2619       POYMOTHIND       Hindi       Household Populat         2620       POYMOTHIND       Hindi       Household Populat         2621       POYMOTCROA       Croatian       Household Populat         2622       POYMOTTRES       Greels       Household Populat         2623       POYMOTERED       Creels       Household Populat         2624       POYMOTERED       Creels       Household Populat	ulation by Mother Tongue
2609       POYMOTVIET       Vietnamese       Household Populat         2610       POYMOTUKRA       Ukrainian       Household Populat         2611       POYMOTRESS       Persian       Household Populat         2612       POYMOTRUSS       Russian       Household Populat         2613       POYMOTRONE       Household Populat         2614       POYMOTRORE       Korean       Household Populat         2615       POYMOTGREE       Greek       Household Populat         2616       POYMOTROM       Tamil       Household Populat         2617       POYMOTROMA       Romanian       Household Populat         2618       POYMOTROMA       Romanian       Household Populat         2619       POYMOTHIND       Hind       Household Populat         2620       POYMOTHING       Hungarian       Household Populat         2621       POYMOTCROA       Croatian       Household Populat         2622       POYMOTCROA       Croatian       Household Populat         2623       POYMOTEREO       Croeles       Household Populat         2624       POYMOTEREO       Croeles       Household Populat         2625       POYMOTIJABA       Japanese       Household Populat </td <td>ulation by Mother Tongue</td>	ulation by Mother Tongue
2610 POYMOTUKRA Ukrainian Household Populat 2611 POYMOTPERS Persian Household Populat 2612 POYMOTRUSS Russian Household Populat 2613 POYMOTBUTC Dutch Household Populat 2614 POYMOTRUS Korean Household Populat 2614 POYMOTRUS Greek Household Populat 2615 POYMOTRUS Greek Household Populat 2616 POYMOTRUS Greek Household Populat 2617 POYMOTGREE Greek Household Populat 2618 POYMOTGREE Greek Household Populat 2619 POYMOTGUJA Gujarati Household Populat 2619 POYMOTGUJA Gujarati Household Populat 2618 POYMOTGUJA Gujarati Household Populat 2619 POYMOTHIND Hindi Household Populat 2619 POYMOTHIND Hindi Household Populat 2620 POYMOTHING Hungarian Household Populat 2621 POYMOTEROA Croatian Household Populat 2622 POYMOTCROA Croatian Household Populat 2623 POYMOTERO Creoles Household Populat 2624 POYMOTERO Greek Household Populat 2624 POYMOTERO Bengali Household Populat 2625 POYMOTERO Bengali Household Populat 2626 POYMOTIANA Japanese Household Populat 2626 POYMOTIANA Japanese Household Populat 2626 POYMOTIANA Japanese Household Populat 2627 POYMOTEC Creck Household Populat 2628 POYMOTORA Somali Household Populat 2629 POYMOTERON English & French & Non-Official Household Populat 2629 POYMOTERON English & French & Non-Official Household Populat 2	ulation by Mother Tongue
POYMOTPERS   Persian	ulation by Mother Tongue
POYMOTRUSS   Russian   Household Populat	
POYMOTDUTC Dutch Household Populat 2614 POYMOTKORE Korean Household Populat 2615 POYMOTREE Greek Household Populat 2616 POYMOTTAMI Tamil Household Populat 2617 POYMOTGUJA Gujarati Household Populat 2618 POYMOTROMA Romanian Household Populat 2619 POYMOTHIND Hindi Household Populat 2620 POYMOTHUNG Hungarian Household Populat 2621 POYMOTROOA Croatian Household Populat 2622 POYMOTREO Creoles Household Populat 2623 POYMOTSERB Serbian Household Populat 2624 POYMOTSERB Household Populat 2625 POYMOTJAPA Japanese Household Populat 2626 POYMOTJAPA Japanese Household Populat 2627 POYMOTZEC Czech Household Populat 2628 POYMOTZEC Czech Household Populat 2629 POYMOTSENB Indigenous Languages Household Populat 2629 POYMOTSENB Indigenous Languages Household Populat 2629 POYMOTSHON Somali Household Populat 2629 POYMOTTHIN United Household Populat 2629 POYMOTSHON Somali Household Populat 2629 POYMOTTHIN Other Languages Household Populat 2630 POYMOTTHIN Other Languages Household Populat 2631 POYMOTTHIN Household Populat 2632 POYMOTTHIN Other Languages Household Populat 2633 POYMOTENN English & French Household Populat 2634 POYMOTENON English & Non-Official Household Populat 2635 POYMOTENON English & French Household Populat 2636 POYMOTENON English & French & Non-Official Household Populat 2636 POYTIMHPOP Total Household Populat 2637 POYTIMNI Non-Immigrant Household Populat 2638 POYTIMNI Non-Immigrant Household Populat	
POYMOTKORE   Korean	
POYMOTGREE Greek Household Populat Famil Famil Household Populat Famil Famil Household Populat Famil F	,
2616     POYMOTTAMI     Tamil     Household Populat       2617     POYMOTGUJA     Gujarati     Household Populat       2618     POYMOTROMA     Romanian     Household Populat       2619     POYMOTHIND     Hindi     Household Populat       2620     POYMOTHUNG     Hungarian     Household Populat       2621     POYMOTCROA     Croatian     Household Populat       2622     POYMOTCREO     Creoles     Household Populat       2623     POYMOTSERB     Serbian     Household Populat       2624     POYMOTIAPA     Japanese     Household Populat       2625     POYMOTIURK     Turkish     Household Populat       2626     POYMOTSOMA     Somali     Household Populat       2627     POYMOTSOMA     Somali     Household Populat       2628     POYMOTABOR     Indigenous Languages     Household Populat       2630     POYMOTOTHR     Other Languages     Household Populat       2631     POYMOTHNI     Multiple Languages     Household Populat       2632     POYMOTENON     English & French     Household Populat       2633     POYMOTENON     English & Non-Official     Household Populat       2634     POYMOTENON     English & French & Non-Official     Household Populat    <	ulation by Mother Tongue
2617       POYMOTGUJA       Gujarati       Household Populat         2618       POYMOTROMA       Romanian       Household Populat         2619       POYMOTHIND       Hindi       Household Populat         2620       POYMOTHUNG       Hungarian       Household Populat         2621       POYMOTGROA       Croatian       Household Populat         2622       POYMOTERO       Creoles       Household Populat         2623       POYMOTSERB       Serbian       Household Populat         2624       POYMOTBENG       Bengali       Household Populat         2625       POYMOTJAA       Japanese       Household Populat         2626       POYMOTJURK       Turkish       Household Populat         2627       POYMOTZEC       Czech       Household Populat         2628       POYMOTSOMA       Somali       Household Populat         2629       POYMOTABOR       Indigenous Languages       Household Populat         2630       POYMOTOTHR       Other Languages       Household Populat         2631       POYMOTHON       Other Languages       Household Populat         2632       POYMOTENON       English & French       Household Populat         2633       POYMOTENON <t< td=""><td>ulation by Mother Tongue</td></t<>	ulation by Mother Tongue
POYMOTROMA   Romanian   Household Populat	ulation by Mother Tongue
POYMOTHIND	ulation by Mother Tongue
POYMOTHUNG	ulation by Mother Tongue
POYMOTCROA   Croatian   Household Populat	ulation by Mother Tongue
POYMOTSERB   Serbian   Household Populat	ulation by Mother Tongue
2624     POYMOTBENG     Bengali     Household Populat       2625     POYMOTJAPA     Japanese     Household Populat       2626     POYMOTTURK     Turkish     Household Populat       2627     POYMOTZEC     Czech     Household Populat       2628     POYMOTSOMA     Somali     Household Populat       2629     POYMOTABOR     Indigenous Languages     Household Populat       2630     POYMOTTHR     Other Languages     Household Populat       2631     POYMOTMULT     Multiple Languages     Household Populat       2632     POYMOTENFR     English & French     Household Populat       2633     POYMOTENON     English & Non-Official     Household Populat       2634     POYMOTFNON     French & Non-Official     Household Populat       2635     POYMOTENO     English & French & Non-Official     Household Populat       2636     POYMOTENO     English & French & Non-Official     Household Populat       2637     POYMOTENO     Total Household Population     Household Populat       2637     POYTIMNI     Non-Immigrant     Household Populat	ulation by Mother Tongue
2625     POYMOTJAPA     Japanese     Household Populat       2626     POYMOTTURK     Turkish     Household Populat       2627     POYMOTCZEC     Czech     Household Populat       2628     POYMOTSOMA     Somali     Household Populat       2629     POYMOTABOR     Indigenous Languages     Household Populat       2630     POYMOTOTHR     Other Languages     Household Populat       2631     POYMOTMULT     Multiple Languages     Household Populat       2632     POYMOTENFR     English & French     Household Populat       2633     POYMOTENON     English & Non-Official     Household Populat       2634     POYMOTENON     French & Non-Official     Household Populat       2635     POYMOTENO     English & French & Non-Official     Household Populat       2636     POYMOTENO     English & French & Non-Official     Household Populat       2637     POYTIMHPOP     Total Household Population     Household Populat       2637     POYTIMNI     Non-Immigrant     Household Populat	ulation by Mother Tongue
2626     POYMOTTURK     Turkish     Household Populat       2627     POYMOTCZEC     Czech     Household Populat       2628     POYMOTSOMA     Somali     Household Populat       2629     POYMOTABOR     Indigenous Languages     Household Populat       2630     POYMOTOTHR     Other Languages     Household Populat       2631     POYMOTMULT     Multiple Languages     Household Populat       2632     POYMOTENFR     English & French     Household Populat       2633     POYMOTENON     English & Non-Official     Household Populat       2634     POYMOTFNON     French & Non-Official     Household Populat       2635     POYMOTENO     English & French & Non-Official     Household Populat       2636     POYMOTENO     Total Household Population     Household Populat       2637     POYTIMNI     Non-Immigrant     Household Populat	ulation by Mother Tongue
2627     POYMOTCZEC     Czech     Household Populat       2628     POYMOTSOMA     Somali     Household Populat       2629     POYMOTABOR     Indigenous Languages     Household Populat       2630     POYMOTOTHR     Other Languages     Household Populat       2631     POYMOTMULT     Multiple Languages     Household Populat       2632     POYMOTENFR     English & French     Household Populat       2633     POYMOTENON     English & Non-Official     Household Populat       2634     POYMOTFNON     French & Non-Official     Household Populat       2635     POYMOTENO     English & French & Non-Official     Household Populat       2636     POYTIMHPOP     Total Household Population     Household Populat       2637     POYTIMNI     Non-Immigrant     Household Populat	ulation by Mother Tongue
2628       POYMOTSOMA       Somali       Household Populat         2629       POYMOTABOR       Indigenous Languages       Household Populat         2630       POYMOTOTHR       Other Languages       Household Populat         2631       POYMOTENIT       Multiple Languages       Household Populat         2632       POYMOTENFR       English & French       Household Populat         2633       POYMOTENON       English & Non-Official       Household Populat         2634       POYMOTENON       French & Non-Official       Household Populat         2635       POYMOTENO       English & French & Non-Official       Household Populat         2636       POYTIMHPOP       Total Household Population       Household Populat         2637       POYTIMNI       Non-Immigrant       Household Populat	ulation by Mother Tongue
2629     POYMOTABOR     Indigenous Languages     Household Populat       2630     POYMOTOTHR     Other Languages     Household Populat       2631     POYMOTMULT     Multiple Languages     Household Populat       2632     POYMOTENFR     English & French     Household Populat       2633     POYMOTENON     English & Non-Official     Household Populat       2634     POYMOTENON     French & Non-Official     Household Populat       2635     POYMOTENO     English & French & Non-Official     Household Populat       2636     POYTIMHPOP     Total Household Population     Household Populat       2637     POYTIMNI     Non-Immigrant     Household Populat	ulation by Mother Tongue
2630     POYMOTOTHR     Other Languages     Household Populat       2631     POYMOTMULT     Multiple Languages     Household Populat       2632     POYMOTENRR     English & French     Household Populat       2633     POYMOTENON     English & Non-Official     Household Populat       2634     POYMOTFNON     French & Non-Official     Household Populat       2635     POYMOTENO     English & French & Non-Official     Household Populat       2636     POYTIMHPOP     Total Household Population     Household Populat       2637     POYTIMNI     Non-Immigrant     Household Populat	ulation by Mother Tongue
2631     POYMOTMULT     Multiple Languages     Household Populat       2632     POYMOTENFR     English & French     Household Populat       2633     POYMOTENON     English & Non-Official     Household Populat       2634     POYMOTFNON     French & Non-Official     Household Populat       2635     POYMOTENO     English & French & Non-Official     Household Populat       2636     POYTIMHPOP     Total Household Population     Household Populat       2637     POYTIMNI     Non-Immigrant     Household Populat	
2632     POYMOTENFR     English & French     Household Populat       2633     POYMOTENON     English & Non-Official     Household Populat       2634     POYMOTENON     French & Non-Official     Household Populat       2635     POYMOTENO     English & French & Non-Official     Household Populat       2636     POYTIMHPOP     Total Household Population     Household Populat       2637     POYTIMNI     Non-Immigrant     Household Populat	ulation by Mother Tongue
2633     POYMOTENON     English & Non-Official     Household Populat       2634     POYMOTENON     French & Non-Official     Household Populat       2635     POYMOTERNO     English & French & Non-Official     Household Populat       2636     POYTIMHPOP     Total Household Population     Household Populat       2637     POYTIMNI     Non-Immigrant     Household Populat	
2634     POYMOTFNON     French & Non-Official     Household Populat       2635     POYMOTERNO     English & French & Non-Official     Household Populat       2636     POYTIMHPOP     Total Household Population     Household Populat       2637     POYTIMNI     Non-Immigrant     Household Populat	
2635     POYMOTERNO     English & French & Non-Official     Household Populat       2636     POYTIMHPOP     Total Household Population     Household Populat       2637     POYTIMNI     Non-Immigrant     Household Populat	
2636     POYTIMHPOP     Total Household Population     Household Population       2637     POYTIMNI     Non-Immigrant     Household Population	
2637 POYTIMNI Non-Immigrant Household Populat	ulation by Notice Tongue ulation by Total Immigrants and Place of Birth
	ulation by Total Immigrants and Place of Birth
	ulation by Total Immigrants and Place of Birth
	ulation by Total Immigrants and Place of Birth
	ulation by Total Immigrants and Place of Birth



Ordor	Variable	Description	Category
	POYTIMAM	Americas	Household Population by Total Immigrants and Place of Birth
	POYTIMNAM	North America	Household Population by Total Immigrants and Place of Birth
	POYTIMUSA	United States	Household Population by Total Immigrants and Place of Birth
2644	POYTIMONAM	Other North America	Household Population by Total Immigrants and Place of Birth
	POYTIMCAM	Central America	Household Population by Total Immigrants and Place of Birth
	POYTIMELSA	El Salvador	Household Population by Total Immigrants and Place of Birth
	POYTIMMEXI POYTIMOCAM	Mexico Other Central America	Household Population by Total Immigrants and Place of Birth
	POYTIMOCAWI	Caribbean And Bermuda	Household Population by Total Immigrants and Place of Birth Household Population by Total Immigrants and Place of Birth
	POYTIMCUBA	Cuba	Household Population by Total Immigrants and Place of Birth
	POYTIMHAIT	Haiti	Household Population by Total Immigrants and Place of Birth
2652	POYTIMJAMA	Jamaica	Household Population by Total Immigrants and Place of Birth
	POYTIMTRIN	Trinidad And Tobago	Household Population by Total Immigrants and Place of Birth
	POYTIMOCB	Other Caribbean And Bermuda	Household Population by Total Immigrants and Place of Birth
	POYTIMSAM	South America	Household Population by Total Immigrants and Place of Birth Household Population by Total Immigrants and Place of Birth
	POYTIMBRAZ POYTIMCHIL	Brazil Chile	Household Population by Total Immigrants and Place of Birth
	POYTIMCOLO	Colombia	Household Population by Total Immigrants and Place of Birth
	POYTIMGUYA	Guyana	Household Population by Total Immigrants and Place of Birth
2660	POYTIMPERU	Peru	Household Population by Total Immigrants and Place of Birth
	POYTIMVENE	Venezuela	Household Population by Total Immigrants and Place of Birth
	POYTIMOSAM	Other South America	Household Population by Total Immigrants and Place of Birth
	POYTIMEU	Europe Wastern Europe	Household Population by Total Immigrants and Place of Birth
	POYTIMWEU POYTIMFRAN	Western Europe France	Household Population by Total Immigrants and Place of Birth Household Population by Total Immigrants and Place of Birth
	POYTIMGERM	Germany	Household Population by Total Immigrants and Place of Birth
	POYTIMNETH	Netherlands	Household Population by Total Immigrants and Place of Birth
2668	P0YTIMOWEU	Other Western Europe	Household Population by Total Immigrants and Place of Birth
	POYTIMEEU	Eastern Europe	Household Population by Total Immigrants and Place of Birth
	POYTIMCZEC	Czech Republic	Household Population by Total Immigrants and Place of Birth
	POYTIMHUNG	Hungary	Household Population by Total Immigrants and Place of Birth
	POYTIMMOLD POYTIMPOLA	Moldova Poland	Household Population by Total Immigrants and Place of Birth Household Population by Total Immigrants and Place of Birth
	POYTIMROMA	Romania	Household Population by Total Immigrants and Place of Birth
	POYTIMRUSS	Russia	Household Population by Total Immigrants and Place of Birth
2676	POYTIMUKRA	Ukraine	Household Population by Total Immigrants and Place of Birth
2677	POYTIMOEEU	Other Eastern Europe	Household Population by Total Immigrants and Place of Birth
	POYTIMNEU	Northern Europe	Household Population by Total Immigrants and Place of Birth
	POYTIMUK	United Kingdom	Household Population by Total Immigrants and Place of Birth
	POYTIMIREL POYTIMONEU	Ireland Other Northern Furence	Household Population by Total Immigrants and Place of Birth Household Population by Total Immigrants and Place of Birth
	POYTIMONEU	Other Northern Europe Southern Europe	Household Population by Total Immigrants and Place of Birth
	POYTIMGREE	Greece	Household Population by Total Immigrants and Place of Birth
	POYTIMITAL	Italy	Household Population by Total Immigrants and Place of Birth
2685	POYTIMPORT	Portugal	Household Population by Total Immigrants and Place of Birth
	POYTIMBOSN	Bosnia Herzegovina	Household Population by Total Immigrants and Place of Birth
	POYTIMCROA	Croatia	Household Population by Total Immigrants and Place of Birth
	POYTIMSERB	Serbia Other Southern Furence	Household Population by Total Immigrants and Place of Birth
	POYTIMOSEU POYTIMAF	Other Southern Europe Africa	Household Population by Total Immigrants and Place of Birth Household Population by Total Immigrants and Place of Birth
	POYTIMWAF	Western Africa	Household Population by Total Immigrants and Place of Birth
	POYTIMCOTE	Côte d'Ivoire	Household Population by Total Immigrants and Place of Birth
2693	POYTIMGHAN	Ghana	Household Population by Total Immigrants and Place of Birth
	POYTIMNIGE	Nigeria	Household Population by Total Immigrants and Place of Birth
	POYTIMOWAF	Other Western Africa	Household Population by Total Immigrants and Place of Birth
	POYTIMEAF	Eastern Africa	Household Population by Total Immigrants and Place of Birth
	POYTIMERIT POYTIMETHI	Eritrea Ethiopia	Household Population by Total Immigrants and Place of Birth Household Population by Total Immigrants and Place of Birth
	POYTIMETHI	Etniopia Kenya	Household Population by Total Immigrants and Place of Birth Household Population by Total Immigrants and Place of Birth
	POYTIMSOMA	Somalia	Household Population by Total Immigrants and Place of Birth
_	POYTIMTANZ	Tanzania	Household Population by Total Immigrants and Place of Birth
	POYTIMOEAF	Other Eastern Africa	Household Population by Total Immigrants and Place of Birth
	POYTIMCAF	Central Africa	Household Population by Total Immigrants and Place of Birth
	POYTIMCAME	Cameroon	Household Population by Total Immigrants and Place of Birth
	POYTIMCONG	Congo, The Democratic Republic of The	Household Population by Total Immigrants and Place of Birth
	POYTIMCAFO POYTIMNAF	Other Central Africa Northern Africa	Household Population by Total Immigrants and Place of Birth Household Population by Total Immigrants and Place of Birth
	POYTIMALGE	Algeria	Household Population by Total Immigrants and Place of Birth
	POYTIMEGYP	Egypt	Household Population by Total Immigrants and Place of Birth
-	POYTIMMORO	Morocco	Household Population by Total Immigrants and Place of Birth
$\overline{}$	P0YTIMTUNI	Tunisia	Household Population by Total Immigrants and Place of Birth
	POYTIMONAF	Other Northern Africa	Household Population by Total Immigrants and Place of Birth
	POYTIMSAF	Southern Africa	Household Population by Total Immigrants and Place of Birth
2714	POYTIMOSAE	South Africa Other Southern Africa	Household Population by Total Immigrants and Place of Birth
2715	POYTIMOSAF	Other Southern Africa Asia	Household Population by Total Immigrants and Place of Birth Household Population by Total Immigrants and Place of Birth
	ΡΩΥΤΙΜΔ		
2716	POYTIMA POYTIMWCA		
2716 2717	POYTIMA POYTIMWCA POYTIMAFGH	West Central Asia And Middle East Afghanistan	Household Population by Total Immigrants and Place of Birth Household Population by Total Immigrants and Place of Birth Household Population by Total Immigrants and Place of Birth
2716 2717 2718	POYTIMWCA	West Central Asia And Middle East	Household Population by Total Immigrants and Place of Birth



Order	Variable	Description	Category
2721	POYTIMISRA	Israel	Household Population by Total Immigrants and Place of Birth
2722	POYTIMLEBA	Lebanon	Household Population by Total Immigrants and Place of Birth
2723	POYTIMSAUD	Saudi Arabia	Household Population by Total Immigrants and Place of Birth
2724	POYTIMSYRI	Syria	Household Population by Total Immigrants and Place of Birth
2725	POYTIMTURK	Turkey	Household Population by Total Immigrants and Place of Birth
2726	POYTIMUAE	United Arab Emirates	Household Population by Total Immigrants and Place of Birth
2727	POYTIMOWCA	Other West Central Asia And Middle East	Household Population by Total Immigrants and Place of Birth
2728	POYTIMEA	Eastern Asia	Household Population by Total Immigrants and Place of Birth
2729	POYTIMCHIN	China	Household Population by Total Immigrants and Place of Birth
2730	POYTIMHONG	Hong Kong	Household Population by Total Immigrants and Place of Birth
2731	POYTIMJAPA	Japan	Household Population by Total Immigrants and Place of Birth
2732	POYTIMSKOR	South Korea	Household Population by Total Immigrants and Place of Birth
2733	POYTIMTAIW	Taiwan	Household Population by Total Immigrants and Place of Birth
2734	POYTIMOEA	Other Eastern Asia	Household Population by Total Immigrants and Place of Birth
2735	POYTIMSEA	Southeast Asia	Household Population by Total Immigrants and Place of Birth
2736	POYTIMCAMB	Cambodia	Household Population by Total Immigrants and Place of Birth
2737	POYTIMMALA	Malaysia	Household Population by Total Immigrants and Place of Birth
2738	POYTIMPHIL	Philippines	Household Population by Total Immigrants and Place of Birth
2739	POYTIMVIET	Vietnam	Household Population by Total Immigrants and Place of Birth
2740	POYTIMOSEA	Other Southeast Asia	Household Population by Total Immigrants and Place of Birth
2741	POYTIMSA	Southern Asia	Household Population by Total Immigrants and Place of Birth
2742	POYTIMBANG	Bangladesh	Household Population by Total Immigrants and Place of Birth
2743	POYTIMINDI	India	Household Population by Total Immigrants and Place of Birth
2744	POYTIMNEPA	Nepal	Household Population by Total Immigrants and Place of Birth
2745	POYTIMPAKI	Pakistan	Household Population by Total Immigrants and Place of Birth
2746	POYTIMSRI	Sri Lanka	Household Population by Total Immigrants and Place of Birth
2747	POYTIMOSA	Other Southern Asia	Household Population by Total Immigrants and Place of Birth
2748	POYTIMOCE	Oceania And Other	Household Population by Total Immigrants and Place of Birth
2749	POYTIMAUSS	Australia	Household Population by Total Immigrants and Place of Birth
2750	POYTIMFIJI	Fiji	Household Population by Total Immigrants and Place of Birth
2751	POYTIMOOCE	Other Oceania And Other	Household Population by Total Immigrants and Place of Birth
2752	POYTIMNPER	Non-Permanent Resident	Household Population by Total Immigrants and Place of Birth




## DemoStats Trends 2016-2043

1.   1564-990   2015 from Insurance   100   10				
1	Order	Variable	Description	
1	1			
10.0065600   2019 Ford Nationarchies   Recommend Front	2			
VILLAGEMENT   2021 Field Households	3			
1	4			
Proceedings   Process	5			
2017-200-200-200-200-200-200-200-200-200-20	6			
10   1948/8690   2021 Food Invanced St.	/			
302   Total Season   Control Season	8			
10   1728-0910   2025 Trait Stoucholos   Nouched Treed   10   10   10   10   10   10   10   1	9			
2021   7286/0000   2027 First   Foundation   1000				
13   1988/8940   2020 Testal Securiorists   Boucehood Provided				
14   1258/05/05   2023 Foot Procured				
15   VISIAGENER   2015 Total Rocarbooks   Societies				
16   Yil Ascention   2015 Total Households   Household Trend				
23   2326-0410   2032   Total Insurabelish   Insu				
30   1248-04990   2015 Total Households				
19   1748-04101   2015 Total Proceedings   Southerform   Southerform   Southerform   Southerform   19   1748-04101   2015 Total Proceedings   Southerform   19   1748-04101   2015 Total Proceedings   19   1748-04101   2015 Total Proceedings   19   1748-0410   2016 Total Proceedings   19   1748-0410   2018 Total Proceeding				
20   7358-0PHO   2035 Total Insusarbolds				
22 Y 7926-9110 CO25 Total troug-boules 20 Y 7926-9110 CO25 Total trough-boules 21 CO25 Y 7926-9110 CO25 Total trough-boules 22 CO25 Y 7926-9110 CO25 Total trough-boules 23 CO25 Y 7926-9110 CO25 Total trough-boules 24 CO25 Y 7926-9110 CO25 Total trough-boules 25 CO25 Y 7926-9110 CO25 Total trough-boules 26 CO25 Y 7926-9110 CO25 Total trough-boules 27 CO25 Y 7926-9110 CO25 Total trough-boules 28 CO25 Y 7926-9110 CO25 Total trough-boules 28 CO25 Y 7926-9110 CO25 Total trough-boules 29 CO25 Y 7926-9110 CO25 Total trough-boules 20 CO25 Y 7926 Y				
22 1738/SHOW COST Total Households Rogerhold Trend 23 1738/SHOW COST Total Households Rogerhold Trend 24 1738/SHOW COST Total Households Households Household Trend 25 1748/SHOW COST Total Households Households Household Trend 26 1748/SHOW COST Total Households Households Household Trend 27 1748/SHOW COST TOTAL HOUSEHOLD TREND TR				
23   YSBASHIED   2039 Total Isoschedick   Nosehold Trend   Nosehold Trend				
24   Y998ASHPD   2015 Total Households   Household Treed   26   YalaSHPD   2016 Total Incursebolds   Household Treed   27   YARASHPD   2014 Total Incursebolds   Household Treed   28   CALESTRICO   2014 Total Incursebolds   Household Treed   29   CALESTRICO   2015 Total Processor   2014 Total Incursebolds   Household Treed   20   CALESTRICO   2015 Total Processor				
235   MSBASHHO    2040 Total Households   Households   Household Trend				
25				
27				
20				
20				
10				
2015   2015				
23				
32   C2121HID   2020 To 2021 Percentage Change Total Households   Household Change				
3				
15				
36				
32				
38				
2027 HBD   2026 To 2028 Percentage Change Total Household S   Household Change				
40   C2728HHD   2028 To 2029 Percentage Change Total Household   Household Change				
12829HHD				
A33	42			
44   31332HHD	43			
45	44			
45   C3334HID   2033 To 2034 Percentage Change Total Households   Household Change	45	C3233HHD		Household Change
48	46	C3334HHD	2033 To 2034 Percentage Change Total Households	Household Change
49	47	C3435HHD	2034 To 2035 Percentage Change Total Households	Household Change
1	48	C3536HHD	2035 To 2036 Percentage Change Total Households	Household Change
51 C3839HHD 2038 To 2039 Percentage Change Total Households Household Change 52 C3940HHD 2039 To 2040 Percentage Change Total Households Household Change 53 C4041HHD 2041 To 2041 Percentage Change Total Households Household Change 54 C4142HHD 2041 To 2042 Percentage Change Total Households Household Change 55 C4243HHD 2041 To 2042 Percentage Change Total Households Household Change 56 CHCHHD HYTO CY Percentage Change Total Households Household Change 57 CC3HHD CYTO 3Y Percentage Change Total Households Household Change 58 CC5HHD CYTO 3Y Percentage Change Total Households Household Change 59 CC10HHD CYTO 3Y Percentage Change Total Households Household Change 60 Y168ASHPOP 2016 Total Household Population Household Change 61 Y178ASHPOP 2016 Total Household Population Household Change 62 Y188ASHPOP 2018 Total Household Population Household Population Trend 63 Y188ASHPOP 2018 Total Household Population Household Population Trend 64 Y208ASHPOP 2019 Total Household Population Household Population Household Population Trend 65 Y12BASHPOP 2017 Total Household Population Household Population Trend 66 Y12BASHPOP 2017 Total Household Population Household Population Trend 67 Y21BASHPOP 2017 Total Household Population Household Population Trend 68 Y21BASHPOP 2017 Total Household Population Household Population Trend 69 Y21BASHPOP 2017 Total Household Population Household Population Trend 69 Y21BASHPOP 2018 Total Household Population Household Population Trend 69 Y21BASHPOP 2018 Total Household Population Household Population Trend 69 Y21BASHPOP 2018 Total Household Population Household Population Trend 69 Y21BASHPOP 2018 Total Household Population Household Population Trend 69 Y21BASHPOP 2018 Total Household Population Household Population Trend 69 Y21BASHPOP 2018 Total Household Population Household Population Trend 69 Y21BASHPOP 2018 Total Household Population Household Population Trend 69 Y21BASHPOP 2018 Total Household Population Household Population Trend 69 Y21BASHPOP 2018 Total Household Population Household Populatio	49	C3637HHD	2036 To 2037 Percentage Change Total Households	Household Change
C3940HHD   2037 to 2040 Percentage Change Total Households   Household Change	50	C3738HHD	2037 To 2038 Percentage Change Total Households	Household Change
C4041HHD   2040 To 2042 Percentage Change Total Households   Household Change	51	C3839HHD	2038 To 2039 Percentage Change Total Households	Household Change
54 C4142HHD 2041 To 2042 Percentage Change Total Households Household Change 55 C4243HHD 2042 To 2043 Percentage Change Total Households Household Change 56 C4CHHD HYTO CY Percentage Change Total Households Household Change 57 CC3HHD CYTo SY Percentage Change Total Households Household Change 58 CC5HHD CYTO SY Percentage Change Total Households Household Change 59 CC10HHD CYTO 10V Percentage Change Total Households Household Change 60 Y168ASHPOP 2016 Total Household Population Household Change 61 Y178ASHPOP 2016 Total Household Population Household Population Trend 62 Y188ASHPOP 2017 Total Household Population Household Population Trend 63 Y198ASHPOP 2019 Total Household Population Household Population Trend 64 Y198ASHPOP 2010 Total Household Population Household Population Trend 65 Y198ASHPOP 2010 Total Household Population Household Population Trend 66 Y22BASHPOP 2020 Total Household Population Household Population Trend 67 Y18ASHPOP 2021 Total Household Population Household Population Trend 68 Y22BASHPOP 2022 Total Household Population Household Population Trend 68 Y24BASHPOP 2023 Total Household Population Household Population Trend 68 Y24BASHPOP 2023 Total Household Population Household Population Trend 69 Y25BASHPOP 2025 Total Household Population Household Population Trend 69 Y25BASHPOP 2025 Total Household Population Household Population Trend 69 Y25BASHPOP 2025 Total Household Population Household Population Trend 70 Y26BASHPOP 2025 Total Household Population Household Population Trend 71 Y27BASHPOP 2025 Total Household Population Household Population Trend 72 Y28BASHPOP 2025 Total Household Population Household Population Trend 73 Y29BASHPOP 2025 Total Household Population Household Population Trend 74 Y39BASHPOP 2025 Total Household Population Household Population Trend 75 Y31BASHPOP 2037 Total Household Population Household Population Trend 76 Y32BASHPOP 2037 Total Household Population Household Population Trend 77 Y38BASHPOP 2037 Total Household Population Household Population Trend 78 Y33BASHPOP 2	52	C3940HHD	2039 To 2040 Percentage Change Total Households	Household Change
55 C4243HHD 2042 To 2043 Percentage Change Total Households Household Change 56 CHCHHD HYTO CY Percentage Change Total Households Household Change 57 C3HHD CY To 3Y Percentage Change Total Households Household Change 58 CC5HHD CY To 5Y Percentage Change Total Households Household Change 59 CC10HD CY To 10Y Percentage Change Total Households Household Change 60 Y16BASHPOP 2016 Total Household Population Household Population Trend 61 Y17BASHPOP 2017 Total Household Population Household Population Trend 62 Y18BASHPOP 2018 Total Household Population Household Population Trend 63 Y19BASHPOP 2019 Total Household Population Household Population Trend 64 Y20BASHPOP 2010 Total Household Population Household Population Trend 65 Y21BASHPOP 2021 Total Household Population Household Population Trend 66 Y22BASHPOP 2021 Total Household Population Household Population Trend 67 Y23BASHPOP 2023 Total Household Population Household Population Trend 68 Y24BASHPOP 2023 Total Household Population Household Population Trend 68 Y24BASHPOP 2024 Total Household Population Household Population Trend 69 Y25BASHPOP 2024 Total Household Population Household Population Trend 69 Y25BASHPOP 2025 Total Household Population Household Population Trend 69 Y25BASHPOP 2025 Total Household Population Household Population Trend 69 Y25BASHPOP 2025 Total Household Population Household Population Trend 70 Y26BASHPOP 2027 Total Household Population Household Population Trend 71 Y27BASHPOP 2027 Total Household Population Household Population Trend 72 Y28BASHPOP 2028 Total Household Population Household Population Trend 73 Y29BASHPOP 2030 Total Household Population Household Population Trend 74 Y30BASHPOP 2031 Total Household Population Household Population Trend 75 Y31BASHPOP 2031 Total Household Population Household Population Trend 76 Y32BASHPOP 2031 Total Household Population Household Population Trend 77 Y33BASHPOP 2031 Total Household Population Household Population Trend 78 Y33BASHPOP 2031 Total Household Population Household Population Trend 79 Y35B	53	C4041HHD	2040 To 2041 Percentage Change Total Households	Household Change
Household Change				Household Change
CC3HHD CY To 3Y Percentage Change Total Households Household Change CC5HHD CY To 5Y Percentage Change Total Households Household Change CC5HHD CY To 10Y Percentage Change Total Households Household Change CC5HHD CY To 10Y Percentage Change Total Households Household Change CC5HHD CY To 10Y Percentage Change Total Households Household Population Household Population Trend CC5HHD CY To 10Y Percentage Change Total Household Population Household Population Trend CC5HHD CY 118ASHPOP 2015 Total Household Population Household Population Trend CC5H Y18BASHPOP 2015 Total Household Population Household Population Household Population Trend CC5H Y28BASHPOP 2019 Total Household Population Household Population Trend CC5H Y28BASHPOP 2020 Total Household Population Household Population Trend CC5H Y22BASHPOP 2021 Total Household Population Household Population Trend CC7H Y23BASHPOP 2021 Total Household Population Household Population Trend CC7H Y23BASHPOP 2023 Total Household Population Household Population Household Population Trend CC7H Y23BASHPOP 2023 Total Household Population Household Population Household Population Trend CC7H Y25BASHPOP 2025 Total Household Population Household Population Household Population Trend CC7H Y25BASHPOP 2025 Total Household Population Household Population Trend CC7H Y25BASHPOP 2025 Total Household Population Household Population Trend CC7H Y25BASHPOP 2025 Total Household Population Household Population Trend CC7H Y25BASHPOP 2025 Total Household Population Household Population Trend CC7H Y25BASHPOP 2025 Total Household Population Household Population Trend CC7H Y25BASHPOP 2025 Total Household Population Household Population Trend CC7H Y25BASHPOP 2025 Total Household Population Household Population Trend CC7H Y25BASHPOP 2025 Total Household Population Household Population Trend CC7H Y25BASHPOP 2025 Total Household Population Household Population Trend CC7H Y25BASHPOP 2025 Total Household Population Household Population Trend CC7H Y25BASHPOP 2025 Total Household Population Household Population T	55		0 0	
CCSHHD CYTo 5Y Percentage Change Total Households Household Change CCCOHHD CYTO 10Y Percentage Change Total Households Household Change CCCOHHD CYTO 10Y Percentage Change Total Households Household Change CYTO 5Y Percentage Change Total Household Population Household Population Trend CYTO 5Y Percentage Change Total Household Population Household Population Trend Household Population Trend CYTO 5Y Percentage Change Total Household Population Household Population Trend CYTO 5Y Percentage Change Total Household Population Household Population Trend CYTO 5Y Percentage Change Total Household Population Household Population Trend CYTO 5Y Percentage Change Total Household Population Household Population Trend CYTO 5Y Percentage Change Total Household Population Household Population Trend CYTO 5Y Percentage Change Total Household Population Household Population Trend CYTO 5Y Percentage Change Total Household Population Household Population Trend CYTO 5Y Percentage Change Total Household Population Household Population Trend CYTO 5Y Percentage Change Total Household Population Household Population Trend CYTO 5Y SASHPOP DOZA Total Household Population Household Population Trend CYTO 5Y SASHPOP DOZA Total Household Population Household Population Trend CYTO 5Y SASHPOP DOZA Total Household Population Household Population Trend CYTO 5Y SASHPOP DOZA Total Household Population Household Population Trend CYTO 5Y SASHPOP DOZA Total Household Population Household Population Trend CYTO 5Y SASHPOP DOZA Total Household Population Household Population Trend CYTO 5Y SASHPOP DOZA Total Household Population Household Population Trend Household Population Trend CYTO 5Y SASHPOP DOZA Total Household Population Household Population Trend CYTO 5Y SASHPOP DOZA Total Household Population Household Population Trend Household Population Trend CYTO 5Y SASHPOP DOZA Total Household Population Household Population Trend Household Population Trend CYTO 5Y SASHPOP DOZA Total Household Population Household Population Trend Household Population Trend C	56			
CC10HHD   CY To 10Y Percentage Change Total Households   Household Change	57			
Y16BASHPOP   2016 Total Household Population   Household Population Trend	58			
61Y17BASHPOP2017 Total Household PopulationHousehold Population Trend62Y18BASHPOP2018 Total Household PopulationHousehold Population Trend63Y19BASHPOP2019 Total Household PopulationHousehold Population Trend64Y20BASHPOP2020 Total Household PopulationHousehold Population Trend65Y21BASHPOP2021 Total Household PopulationHousehold Population Trend66Y22BASHPOP2022 Total Household PopulationHousehold Population Trend67Y23BASHPOP2023 Total Household PopulationHousehold Population Trend68Y24BASHPOP2024 Total Household PopulationHousehold Population Trend69Y25BASHPOP2025 Total Household PopulationHousehold Population Trend70Y26BASHPOP2025 Total Household PopulationHousehold Population Trend71Y27BASHPOP2027 Total Household PopulationHousehold Population Trend72Y28BASHPOP2028 Total Household PopulationHousehold Population Trend73Y29BASHPOP2029 Total Household PopulationHousehold Population Trend74Y30BASHPOP2031 Total Household PopulationHousehold Population Trend75Y31BASHPOP2031 Total Household PopulationHousehold Population Trend76Y32BASHPOP2032 Total Household PopulationHousehold Population Trend77Y33BASHPOP2033 Total Household PopulationHousehold Population Trend78Y34BASHPOP2033 Total Household PopulationHousehold Population T	59			
Y18BASHPOP   2018 Total Household Population   Household Population Trend			i ·	
63Y19BASHPOP2019 Total Household PopulationHousehold Population Trend64Y20BASHPOP2020 Total Household PopulationHousehold Population Trend65Y21BASHPOP2021 Total Household PopulationHousehold Population Trend66Y22BASHPOP2022 Total Household PopulationHousehold Population Trend67Y23BASHPOP2023 Total Household PopulationHousehold Population Trend68Y24BASHPOP2024 Total Household PopulationHousehold Population Trend69Y25BASHPOP2025 Total Household PopulationHousehold Population Trend70Y26BASHPOP2026 Total Household PopulationHousehold Population Trend71Y27BASHPOP2027 Total Household PopulationHousehold Population Trend72Y28BASHPOP2028 Total Household PopulationHousehold Population Trend73Y29BASHPOP2029 Total Household PopulationHousehold Population Trend74Y30BASHPOP2030 Total Household PopulationHousehold Population Trend75Y31BASHPOP2031 Total Household PopulationHousehold Population Trend76Y32BASHPOP2032 Total Household PopulationHousehold Population Trend77Y33BASHPOP2033 Total Household PopulationHousehold Population Trend78Y34BASHPOP2033 Total Household PopulationHousehold Population Trend79Y35BASHPOP2035 Total Household PopulationHousehold Population Trend79Y35BASHPOP2035 Total Household PopulationHousehold Population T	61			
64Y20BASHPOP2020 Total Household PopulationHousehold Population Trend65Y21BASHPOP2021 Total Household PopulationHousehold Population Trend66Y22BASHPOP2022 Total Household PopulationHousehold Population Trend67Y23BASHPOP2023 Total Household PopulationHousehold Population Trend68Y24BASHPOP2024 Total Household PopulationHousehold Population Trend69Y25BASHPOP2025 Total Household PopulationHousehold Population Trend70Y26BASHPOP2026 Total Household PopulationHousehold Population Trend71Y27BASHPOP2027 Total Household PopulationHousehold Population Trend72Y28BASHPOP2028 Total Household PopulationHousehold Population Trend73Y29BASHPOP2028 Total Household PopulationHousehold Population Trend74Y30BASHPOP2030 Total Household PopulationHousehold Population Trend75Y31BASHPOP2031 Total Household PopulationHousehold Population Trend76Y32BASHPOP2032 Total Household PopulationHousehold Population Trend77Y33BASHPOP2033 Total Household PopulationHousehold Population Trend78Y34BASHPOP2033 Total Household PopulationHousehold Population Trend79Y35BASHPOP2035 Total Household PopulationHousehold Population Trend79Y35BASHPOP2035 Total Household PopulationHousehold Population Trend	62		·	
65Y21BASHPOP2021 Total Household PopulationHousehold Population Trend66Y22BASHPOP2022 Total Household PopulationHousehold Population Trend67Y23BASHPOP2023 Total Household PopulationHousehold Population Trend68Y24BASHPOP2024 Total Household PopulationHousehold Population Trend69Y25BASHPOP2025 Total Household PopulationHousehold Population Trend70Y26BASHPOP2026 Total Household PopulationHousehold Population Trend71Y27BASHPOP2027 Total Household PopulationHousehold Population Trend72Y28BASHPOP2028 Total Household PopulationHousehold Population Trend73Y29BASHPOP2029 Total Household PopulationHousehold Population Trend74Y30BASHPOP2030 Total Household PopulationHousehold Population Trend75Y31BASHPOP2031 Total Household PopulationHousehold Population Trend76Y32BASHPOP2032 Total Household PopulationHousehold Population Trend77Y33BASHPOP2033 Total Household PopulationHousehold Population Trend78Y34BASHPOP2034 Total Household PopulationHousehold Population Trend79Y35BASHPOP2035 Total Household PopulationHousehold Population Trend79Y35BASHPOP2035 Total Household PopulationHousehold Population Trend				
66Y22BASHPOP2022 Total Household PopulationHousehold Population Trend67Y23BASHPOP2023 Total Household PopulationHousehold Population Trend68Y24BASHPOP2024 Total Household PopulationHousehold Population Trend69Y25BASHPOP2025 Total Household PopulationHousehold Population Trend70Y26BASHPOP2026 Total Household PopulationHousehold Population Trend71Y27BASHPOP2027 Total Household PopulationHousehold Population Trend72Y28BASHPOP2028 Total Household PopulationHousehold Population Trend73Y29BASHPOP2029 Total Household PopulationHousehold Population Trend74Y30BASHPOP2030 Total Household PopulationHousehold Population Trend75Y31BASHPOP2031 Total Household PopulationHousehold Population Trend76Y32BASHPOP2032 Total Household PopulationHousehold Population Trend77Y33BASHPOP2033 Total Household PopulationHousehold Population Trend78Y34BASHPOP2033 Total Household PopulationHousehold Population Trend79Y35BASHPOP2035 Total Household PopulationHousehold Population Trend79Y35BASHPOP2035 Total Household PopulationHousehold Population Trend	64			
67Y23BASHPOP2023 Total Household PopulationHousehold Population Trend68Y24BASHPOP2024 Total Household PopulationHousehold Population Trend69Y25BASHPOP2025 Total Household PopulationHousehold Population Trend70Y26BASHPOP2026 Total Household PopulationHousehold Population Trend71Y27BASHPOP2027 Total Household PopulationHousehold Population Trend72Y28BASHPOP2028 Total Household PopulationHousehold Population Trend73Y29BASHPOP2029 Total Household PopulationHousehold Population Trend74Y30BASHPOP2030 Total Household PopulationHousehold Population Trend75Y31BASHPOP2031 Total Household PopulationHousehold Population Trend76Y32BASHPOP2032 Total Household PopulationHousehold Population Trend77Y33BASHPOP2033 Total Household PopulationHousehold Population Trend78Y34BASHPOP2034 Total Household PopulationHousehold Population Trend79Y35BASHPOP2035 Total Household PopulationHousehold Population Trend79Y35BASHPOP2035 Total Household PopulationHousehold Population Trend			i ·	
68       Y24BASHPOP       2024 Total Household Population       Household Population Trend         69       Y25BASHPOP       2025 Total Household Population       Household Population Trend         70       Y26BASHPOP       2026 Total Household Population       Household Population Trend         71       Y27BASHPOP       2027 Total Household Population       Household Population Trend         72       Y28BASHPOP       2028 Total Household Population       Household Population Trend         73       Y29BASHPOP       2029 Total Household Population       Household Population Trend         74       Y30BASHPOP       2030 Total Household Population       Household Population Trend         75       Y31BASHPOP       2031 Total Household Population       Household Population Trend         76       Y32BASHPOP       2032 Total Household Population       Household Population Trend         77       Y33BASHPOP       2033 Total Household Population       Household Population Trend         78       Y34BASHPOP       2034 Total Household Population       Household Population Trend         78       Y34BASHPOP       2035 Total Household Population       Household Population Trend         79       Y35BASHPOP       2035 Total Household Population       Household Population Trend	66			
69 Y25BASHPOP 2025 Total Household Population Household Population Trend 70 Y26BASHPOP 2026 Total Household Population Household Population Trend 71 Y27BASHPOP 2027 Total Household Population Household Population Trend 72 Y28BASHPOP 2028 Total Household Population Household Population Trend 73 Y29BASHPOP 2029 Total Household Population Household Population Trend 74 Y30BASHPOP 2030 Total Household Population Household Population Trend 75 Y31BASHPOP 2031 Total Household Population Household Population Trend 76 Y32BASHPOP 2032 Total Household Population Household Population Trend 77 Y33BASHPOP 2033 Total Household Population Household Population Trend 78 Y34BASHPOP 2033 Total Household Population Household Population Trend 78 Y34BASHPOP 2034 Total Household Population Household Population Trend 79 Y35BASHPOP 2035 Total Household Population Household Population Trend 79 Y35BASHPOP 2035 Total Household Population Household Population Trend	67		i ·	
70 Y26BASHPOP 2026 Total Household Population Household Population Trend 71 Y27BASHPOP 2027 Total Household Population Household Population Trend 72 Y28BASHPOP 2028 Total Household Population Household Population Trend 73 Y29BASHPOP 2029 Total Household Population Household Population Trend 74 Y30BASHPOP 2030 Total Household Population Household Population Trend 75 Y31BASHPOP 2031 Total Household Population Household Population Trend 76 Y32BASHPOP 2032 Total Household Population Household Population Trend 77 Y33BASHPOP 2033 Total Household Population Household Population Trend 78 Y34BASHPOP 2031 Total Household Population Household Population Trend 79 Y35BASHPOP 2035 Total Household Population Household Population Trend 79 Y35BASHPOP 2035 Total Household Population Household Population Trend				
71     Y27BASHPOP     2027 Total Household Population     Household Population Trend       72     Y28BASHPOP     2028 Total Household Population     Household Population Trend       73     Y29BASHPOP     2029 Total Household Population     Household Population Trend       74     Y30BASHPOP     2030 Total Household Population     Household Population Trend       75     Y31BASHPOP     2031 Total Household Population     Household Population Trend       76     Y32BASHPOP     2032 Total Household Population     Household Population Trend       77     Y33BASHPOP     2033 Total Household Population     Household Population Trend       78     Y34BASHPOP     2034 Total Household Population     Household Population Trend       79     Y35BASHPOP     2035 Total Household Population     Household Population Trend	69			
72     Y28BASHPOP     2028 Total Household Population     Household Population Trend       73     Y29BASHPOP     2029 Total Household Population     Household Population Trend       74     Y30BASHPOP     2030 Total Household Population     Household Population Trend       75     Y31BASHPOP     2031 Total Household Population     Household Population Trend       76     Y32BASHPOP     2032 Total Household Population     Household Population Trend       77     Y33BASHPOP     2033 Total Household Population     Household Population Trend       78     Y34BASHPOP     2034 Total Household Population     Household Population Trend       79     Y35BASHPOP     2035 Total Household Population     Household Population Trend				
73 Y29BASHPOP 2029 Total Household Population Household Population Trend 74 Y30BASHPOP 2030 Total Household Population Household Population Trend 75 Y31BASHPOP 2031 Total Household Population Household Population Trend 76 Y32BASHPOP 2032 Total Household Population Household Population Trend 77 Y33BASHPOP 2033 Total Household Population Household Population Trend 78 Y34BASHPOP 2034 Total Household Population Household Population Trend 79 Y35BASHPOP 2035 Total Household Population Household Population Trend	71			
74     Y30BASHPOP     2030 Total Household Population     Household Population Trend       75     Y31BASHPOP     2031 Total Household Population     Household Population Trend       76     Y32BASHPOP     2032 Total Household Population     Household Population Trend       77     Y33BASHPOP     2033 Total Household Population     Household Population Trend       78     Y34BASHPOP     2034 Total Household Population     Household Population Trend       79     Y35BASHPOP     2035 Total Household Population     Household Population Trend				
75 Y31BASHPOP 2031 Total Household Population Household Population Trend 76 Y32BASHPOP 2032 Total Household Population Household Population Trend 77 Y33BASHPOP 2033 Total Household Population Household Population Trend 78 Y34BASHPOP 2034 Total Household Population Household Population Trend 79 Y35BASHPOP 2035 Total Household Population Household Population Trend				•
76 Y32BASHPOP 2032 Total Household Population Household Population Trend 77 Y33BASHPOP 2033 Total Household Population Household Population Trend 78 Y34BASHPOP 2034 Total Household Population Household Population Trend 79 Y35BASHPOP 2035 Total Household Population Household Population Trend				
77 Y33BASHPOP 2033 Total Household Population Household Population Trend 78 Y34BASHPOP 2034 Total Household Population Household Population Trend 79 Y35BASHPOP 2035 Total Household Population Household Population Trend				
78 Y34BASHPOP 2034 Total Household Population Household Population Trend 79 Y35BASHPOP 2035 Total Household Population Household Population Trend	76		i ·	
79 Y35BASHPOP 2035 Total Household Population Household Population Trend	77			
80   Y36BASHPOP   2036 Total Household Population   Household Population Trend				•
	80	1,39RYZHLOL	J2U36 TOTAL HOUSEHOLD Population	Household Population Trend



Category	
SassAssProP   2038 Total Household Population   Household Populati	
3398ASHPOP   2003 Total Household Population   Household Populatio	
Section	
Mathematics	
M28ASHPOP   D042 Total Household Population	
8	
C6127HPOP   2016 To 2017 Percentage Change Total Household Population   Household Population Change	
C1738HPOP   2017 To 2018 Percentage Change Total Household Population   Household Population Change	
10. C3259HPOP 2015 10 2019 Percentage Change Total Household Population Household Population Change 20. C2021HPOP 2020 To 2021 Percentage Change Total Household Population Household Population Change 20. C2021HPOP 2020 To 2021 Percentage Change Total Household Population Household Population Household Population Change 20. C2021HPOP 2022 To 2023 Percentage Change Total Household Population Household Population Change 20. C2021HPOP 2022 To 2023 Percentage Change Total Household Population Household Population Household Population Household Population Change 20. C222HPOP 2024 To 2023 Percentage Change Total Household Population Household Population Household Population Change 20. C222HPOP 2024 To 2025 Percentage Change Total Household Population Household Population Change 20. C222HPOP 2025 To 2025 Percentage Change Total Household Population Household Population Change 20. C222HPOP 2025 To 2025 Percentage Change Total Household Population Household Population Change 20. C227SHPOP 2025 To 2025 Percentage Change Total Household Population Household Population Household Population Change 20. C227SHPOP 2025 To 2025 Percentage Change Total Household Population Household Po	
51         C1920HPOP         2015 To 2020 Percentage Change Total Household Population         Household Population Change           92         C2021HPOP         2021 To 2022 Percentage Change Total Household Population         Household Population Change           94         C2223HPOP         2021 To 2022 Percentage Change Total Household Population         Household Population Change           95         C2234HPOP         2023 To 2023 Percentage Change Total Household Population         Household Population Change           96         C2425HPOP         2023 To 2024 Percentage Change Total Household Population         Household Population Change           97         C2525HPOP         2023 To 2025 Percentage Change Total Household Population         Household Population Change           98         C2627HPOP         2025 To 2025 Percentage Change Total Household Population         Household Population Change           99         C2725HPOP         2025 To 2029 Percentage Change Total Household Population         Household Population Change           100         C2829HPOP         2025 To 2029 Percentage Change Total Household Population         Household Population Change           101         C2930HPOP         203 To 2039 Percentage Change Total Household Population         Household Population Change           102         C3031HPOP         203 To 2033 Percentage Change Total Household Population         Household Population Change <td></td>	
2021HPOP 2021 To 2021 Percentage Change Total Household Population Household Population Change 2021 Capta Population Population Change 2022 To 2023 Percentage Change Total Household Population Household Population Change 2023 To 2024 Percentage Change Total Household Population Household Population Change 2023 To 2024 Percentage Change Total Household Population Household Population Change 2023 To 2024 Percentage Change Total Household Population Household Population Change 2023 To 2025 Percentage Change Total Household Population Household Population Change 2025 Percentage Change Total Household Population Household Population Change 2025 Percentage Change Total Household Population Household Population Change 2027 Percentage Change Total Household Population Household Population Change 2027 Percentage Change Total Household Population Household Population Change 2027 Percentage Change Total Household Population Household Population Change 2029 Percentage Change Total Household Population Household Population Household Population Change 2023 Percentage Change Total Household Population Household Population Change 2023 Percentage Change Total Household Population Household Population Change 2023 Percentage Change Total Household Population Household Population Change 2023 Percentage Change Total Household Population Household Population Change 2023 Percentage Change Total Household Population Household Population Change 2023 Percentage Change Total Household Population Household Population Change 2023 Percentage Change Total Household Population Household Population Change 2023 Percentage Change Total Household Population Household Population Change 2023 Percentage Change Total Household Population Household Population Change 2023 Percentage Change Total Household Population Household Population Change 2023 Percentage Change Total Household Population Household Population Change 2023 Percentage Change Total Household Population Household Population Household Population Change 2023 Percentage Change Total Househ	
2012 LIPPOP 2021 To 2022 Percentage Change Total Household Population Household Population Change 2021 To 2023 Percentage Change Total Household Population Household Population Household Population Change 2021 To 2023 Percentage Change Total Household Population Household Population Household Population Change 2022 To 2023 Percentage Change Total Household Population Household Population Household Population Change 2022 To 2023 Percentage Change Total Household Population Household Population Household Population Change 2022 To 2023 Percentage Change Total Household Population Household Population Household Population Change 2022 To 2023 Percentage Change Total Household Population Household Population Change 2023 To 2023 Percentage Change Total Household Population Household Population Change 2023 To 2023 Percentage Change Total Household Population Household Population Household Population Change 2023 To 2023 Percentage Change Total Household Population Change 2023 To 2033 Percentage Change Total Household Population Household Population Household Population Household Population Change 2023 To 2033 Percentage Change Total Household Population H	
C2223HPOP 2022 To 2023 Percentage Change Total Household Population Household Population Change C2425HPOP 2023 To 2024 For extrage Change Total Household Population Household Population Household Population Change C2425HPOP 2025 To 2025 Percentage Change Total Household Population Household Population Change C2526HPOP 2025 To 2025 Percentage Change Total Household Population Household Population Change C2526HPOP 2025 To 2025 Percentage Change Total Household Population Household Population Change C2728HPOP 2027 To 2028 Percentage Change Total Household Population Household Population Change C2728HPOP 2027 To 2028 Percentage Change Total Household Population Household Population Change Household Population Change C2728HPOP 2027 To 2029 Percentage Change Total Household Population Household Population Change C2728HPOP 2029 To 2029 Percentage Change Total Household Population Household Population Household Population Change C2728HPOP 2023 To 2023 Percentage Change Total Household Population Household Population Household Population Change C2728HPOP 2023 To 2023 Percentage Change Total Household Population Household Population Household Population Change C2728HPOP 2023 To 2023 Percentage Change Total Household Population Household Population Household Population Household Population Change C2728HPOP 2023 To 2023 Percentage Change Total Household Population Household Population Change C2728HPOP 2023 To 2023 Percentage Change Total Household Population Household Population Change C2728HPOP 2023 To 2023 Percentage Change Total Household Population Household Population Change C2728HPOP 2023 To 2023 Percentage Change Total Household Population Household Population Change C2728HPOP 2024 To 2023 Percentage Change Total Household Population Household Population Change C2728HPOP 2024 To 2023 Percentage Change Total Household Population Household Population Change C2728HPOP 2024 To 2024 Percentage Change Total Household Population Household Population Change C2728HPOP 2024 Total Population Change C2728HPOP 2024 Total Populat	
55 C3234HPOP 2023 To 2024 Percentage Change Total Household Population Household Population Change 56 C3245HPOP 2025 To 2025 Percentage Change Total Household Population Household Population Change 97 C2556HPOP 2025 To 2025 Percentage Change Total Household Population Household Population Change 98 C2677HPOP 2026 To 2025 Percentage Change Total Household Population Household Population Change 99 C2728HPOP 2028 To 2029 Percentage Change Total Household Population Household Population Change 100 C2829HPOP 2028 To 2029 Percentage Change Total Household Population Household Population Change 101 C2930HPOP 2028 To 2029 Percentage Change Total Household Population Household Population Change 102 C3031HPOP 2030 To 2039 Percentage Change Total Household Population Household Population Change 103 C3132HPOP 2031 To 2039 Percentage Change Total Household Population Household Population Change 103 C3132HPOP 2031 To 2033 Percentage Change Total Household Population Household Population Change 103 C3132HPOP 2031 To 2033 Percentage Change Total Household Population Household Population Household Population Change 105 C3334HPOP 2033 To 2034 Percentage Change Total Household Population Household Population Household Population Household Population Change 105 C3334HPOP 2033 To 2038 Percentage Change Total Household Population Household Population Household Population Change 107 C3336HPOP 2035 To 2035 Percentage Change Total Household Population Household Population Household Population Change 108 C3335HPOP 2035 To 2035 Percentage Change Total Household Population Household Population Change 109 C3738HPOP 2037 To 2038 Percentage Change Total Household Population Household Population Change 110 C3339HPOP 2037 To 2038 Percentage Change Total Household Population Household Population Change 111 C3940HPOP 2037 To 2038 Percentage Change Total Household Population Household Population Change 111 C3940HPOP 2047 To 2038 Percentage Change Total Household Population Household Population Change 111 C4041HPOP 2040 To 2042 Percentage Change T	
C2425HPDP   2024 To 2025 Percentage Change Total Household Population   Household Population Change	
No.   C2722HPOP   2027 To 2028 Percentage Change Total Household Population   Household Population Change	
99 (2728HPOP 2027 To 2028 Percentage Change Total Household Population Household Population Change (2829HPOP 2028 To 2029 Percentage Change Total Household Population Household Population Household Population Change (2021) (2930HPOP 2030 To 2030 Percentage Change Total Household Population Household Population Household Population Change (2031HPOP 2030 To 2031 Percentage Change Total Household Population Household Population Change (2031HPOP 2031 To 2023 Percentage Change Total Household Population Household Population Change (2333HPOP 2031 To 2023 Percentage Change Total Household Population Household Population Change (2333HPOP 2032 To 2033 Percentage Change Total Household Population Household Population Change (2333HPOP 2033 To 2038 Percentage Change Total Household Population Household Population Change (2335HPOP 2033 To 2038 Percentage Change Total Household Population Household Population Change (2335HPOP 2035 To 2036 Percentage Change Total Household Population Household Population Change (2335HPOP 2035 To 2038 Percentage Change Total Household Population Household Population Change (2335HPOP 2035 To 2038 Percentage Change Total Household Population Household Population Change (2335HPOP 2037 To 2038 Percentage Change Total Household Population Household Population Change (2335HPOP 2035 To 2038 Percentage Change Total Household Population Household Population Change (2335HPOP 2035 To 2039 Percentage Change Total Household Population Household Population Change (2335HPOP 2035 To 2039 Percentage Change Total Household Population Household Population Household Population Change (2404HPOP 2040 To 2041 Percentage Change Total Household Population Household Population Change (2404HPOP 2040 To 2042 Percentage Change Total Household Population Household Population Household Population Change (2404HPOP 2040 To 2042 Percentage Change Total Household Population Household Population Change (2404HPOP 2040 To 2042 Percentage Change Total Household Population Household Population Change (2404HPOP 2040 To 2042 Percentag	
101   C2930HPOP   2028 To 2030 Percentage Change Total Household Population   Household Population Change   101   C2930HPOP   2029 To 2030 Percentage Change Total Household Population   Household Population Change   103   C3031HPOP   2031 To 2031 Percentage Change Total Household Population   Household Population Change   103   C3132HPOP   2031 To 2032 Percentage Change Total Household Population   Household Population Change   104   C3233HPOP   2031 To 2032 Percentage Change Total Household Population   Household Population Change   105   C3334HPOP   2033 To 2034 Percentage Change Total Household Population   Household Population Change   106   C3354HPOP   2034 To 2035 Percentage Change Total Household Population   Household Population Change   107   C3536HPOP   2035 To 2036 Percentage Change Total Household Population   Household Population Change   108   C3637HPOP   2035 To 2036 Percentage Change Total Household Population   Household Population Change   108   C3637HPOP   2036 To 2037 Percentage Change Total Household Population   Household Population Change   108   C3637HPOP   2036 To 2037 Percentage Change Total Household Population   Household Population Change   108   C3637HPOP   2038 To 2039 Percentage Change Total Household Population   Household Population Change   110   C3839HPOP   2038 To 2039 Percentage Change Total Household Population   Household Population Change   111   C3940HPOP   2039 To 2040 Percentage Change Total Household Population   Household Population Change   112   C4041HPOP   2040 To 2041 Percentage Change Total Household Population   Household Population   Household Population   Household Population Change   113   C4142HPOP   2041 To 2042 Percentage Change Total Household Population   Household Population Change   114   C4243HPOP   2041 To 2042 Percentage Change Total Household Population   Household Population Change   115   C4144POP   2041 Total Population   Household Population   Household Population Change   117   C5140POP   2047 Total Population   Population Trend   Populati	
C2930HPOP   2029 To 2030 Percentage Change Total Household Population   Household Population Change   C3031HPOP   2031 To 2031 Percentage Change Total Household Population   Household Population Change   C3031HPOP   2031 To 2032 Percentage Change Total Household Population   Household Population Change   C3233HPOP   2031 To 2033 Percentage Change Total Household Population   Household Population Change   C3233HPOP   2033 To 2034 Percentage Change Total Household Population   Household Population Change   C3233HPOP   2034 To 2035 Percentage Change Total Household Population   Household Population Change   C3233HPOP   2035 To 2036 Percentage Change Total Household Population   Household Population Change   C3233HPOP   2035 To 2036 Percentage Change Total Household Population   Household Population Change   C3238HPOP   2036 To 2037 Percentage Change Total Household Population   Household Population Change   C3238HPOP   2037 To 2038 Percentage Change Total Household Population   Household Population Change   C3238HPOP   2037 To 2038 Percentage Change Total Household Population   Household Population Change   C3238HPOP   2037 To 2039 Percentage Change Total Household Population   Household Population Change   C3238HPOP   2038 To 2039 Percentage Change Total Household Population   Household Population Change   C4244HPOP   2041 To 2042 Percentage Change Total Household Population   Household Population Change   C4424HPOP   2041 To 2042 Percentage Change Total Household Population   Household Population Change   C4424HPOP   2041 To 2042 Percentage Change Total Household Population   Household Population Change   C4424HPOP   C475 To 2042 Percentage Change Total Household Population   Household Population Change   C4424HPOP   C475 To 2042 Percentage Change Total Household Population   Household Population Change   C4424HPOP   C475 Total Population   C4424HPOP   C475 Total Population   Population   Household Population Change   C4424HPOP   C475 Total Population   C4424HPOP   C475 Total Population   Population   Populati	
102 C3031HPOP 2030 To 2031 Percentage Change Total Household Population Household Population Change (3132HPOP) 2031 To 2032 Percentage Change Total Household Population Household Population Change (104 C3233HPOP) 2033 To 2033 Percentage Change Total Household Population Household Population Change (3334HPOP) 2033 To 2034 Percentage Change Total Household Population Household Population Change (3435HPOP) 2034 To 2035 Percentage Change Total Household Population Household Population Change (3435HPOP) 2035 To 2035 Percentage Change Total Household Population Household Population Change (3435HPOP) 2035 To 2035 Percentage Change Total Household Population Household Population Change (3637HPOP) 2035 To 2037 Percentage Change Total Household Population Household Population Change (3738HPOP) 2036 To 2037 Percentage Change Total Household Population Household Population Change (3738HPOP) 2037 To 2038 Percentage Change Total Household Population Household Population Change (3738HPOP) 2037 To 2039 Percentage Change Total Household Population Household Population Change (3940HPOP) 2039 To 2040 Percentage Change Total Household Population Household Population Change (3940HPOP) 2037 To 2042 Percentage Change Total Household Population Household Population Change (3442HPOP) 2041 To 2042 Percentage Change Total Household Population Household Population Change (3442HPOP) 2041 To 2042 Percentage Change Total Household Population Household Population Change (3442HPOP) 2041 To 2042 Percentage Change Total Household Population Household Population Change (3442HPOP) 2041 To 2042 Percentage Change Total Household Population Household Population Change (3442HPOP) 2041 To 2042 Percentage Change Total Household Population Household Population Change (3442HPOP) 2041 To 2042 Percentage Change Total Household Population Household Population Change (3442HPOP) 2041 Total Population Change (3442HPOP) 2041 Total Population Change (3442HPOP) 2042 Total Population Population Population Population Population Population Population Population Popul	
103 C3132HPOP 2031 To 2032 Percentage Change Total Household Population Household Population Change (3233HPOP 2037 To 2033 Percentage Change Total Household Population Household Population Change (3233HPOP 2033 To 2034 Percentage Change Total Household Population Household Population Change (3245HPOP 2034 To 2035 Percentage Change Total Household Population Household Population Change (3245HPOP 2035 To 2036 Percentage Change Total Household Population Household Population Change (3253HPOP 2035 To 2036 Percentage Change Total Household Population Household Population Change (3253HPOP 2036 To 2037 Percentage Change Total Household Population Household Population Change (3238HPOP 2037 To 2038 Percentage Change Total Household Population Household Population Change (3238HPOP 2037 To 2038 Percentage Change Total Household Population Household Population Change (3238HPOP 2038 To 2039 Percentage Change Total Household Population Household Population Change (324HPOP 2039 To 2038 To 2039 Percentage Change Total Household Population Household Population Change (324HPOP 2039 To 2040 Percentage Change Total Household Population Household Population Change (324HPOP 2040 To 2042 Percentage Change Total Household Population Household Population Change (324HPOP 2041 To 2042 Percentage Change Total Household Population Household Population Change (324HPOP 2041 To 2042 Percentage Change Total Household Population Household Population Change (344HPOP 2041 To 2042 Percentage Change Total Household Population Household Population Change (344HPOP 2045 Population Change (344HPOP 2045 Population Population Household Population Change (344HPOP 2045 Population Change (344HPOP 2045 Population	
C3233HPOP   2032 To 2033 Percentage Change Total Household Population   Household Population Change	
C3334HPOP   2033 To 2034 Percentage Change Total Household Population   Household Population Change	
106 C3435HPOP 2034 To 2035 Percentage Change Total Household Population Household Population Change 107 C3536HPOP 2035 To 2036 Percentage Change Total Household Population Household Population Change 108 C3637HPOP 2036 To 2037 Percentage Change Total Household Population Household Population Change 109 C3738HPOP 2037 To 2038 Percentage Change Total Household Population Household Population Change 110 C3839HPOP 2038 To 2039 Percentage Change Total Household Population Household Population Change 111 C3940HPOP 2039 To 2040 Percentage Change Total Household Population Household Population Change 112 C4041HPOP 2040 To 2041 Percentage Change Total Household Population Household Population Change 113 C4142HPOP 2040 To 2041 Percentage Change Total Household Population Household Population Change 114 C4243HPOP 2041 To 2042 Percentage Change Total Household Population Household Population Change 115 CHCHPOP HY To CY Percentage Change Total Household Population Household Population Change 116 CC3HPOP CY To 3Y Percentage Change Total Household Population Household Population Change 117 CC5HPOP CY To 3Y Percentage Change Total Household Population Household Population Change 118 CC10HPOP CY To 10Y Percentage Change Total Household Population Household Population Change 119 Y16BASPOP 2016 Total Population Population Population Population Trend 120 Y17BASPOP 2016 Total Population Population Population Population Population Trend 121 Y18BASPOP 2018 Total Population Population Population Population Trend Population Trend Population Trend Population Trend Population Population Population Population Trend Popula	
107 C3536HPOP 2035 To 2036 Percentage Change Total Household Population Household Population Change C3637HPOP 2036 To 2037 Percentage Change Total Household Population Household Population Change C3738HPOP 2037 To 2038 Percentage Change Total Household Population Household Population Change C3738HPOP 2038 To 2039 Percentage Change Total Household Population Household Population Change C3738HPOP 2039 To 2040 Percentage Change Total Household Population Household Population Change C4041HPOP 2039 To 2040 Percentage Change Total Household Population Household Population Change C4041HPOP 2040 To 2041 Percentage Change Total Household Population Household Population Change C4041HPOP 2041 To 2042 Percentage Change Total Household Population Household Population Change C4424HPOP 2041 To 2042 Percentage Change Total Household Population Household Population Change C4424HPOP 2042 To 2043 Percentage Change Total Household Population Household Population Change C4424HPOP HYTO CY Percentage Change Total Household Population Household Population Change C4424HPOP HYTO CY Percentage Change Total Household Population Household Population Change C4424HPOP HYTO CY Percentage Change Total Household Population Household Population Change C4424HPOP HYTO CY Percentage Change Total Household Population Household Population Change C4424HPOP HYTO CY Percentage Change Total Household Population Household Population Change C4424HPOP C475 10Y Percentage Change Total Household Population Household Population Change C5442HPOP C545 10Y Percentage Change Total Household Population Household Population Population Trend Populati	
C3637HPOP   2036 To 2037 Percentage Change Total Household Population   Household Population Change	
109 C3738HPOP 2037 To 2038 Percentage Change Total Household Population Household Population Change 110 C3839HPOP 2038 To 2039 Percentage Change Total Household Population Household Population Change 111 C3940HPOP 2040 Percentage Change Total Household Population Household Population Change 112 C4041HPOP 2040 To 2041 Percentage Change Total Household Population Household Population Change 113 C4142HPOP 2041 To 2042 Percentage Change Total Household Population Household Population Change 114 C4243HPOP 2042 To 2043 Percentage Change Total Household Population Household Population Change 115 CHCHPOP HY To CY Percentage Change Total Household Population Household Population Change 116 CC3HPOP CY To 3Y Percentage Change Total Household Population Household Population Change 117 CC5HPOP CY To 3Y Percentage Change Total Household Population Household Population Change 118 CC10HPOP CY To 5Y Percentage Change Total Household Population Household Population Change 118 CC10HPOP CY To 5Y Percentage Change Total Household Population Household Population Change 119 Y168ASPOP 2016 Total Population	
110 C3839HPOP 2038 To 2039 Percentage Change Total Household Population Household Population Change 111 C3940HPOP 2039 To 2040 Percentage Change Total Household Population Household Population Change 112 C4041HPOP 2040 To 2041 Percentage Change Total Household Population Household Population Change 113 C4142HPOP 2041 To 2042 Percentage Change Total Household Population Household Population Change 114 C4243HPOP 2042 To 2043 Percentage Change Total Household Population Household Population Change 115 CHCHPOP HY To CY Percentage Change Total Household Population Household Population Change 116 CC3HPOP CY To 3Y Percentage Change Total Household Population Household Population Change 117 CC5HPOP CY To 3Y Percentage Change Total Household Population Household Population Change 118 CC10HPOP CY To 5Y Percentage Change Total Household Population Household Population Change 119 Y168ASPOP 2016 Total Population Household Population Population Population Population Trend 120 Y17BASPOP 2016 Total Population Population Population Population Population Trend Population Trend 121 Y18BASPOP 2018 Total Population Trend Population Trend Population Trend Population Trend Population Populati	
111 C3940HPOP 2039 To 2040 Percentage Change Total Household Population Household Population Change 2040 To 2041 Percentage Change Total Household Population Household Population Change 113 C4142HPOP 2041 To 2042 Percentage Change Total Household Population Household Population Change 2042 To 2043 Percentage Change Total Household Population Household Population Change 114 C4243HPOP 2042 To 2043 Percentage Change Total Household Population Household Population Change 115 CHCHPOP HYTO CY Percentage Change Total Household Population Household Population Change 116 CC3HPOP CY TO 3Y Percentage Change Total Household Population Household Population Change 117 CC5HPOP CY TO 5Y Percentage Change Total Household Population Household Population Change 118 CC10HPOP CY TO 5Y Percentage Change Total Household Population Household Population Change 119 Y16BASPOP 2016 Total Population Population Population Population Population Population Population Population Population Trend 120 Y17BASPOP 2016 Total Population Trend Population Trend Population Population Population Population Population Trend Population Trend Population Trend Population Population Population Population Population Trend Population Trend Population	
112 C4041HPOP 2040 To 2041 Percentage Change Total Household Population Household Population Change 113 C4142HPOP 2041 To 2042 Percentage Change Total Household Population Household Population Change 114 C4243HPOP 2042 To 2043 Percentage Change Total Household Population Household Population Change 115 CHCHPOP HY To CY Percentage Change Total Household Population Household Population Change 116 CC3HPOP CY To 3Y Percentage Change Total Household Population Household Population Change 117 CC5HPOP CY To 5Y Percentage Change Total Household Population Household Population Change 118 CC10HPOP CY To 10Y Percentage Change Total Household Population Household Population Change 119 Y16BASPOP 2016 Total Population Population Population Population Population Change 110 Y17BASPOP 2016 Total Population Population Population Population Population Trend 120 Y17BASPOP 2017 Total Population Popu	
113 C4142HPOP 2041 To 2042 Percentage Change Total Household Population Household Population Change 114 C4243HPOP 2042 To 2043 Percentage Change Total Household Population Household Population Change 115 CHCHPOP HY To CY Percentage Change Total Household Population Household Population Change 116 CC3HPOP CY To 3Y Percentage Change Total Household Population Household Population Change 117 CC5HPOP CY To 5Y Percentage Change Total Household Population Household Population Change 118 CC10HPOP CY To 10Y Percentage Change Total Household Population Household Population Change 119 Y16BASPOP 2016 Total Population Population Population Population Trend 120 Y17BASPOP 2017 Total Population Population Population Population Trend Population Trend Population Pop	
114 C4243HPOP 2042 To 2043 Percentage Change Total Household Population Household Population Change 115 CHCHPOP HY To CY Percentage Change Total Household Population Household Population Change 116 CC3HPOP CY To 3Y Percentage Change Total Household Population Household Population Change 117 CC5HPOP CY To 5Y Percentage Change Total Household Population Household Population Change 118 CC10HPOP CY To 10Y Percentage Change Total Household Population Household Population Change 119 Y16BASPOP 2016 Total Population Population Population Population Trend 120 Y17BASPOP 2017 Total Population Population Population Population Trend 121 Y18BASPOP 2018 Total Population Population Population Population Trend 122 Y19BASPOP 2019 Total Population Population Population Population Trend 123 Y20BASPOP 2020 Total Population Population Population Population Trend 124 Y21BASPOP 2021 Total Population Population Population Population Trend 125 Y22BASPOP 2021 Total Population Population Population Population Trend 126 Y33BASPOP 2023 Total Population Population Population Trend 127 Y24BASPOP 2025 Total Population Population Population Population Trend 128 Y25BASPOP 2025 Total Population Population Population Population Trend 129 Y26BASPOP 2026 Total Population Population Population Trend 129 Y26BASPOP 2026 Total Population Population Population Trend 130 Y27BASPOP 2027 Total Population Population Population Trend 130 Y27BASPOP 2027 Total Population Population Population Trend	
115 CHCHPOP HY To CY Percentage Change Total Household Population Household Population Change 116 CC3HPOP CY To 3Y Percentage Change Total Household Population Household Population Change 117 CC5HPOP CY To 5Y Percentage Change Total Household Population Household Population Change 118 CC10HPOP CY To 10Y Percentage Change Total Household Population Household Population Change 119 Y16BASPOP 2016 Total Population Population Population Population Trend 120 Y17BASPOP 2017 Total Population Population Population Population Trend 121 Y18BASPOP 2018 Total Population Population Population Population Trend 122 Y19BASPOP 2019 Total Population Population Population Population Trend 123 Y20BASPOP 2020 Total Population Population Population Population Trend 124 Y21BASPOP 2021 Total Population Population Population Population Trend 125 Y22BASPOP 2021 Total Population Population Population Population Trend 126 Y23BASPOP 2023 Total Population Population Population Trend 127 Y24BASPOP 2023 Total Population Population Population Population Trend 128 Y25BASPOP 2025 Total Population Population Population Trend 129 Y26BASPOP 2025 Total Population Population Population Trend 129 Y26BASPOP 2026 Total Population Population Population Trend 130 Y27BASPOP 2027 Total Population Population Population Trend	
117 CC5HPOP CY To 5Y Percentage Change Total Household Population Household Population Change 118 CC10HPOP CY To 10Y Percentage Change Total Household Population Household Population Change 119 Y16BASPOP 2016 Total Population Population Population Trend 120 Y17BASPOP 2017 Total Population Population Population Population Trend 121 Y18BASPOP 2018 Total Population Population Population Population Trend 122 Y19BASPOP 2019 Total Population Population Population Population Trend 123 Y20BASPOP 2020 Total Population Population Population Population Trend 124 Y21BASPOP 2021 Total Population Population Population Population Trend 125 Y22BASPOP 2022 Total Population Population Population Population Trend 126 Y23BASPOP 2023 Total Population Population Population Population Trend 127 Y24BASPOP 2025 Total Population Population Population Population Trend 128 Y25BASPOP 2025 Total Population Population Population Population Trend 129 Y26BASPOP 2026 Total Population Population Population Trend 130 Y27BASPOP 2027 Total Population Population Population Trend	
117CC5HPOPCY To 5Y Percentage Change Total Household PopulationHousehold Population Change118CC10HPOPCY To 10Y Percentage Change Total Household PopulationHousehold Population Change119Y16BASPOP2016 Total PopulationPopulation Trend120Y17BASPOP2017 Total PopulationPopulation Trend121Y18BASPOP2018 Total PopulationPopulation Trend122Y19BASPOP2019 Total PopulationPopulation Trend123Y20BASPOP2020 Total PopulationPopulation Trend124Y21BASPOP2021 Total PopulationPopulation Trend125Y22BASPOP2022 Total PopulationPopulation Trend126Y23BASPOP2023 Total PopulationPopulation Trend127Y24BASPOP2024 Total PopulationPopulation Trend128Y25BASPOP2025 Total PopulationPopulation Trend129Y26BASPOP2025 Total PopulationPopulation Trend129Y26BASPOP2026 Total PopulationPopulation Trend130Y27BASPOP2027 Total PopulationPopulation Trend	
119         Y16BASPOP         2016 Total Population         Population Trend           120         Y17BASPOP         2017 Total Population         Population Trend           121         Y18BASPOP         2018 Total Population         Population Trend           122         Y19BASPOP         2019 Total Population         Population Trend           123         Y20BASPOP         2020 Total Population         Population Trend           124         Y21BASPOP         2021 Total Population         Population Trend           125         Y22BASPOP         2022 Total Population         Population Trend           126         Y23BASPOP         2023 Total Population         Population Trend           127         Y24BASPOP         2024 Total Population         Population Trend           128         Y25BASPOP         2025 Total Population         Population Trend           129         Y26BASPOP         2026 Total Population         Population Trend           129         Y26BASPOP         2026 Total Population         Population Trend           130         Y27BASPOP         2027 Total Population         Population Trend	
120         Y17BASPOP         2017 Total Population         Population Trend           121         Y18BASPOP         2018 Total Population         Population Trend           122         Y19BASPOP         2019 Total Population         Population Trend           123         Y20BASPOP         2020 Total Population         Population Trend           124         Y21BASPOP         2021 Total Population         Population Trend           125         Y22BASPOP         2022 Total Population         Population Trend           126         Y23BASPOP         2023 Total Population         Population Trend           127         Y24BASPOP         2024 Total Population         Population Trend           128         Y25BASPOP         2025 Total Population         Population Trend           129         Y26BASPOP         2025 Total Population         Population Trend           129         Y26BASPOP         2025 Total Population         Population Trend           130         Y27BASPOP         2027 Total Population         Population Trend	
121         Y18BASPOP         2018 Total Population         Population Trend           122         Y19BASPOP         2019 Total Population         Population Trend           123         Y20BASPOP         2020 Total Population         Population Trend           124         Y21BASPOP         2021 Total Population         Population Trend           125         Y22BASPOP         2022 Total Population         Population Trend           126         Y23BASPOP         2023 Total Population         Population Trend           127         Y24BASPOP         2024 Total Population         Population Trend           128         Y25BASPOP         2025 Total Population         Population Trend           129         Y26BASPOP         2026 Total Population         Population Trend           130         Y27BASPOP         2027 Total Population         Population Trend	
122         Y19BASPOP         2019 Total Population         Population Trend           123         Y20BASPOP         2020 Total Population         Population Trend           124         Y21BASPOP         2021 Total Population         Population Trend           125         Y22BASPOP         2022 Total Population         Population Trend           126         Y23BASPOP         2023 Total Population         Population Trend           127         Y24BASPOP         2024 Total Population         Population Trend           128         Y25BASPOP         2025 Total Population         Population Trend           129         Y26BASPOP         2026 Total Population         Population Trend           130         Y27BASPOP         2027 Total Population         Population Trend	
123         Y20BASPOP         2020 Total Population         Population Trend           124         Y21BASPOP         2021 Total Population         Population Trend           125         Y22BASPOP         2022 Total Population         Population Trend           126         Y23BASPOP         2023 Total Population         Population Trend           127         Y24BASPOP         2024 Total Population         Population Trend           128         Y25BASPOP         2025 Total Population         Population Trend           129         Y26BASPOP         2026 Total Population         Population Trend           130         Y27BASPOP         2027 Total Population         Population Trend	
124         Y21BASPOP         2021 Total Population         Population Trend           125         Y22BASPOP         2022 Total Population         Population Trend           126         Y23BASPOP         2023 Total Population         Population Trend           127         Y24BASPOP         2024 Total Population         Population Trend           128         Y25BASPOP         2025 Total Population         Population Trend           129         Y26BASPOP         2026 Total Population         Population Trend           130         Y27BASPOP         2027 Total Population         Population Trend	
125         Y22BASPOP         2022 Total Population         Population Trend           126         Y23BASPOP         2023 Total Population         Population Trend           127         Y24BASPOP         2024 Total Population         Population Trend           128         Y25BASPOP         2025 Total Population         Population Trend           129         Y26BASPOP         2026 Total Population         Population Trend           130         Y27BASPOP         2027 Total Population         Population Trend	
126         Y23BASPOP         2023 Total Population         Population Trend           127         Y24BASPOP         2024 Total Population         Population Trend           128         Y25BASPOP         2025 Total Population         Population Trend           129         Y26BASPOP         2026 Total Population         Population Trend           130         Y27BASPOP         2027 Total Population         Population Trend	
127Y24BASPOP2024 Total PopulationPopulation Trend128Y25BASPOP2025 Total PopulationPopulation Trend129Y26BASPOP2026 Total PopulationPopulation Trend130Y27BASPOP2027 Total PopulationPopulation Trend	
128         Y25BASPOP         2025 Total Population         Population Trend           129         Y26BASPOP         2026 Total Population         Population Trend           130         Y27BASPOP         2027 Total Population         Population Trend	
129     Y26BASPOP     2026 Total Population     Population Trend       130     Y27BASPOP     2027 Total Population     Population Trend	
130 Y27BASPOP 2027 Total Population Population Population	
132 Y29BASPOP 2029 Total Population Population Population	
133 Y30BASPOP 2030 Total Population Population Population	
134 Y31BASPOP 2031 Total Population Population Population	
135 Y32BASPOP 2032 Total Population Population Population	
136 Y33BASPOP 2033 Total Population Population Population	
137 Y34BASPOP 2034 Total Population Population Population	
138 Y35BASPOP 2035 Total Population Population Population	
139 Y36BASPOP 2036 Total Population Population Population	
140 Y37BASPOP 2037 Total Population Population Population Population Trend	
141 Y38BASPOP 2038 Total Population Population Trend	
142 V39BASPOP 2039 Total Population Population Population Trend	
143 Y40BASPOP 2040 Total Population Population Population Trend	
144 Y41BASPOP 2041 Total Population Population Population Trend	
145     Y42BASPOP     2042 Total Population     Population Trend       146     Y43BASPOP     2043 Total Population     Population Trend	
147     C1617POP     2016 To 2017 Percentage Change Total Population     Population Change       148     C1718POP     2017 To 2018 Percentage Change Total Population     Population Change	
149 C1819POP 2018 To 2019 Percentage Change Total Population Popul	
150 C1920POP 2019 To 2020 Percentage Change Total Population Population Population Population	
151   2021POP   2020 To 2021 Percentage Change Total Population   Population Change	
152   C2122POP   2021 To 2022 Percentage Change Total Population   Population Change	
153 C2223POP 2022 To 2023 Percentage Change Total Population Population Population Change	
154 (C324POP 2023 To 2024 Percentage Change Total Population Population Change	
155 C2425POP 2024 To 2025 Percentage Change Total Population Population Population Change	
155     C2425POP     2024 To 2025 Percentage Change Total Population     Population Change       156     C2526POP     2025 To 2026 Percentage Change Total Population     Population Change	
156 C2526POP 2025 To 2026 Percentage Change Total Population Population Change	
156     C2526POP     2025 To 2026 Percentage Change Total Population     Population Change       157     C2627POP     2026 To 2027 Percentage Change Total Population     Population Change	




Order	Variable	Description	Category
161	C3031POP		Population Change
162	C3132POP		Population Change
163	C3233POP	2032 To 2033 Percentage Change Total Population	Population Change
164	C3334POP		Population Change
165	C3435POP		Population Change
166 167	C3536POP C3637POP	2036 To 2037 Percentage Change Total Population	Population Change Population Change
168	C3738POP		Population Change
169	C3839POP		Population Change
170	C3940POP	2039 To 2040 Percentage Change Total Population	Population Change
171	C4041POP		Population Change
172	C4142POP		Population Change
173	C4243POP	2042 To 2043 Percentage Change Total Population	Population Change
174	СНСРОР	HY To CY Percentage Change Total Population	Population Change
175	CC3POP	CY To 3Y Percentage Change Total Population	Population Change
176	CC5POP	CY To 5Y Percentage Change Total Population	Population Change
177	CC10POP	CY To 10Y Percentage Change Total Population	Population Change
178	Y16RINCAGG	2016 Constant Dollar Household Income	Constant Dollar Income Trend
179	Y17RINCAGG	2017 Constant Dollar Household Income	Constant Dollar Income Trend
180	Y18RINCAGG	2018 Constant Dollar Household Income	Constant Dollar Income Trend
181	Y19RINCAGG	2019 Constant Dollar Household Income	Constant Dollar Income Trend
182	Y20RINCAGG	2020 Constant Dollar Household Income	Constant Dollar Income Trend
183	Y21RINCAGG	2021 Constant Dollar Household Income	Constant Dollar Income Trend
184 185	Y22RINCAGG	2022 Constant Dollar Household Income 2023 Constant Dollar Household Income	Constant Dollar Income Trend Constant Dollar Income Trend
186	Y23RINCAGG Y24RINCAGG	2024 Constant Dollar Household Income	Constant Dollar Income Trend  Constant Dollar Income Trend
187	Y25RINCAGG	2025 Constant Dollar Household Income	Constant Dollar Income Trend  Constant Dollar Income Trend
188	Y26RINCAGG	2026 Constant Dollar Household Income	Constant Dollar Income Trend
189	Y27RINCAGG	2027 Constant Dollar Household Income	Constant Dollar Income Trend
190	Y28RINCAGG	2028 Constant Dollar Household Income	Constant Dollar Income Trend
191	Y29RINCAGG	2029 Constant Dollar Household Income	Constant Dollar Income Trend
192	Y30RINCAGG	2030 Constant Dollar Household Income	Constant Dollar Income Trend
193	Y31RINCAGG	2031 Constant Dollar Household Income	Constant Dollar Income Trend
194	Y32RINCAGG	2032 Constant Dollar Household Income	Constant Dollar Income Trend
195	Y33RINCAGG	2033 Constant Dollar Household Income	Constant Dollar Income Trend
196	Y34RINCAGG	2034 Constant Dollar Household Income	Constant Dollar Income Trend
197	Y35RINCAGG	2035 Constant Dollar Household Income	Constant Dollar Income Trend
198	Y36RINCAGG	2036 Constant Dollar Household Income	Constant Dollar Income Trend
199	Y37RINCAGG	2037 Constant Dollar Household Income	Constant Dollar Income Trend
200	Y38RINCAGG	2038 Constant Dollar Household Income	Constant Dollar Income Trend
201	Y39RINCAGG Y40RINCAGG	2039 Constant Dollar Household Income 2040 Constant Dollar Household Income	Constant Dollar Income Trend Constant Dollar Income Trend
202	Y41RINCAGG	2041 Constant Dollar Household Income	Constant Dollar Income Trend  Constant Dollar Income Trend
204	Y42RINCAGG	2042 Constant Dollar Household Income	Constant Dollar Income Trend
205	Y43RINCAGG	2043 Constant Dollar Household Income	Constant Dollar Income Trend
206	C1617RINC	2016 To 2017 Percentage Change Constant Dollar Household Income	Constant Dollar Income Change
207	C1718RINC		Constant Dollar Income Change
208	C1819RINC	2018 To 2019 Percentage Change Constant Dollar Household Income	Constant Dollar Income Change
209	C1920RINC	2019 To 2020 Percentage Change Constant Dollar Household Income	Constant Dollar Income Change
210	C2021RINC	2020 To 2021 Percentage Change Constant Dollar Household Income	Constant Dollar Income Change
211	C2122RINC	2021 To 2022 Percentage Change Constant Dollar Household Income	Constant Dollar Income Change
212	C2223RINC	2022 To 2023 Percentage Change Constant Dollar Household Income	Constant Dollar Income Change
213	C2324RINC		Constant Dollar Income Change
214	C2425RINC		Constant Dollar Income Change
215	C2526RINC	2025 To 2026 Percentage Change Constant Dollar Household Income	Constant Dollar Income Change
216	C2627RINC	2026 To 2027 Percentage Change Constant Dollar Household Income	Constant Dollar Income Change
217	C2728RINC	2027 To 2028 Percentage Change Constant Dollar Household Income	Constant Dollar Income Change
218	C2829RINC		Constant Dollar Income Change
219 220	C2930RINC C3031RINC	2029 To 2030 Percentage Change Constant Dollar Household Income 2030 To 2031 Percentage Change Constant Dollar Household Income	Constant Dollar Income Change Constant Dollar Income Change
221	C3132RINC		Constant Dollar Income Change  Constant Dollar Income Change
222	C3233RINC	2032 To 2032 Percentage Change Constant Dollar Household Income	Constant Dollar Income Change
223	C3334RINC	2033 To 2034 Percentage Change Constant Dollar Household Income	Constant Dollar Income Change  Constant Dollar Income Change
224	C3435RINC		Constant Dollar Income Change
225	C3536RINC	2035 To 2036 Percentage Change Constant Dollar Household Income	Constant Dollar Income Change
226	C3637RINC		Constant Dollar Income Change
227	C3738RINC		Constant Dollar Income Change
228	C3839RINC	2038 To 2039 Percentage Change Constant Dollar Household Income	Constant Dollar Income Change
229	C3940RINC	2039 To 2040 Percentage Change Constant Dollar Household Income	Constant Dollar Income Change
230	C4041RINC	2040 To 2041 Percentage Change Constant Dollar Household Income	Constant Dollar Income Change
231	C4142RINC	2041 To 2042 Percentage Change Constant Dollar Household Income	Constant Dollar Income Change
232	C4243RINC	2042 To 2043 Percentage Change Constant Dollar Household Income	Constant Dollar Income Change
233	CHCRINC		Constant Dollar Income Change
234	CC3RINC		Constant Dollar Income Change
235	CC5RINC	CY To 5Y Percentage Change Constant Dollar Household Income	Constant Dollar Income Change
236	CC10RINC		Constant Dollar Income Change
237	Y16NINCAGG	2016 Current Dollar Household Income	Current Dollar Income Trend
238	Y17NINCAGG	2017 Current Dollar Household Income	Current Dollar Income Trend
239 240	Y18NINCAGG	2018 Current Dollar Household Income	Current Dollar Income Trend
1240	Y19NINCAGG	2019 Current Dollar Household Income	Current Dollar Income Trend



	Variable		Category
	Y20NINCAGG		Current Dollar Income Trend
	Y21NINCAGG		Current Dollar Income Trend
	Y22NINCAGG Y23NINCAGG		Current Dollar Income Trend Current Dollar Income Trend
	Y24NINCAGG		Current Dollar Income Trend
	Y25NINCAGG		Current Dollar Income Trend
	Y26NINCAGG		Current Dollar Income Trend
248	Y27NINCAGG	2027 Current Dollar Household Income	Current Dollar Income Trend
249	Y28NINCAGG		Current Dollar Income Trend
	Y29NINCAGG		Current Dollar Income Trend
	Y30NINCAGG		Current Dollar Income Trend
	Y31NINCAGG Y32NINCAGG		Current Dollar Income Trend Current Dollar Income Trend
	Y33NINCAGG		Current Dollar Income Trend
	Y34NINCAGG		Current Dollar Income Trend
256	Y35NINCAGG	2035 Current Dollar Household Income	Current Dollar Income Trend
	Y36NINCAGG		Current Dollar Income Trend
	Y37NINCAGG		Current Dollar Income Trend
	Y38NINCAGG		Current Dollar Income Trend
	Y39NINCAGG Y40NINCAGG		Current Dollar Income Trend Current Dollar Income Trend
	Y41NINCAGG		Current Dollar Income Trend
	Y42NINCAGG		Current Dollar Income Trend
264	Y43NINCAGG	2043 Current Dollar Household Income	Current Dollar Income Trend
	C1617NINC		Current Dollar Income Change
	C1718NINC		Current Dollar Income Change
	C1819NINC		Current Dollar Income Change
	C1920NINC C2021NINC		Current Dollar Income Change Current Dollar Income Change
	C2122NINC		Current Dollar Income Change
	C2223NINC	Š	Current Dollar Income Change
272	C2324NINC	2023 To 2024 Percentage Change Current Dollar Household Income	Current Dollar Income Change
	C2425NINC	2024 To 2025 Percentage Change Current Dollar Household Income	Current Dollar Income Change
	C2526NINC		Current Dollar Income Change
	C2627NINC		Current Dollar Income Change
	C2728NINC C2829NINC		Current Dollar Income Change Current Dollar Income Change
	C2930NINC		Current Dollar Income Change
	C3031NINC		Current Dollar Income Change
	C3132NINC		Current Dollar Income Change
281	C3233NINC	2032 To 2033 Percentage Change Current Dollar Household Income	Current Dollar Income Change
	C3334NINC		Current Dollar Income Change
	C3435NINC	Š	Current Dollar Income Change
	C3536NINC		Current Dollar Income Change
	C3637NINC C3738NINC		Current Dollar Income Change Current Dollar Income Change
	C3839NINC		Current Dollar Income Change
	C3940NINC		Current Dollar Income Change
289	C4041NINC		Current Dollar Income Change
290	C4142NINC	2041 To 2042 Percentage Change Current Dollar Household Income	Current Dollar Income Change
	C4243NINC		Current Dollar Income Change
	CHCNINC		Current Dollar Income Change
	CC3NINC		Current Dollar Income Change
	CC5NINC CC10NINC		Current Dollar Income Change Current Dollar Income Change
	Y16RINCAVG		Constant Dollar Average Income Trend
	Y17RINCAVG		Constant Dollar Average Income Trend
	Y18RINCAVG	2018 Constant Dollar Household Average Income	Constant Dollar Average Income Trend
	Y19RINCAVG	2019 Constant Dollar Household Average Income	Constant Dollar Average Income Trend
	Y20RINCAVG		Constant Dollar Average Income Trend
	Y21RINCAVG		Constant Dollar Average Income Trend
	Y22RINCAVG Y23RINCAVG	2022 Constant Dollar Household Average Income 2023 Constant Dollar Household Average Income	Constant Dollar Average Income Trend Constant Dollar Average Income Trend
	Y24RINCAVG		Constant Donar Average Income Trend  Constant Dollar Average Income Trend
	Y25RINCAVG	2025 Constant Dollar Household Average Income	Constant Dollar Average Income Trend
306	Y26RINCAVG		Constant Dollar Average Income Trend
	Y27RINCAVG		Constant Dollar Average Income Trend
	Y28RINCAVG	2028 Constant Dollar Household Average Income	Constant Dollar Average Income Trend
	Y29RINCAVG		Constant Dollar Average Income Trend
	Y30RINCAVG Y31RINCAVG		Constant Dollar Average Income Trend Constant Dollar Average Income Trend
	Y31RINCAVG Y32RINCAVG		Constant Dollar Average Income Trend  Constant Dollar Average Income Trend
	Y33RINCAVG		Constant Dollar Average Income Trend
	Y34RINCAVG		Constant Dollar Average Income Trend
315	Y35RINCAVG	2035 Constant Dollar Household Average Income	Constant Dollar Average Income Trend
	Y36RINCAVG		Constant Dollar Average Income Trend
	Y37RINCAVG		Constant Dollar Average Income Trend
	Y38RINCAVG	2038 Constant Dollar Household Average Income	Constant Dollar Average Income Trend
	Y39RINCAVG Y40RINCAVG		Constant Dollar Average Income Trend Constant Dollar Average Income Trend
J2U	DAWNINGE	2070 Constant Donat Household Average Michile	Constant Donar Average micome frenu



Crisco Williams Control Contro				
Contact Data Extraction (Contact Data Extrac				
Self-Stand   Sold Contract Point Header's and organizations				
Section				
15. CS198AWG   2017 D. 2018 Foresting Change Constant Oblar in Accordance Accordance (Constant Oblar Accordance Change Constant Ob				
September   Sept				
2017   1920   2017   12   2017 Processing Charge Constant fold in Proceeding American Income   Constant South Process Force Charge   1920   2017   2017 Processing Charge Constant fold in Proceeding American Income   1920   2017   2017 Processing Charge Constant fold in Proceeding American Income   1920   2017   2017 Processing Charge Constant fold in Proceeding American Income   1920   2017   2017 Processing Charge Constant fold in Proceeding American Income   1920   2017   2017 Processing Charge Constant fold in Proceeding American Income   1921   2017   2017 Processing Charge Constant fold in Proceeding American Income   1921   2017   2017 Processing Charge Constant fold in Proceeding American Income   1921   2017   2017 Process Income   1921   2017   2017   2017 Process Income   1921   2017 Process Income   1921 Proce				
2021 STANCE   2021 P. 2023 Freetrings Change Construct follul incarded Average Income   Construct follul incarded Construct follul incarded Average Income   Construct follul incarded Average Inco				
1935   C32239000   2021   D.2023 Proceedings Charge Constant Pollar Investigation Charge				
2023-2024-2025   2023 For 20	329	C2122RAVG	2021 To 2022 Percentage Change Constant Dollar Household Average Income	Constant Dollar Average Income Change
131 C3253605 2025 10.258 Proceining Charge Contact Did in Average Income Charge (1) C325 2025 2025 2025 2025 2025 2025 2025 2	330	C2223RAVG	2022 To 2023 Percentage Change Constant Dollar Household Average Income	Constant Dollar Average Income Change
Systamor   Contain Distail Average income Charge			2023 To 2024 Percentage Change Constant Dollar Household Average Income	Constant Dollar Average Income Change
Section				
Section				
155 C25978AW 1291 fo 2001 Percentage Charge Contract Tollar Inscripted Average Income Constant Follar Average Income Charge 138 C2017AW 1291 fo 2001 For 2011 Percentage Charge Contract Tollar Note Average Income Constant Follar Average Income Charge 139 C2017AW 1291 for 2011 Percentage Charge Contract Tollar Note Average Income Constant Follar Average Income Charge 141 C21343AW 2011 for 2011 Percentage Charge Contract Tollar Note Average Income Constant Follar Average Income Charge 142 C2143AW 2011 For 2011 Percentage Charge Contract Tollar Insoluted Average Income Constant Follar Average Income Charge 143 C2143AW 2011 For 2011 Percentage Charge Contract Tollar Insoluted Average Income Constant Follar Average Income Charge 143 C2143AW 2011 For 2012 Percentage Charge Contract Tollar Insoluted Average Income Constant Follar Average Income Charge 143 C2143AW 2011 For 2012 Percentage Charge Contract Tollar Insoluted Average Income Constant Follar Average Income Charge 143 C2143AW 2011 For 2012 Percentage Charge Contract Tollar Insoluted Average Income Constant Follar Average Income Charge 144 C2143AW 2011 For 2014 Percentage Charge Contract Tollar Insoluted Average Income Constant Follar Average Income Charge 145 C2143AW 2011 For 2014 Percentage Charge Contract Tollar Insoluted Average Income Contract Tollar Average Income Charge 145 C2143AW 2011 For 2014 Percentage Charge Contract Tollar Insoluted Average Income Contract Tollar Average Income Charge 145 C2143AW 2011 For 2014 Percentage Charge Contract Tollar Insoluted Average Income Contract Tollar Average Income Charge 145 C2143AW 2011 For 2014 Percentage Charge Contract Tollar Insoluted Average Income Contract Tollar Average Income Charge 145 C2143AW 2011 For 2014 Percentage Charge Contract Tollar Insoluted Average Income Contract Tollar Average Income Charge 145 C2143AW 2011 For 2014 Percentage Charge Contract Tollar Insoluted Average Income Contract Tollar Average Income Charge 145 C2143AW 2011 For 2014 Percentage Charge Contract Tollar Insoluted Average Incom				
323, 323, 323, 323, 323, 323, 323, 323				
50318AW  2007 0.2011 70.2012 Percentage Canage Content Dollar November (Average Income Content Dollar Average Income Charge   2018 0.2012 70.2012 Percentage Charge Content Dollar Average Income Charge   2018 0.2012 70.2012 Percentage Charge Content Dollar Average Income Content Dollar Average Income Charge   2018 0.2012 Percentage Charge Content Dollar Average Income Content Dollar Average Income Charge   2018 0.2012 Percentage Charge Content Dollar Average Income Charge   2018 0.2012 Percentage Charge Content Dollar Average Income Charge   2018 0.2012 Percentage Charge Content Dollar Average Income Charge   2018 0.2012 Percentage Charge Content Dollar Average Income Charge   2018 0.2012 Percentage Charge Content Dollar Average Income Charge   2018 0.2012 Percentage Charge Content Dollar Average Income Charge   2018 0.2012 Percentage Charge Content Dollar Average Income Charge   2018 0.2012 Percentage Charge Content Dollar Average Income Charge   2018 0.2012 Percentage Charge Content Dollar Average Income Charge   2018 0.2012 Percentage Charge Content Dollar Average Income Charge   2018 0.2012 Percentage Charge Content Dollar Average Income Charge   2018 0.2012 Percentage Charge Content Dollar Average Income Charge   2018 0.2012 Percentage Charge Content Dollar Average Income Charge   2018 0.2012 Percentage Charge Content Dollar Average Income Charge   2018 0.2012 Percentage Charge Content Dollar Average Income Charge   2018 0.2012 Percentage Charge Content Dollar Average Income Charge   2018 0.2012 Percentage Charge Content Dollar Average Income Charge   2018 0.2012 Percentage Charge Content Dollar Average Income Charge   2018 0.2012 Percentage Charge Content Dollar Average Income Charge   2018 0.2012 Percentage Charge Content Dollar Average Income Charge   2018 0.2012 Percentage Charge Content Dollar Average Income Charge   2018 0.2012 Percentage Charge Content Dollar Average Income Charge   2018 0.2012 Percentage Charge Content Dollar Average Income Charge   2018 0.2012 Percentage Charge Content Dollar Ave				i i
1935 C 3233,8404 2031 5,0323 Percentage Change Content Pollar In Hospital Average Income				
323 3338MG 2023 12 0233 Percentage Change Constant Distal Procurated Average Income Constant Distal Average Income Change 324 3358MG 2023 12 0235 Percentage Change Constant Distal Procurated Average Income Constant Distal Average Income Change Constant Distal Change Change Constant Distal Insulated Average Income Constant Distal Average Income Change Constant Distal Change Change Constant Distal Insulated Average Income Constant Distal Change Income Constant Distal Average Income Change Constant Distal Change Change Constant Distal Insulated Average Income Constant Distal Change Income Constant Distal Average Income Change Constant Distal Change Income Constant Distal Average Income Change Const				
343 (334384W) 2015 19 2015 Percentage Change Constant Dellar Naturable Average Income Constant Dellar Average Income Constant Dellar Average Income Constant Dellar Average Income Change 343 (335384W) 2015 19 2015 Percentage Change Constant Dellar Notation Average Income Constant Dellar Average Income Change Constant Dellar Average Income Trend Constant Dellar Average Income Tre				
183 (3358MG) 2035 10 2035 Percentage Change Constant Distar Household Average Income Constant Distar Average Income Constant Distar Average Income 184 (33578MG) 2036 10 2037 17 2038 Percentage Change Constant Distar Household Average Income Constant Distar Average Income Change 184 (33578MG) 2036 10 2039 10 2039 Percentage Change Constant Distar Household Average Income Constant Distar Average Income Change 184 (33578MG) 2037 10 2038 Percentage Change Constant Distar Household Average Income Constant Distar Average Income Change 184 (34578MG) 2011 10 2034 Percentage Change Constant Distar Household Average Income Constant Distar Average Income Change 185 (34578MG) 2011 10 2034 Percentage Change Constant Distar Household Average Income Constant Distar Average Income Change 185 (34578MG) 2011 10 2034 Percentage Change Constant Distar Household Average Income Constant Distar Average Income Change 185 (34578MG) 2011 10 2034 Percentage Change Constant Distar Household Average Income Constant Distar Average Income Change 185 (34578MG) 2011 10 2034 Percentage Change Constant Distar Household Average Income Constant Distar Average Income Change 185 (34578MG) 2011 10 2034 Percentage Change Constant Distar Household Average Income Constant Distar Average Income Change 185 (34578MG) 2011 10 2034 Percentage Change Constant Distar Household Average Income Constant Distar Average Income Change 185 (1508MG) 2011 10 2034 Percentage Change Constant Distar Household Average Income Constant Distar Average Income Change 185 (1508MG) 2012 Constant Distar Household Average Income Constant Distar Average Income Change 185 (1508MG) 2012 Constant Distar Household Average Income Constant Distar Average Income Change 185 (1508MG) 2012 Constant Distar Household Average Income Constant Distar Average Income Change 185 (1508MG) 2012 Constant Distar Household Average Income Constant Distar Average Income Change 185 (1508MG) 2012 Constant Distar Household Average Income Constant Distar Average Income Change 185 (1508MG) 2012 Constant Distar H				
543   3358WAW   2037 To 2038 Fercentage Change Constant Dilar Hospethold Average Income   Constant Dilar Average Income Change	342	C3435RAVG	2034 To 2035 Percentage Change Constant Dollar Household Average Income	Constant Dollar Average Income Change
155   CREATION   2015 TO 2015 Percentage Change Constant Dollar Neural Prices	343	C3536RAVG	2035 To 2036 Percentage Change Constant Dollar Household Average Income	
\$467 \$39380AWG 2033 To 2039 Percentage Change Constant fold ar Novemberli Average Income  Constant fold ar Average Income Change \$478 \$39380AWG 2033 To 2039 Percentage Change Constant fold ar Novemberli Average Income  Constant fold ar Average Income Change \$488 \$40418AWG 2031 To 2041 Percentage Change Constant fold ar Novemberli Average Income  Constant fold ar Average Income Change \$400 To 2041 Percentage Change Constant fold are Novemberli Average Income  Constant fold ar Average Income Change \$400 To 2041 To 2041 Percentage Change Constant fold are Novemberli Average Income  Constant fold ar Average Income Change \$400 To 2041 To 2041 Percentage Change Constant fold are Novemberli Average Income  Constant fold ar Average Income Change \$400 To 2041 To 2041 Percentage Change Constant fold are Novemberli Average Income  Constant fold ar Average Income Change \$400 To 2041 To 2041 Percentage Change Constant fold are Novemberli Average Income  Constant fold ar Average Income Change  Constant fo				
383   383968WG   2039 To 2040 Percentage Change Constant Dollar Average Incomer   Constant Dollar Average Incomer Change				
260418WG   2004 To 2004 Percentage Change Constant Dell'ar Neuroptic Constant Dell'ar Average Income Trend Const				
1949 — (14.13/PAMC) 1950 — (12.13/PAMC) 1950 — (12.13/PAMC) 1951 — (12.13/PAMC) 1951 — (12.13/PAMC) 1952 — (12.13/PAMC) 1953 — (12.13/PAMC) 1953 — (12.13/PAMC) 1953 — (12.13/PAMC) 1954 — (12.13/PAMC) 1955 — (12.13/PAMC) 1955 — (12.13/PAMC) 1956 —				
SECTION   1951   CHARANG   2017 COURT   2018 Percentage Change Constant Dollar I Average Income   Constant Dollar Average Income				
SECURION   17 TO Y Percentage Change Constant Dollar Household Average Income   Constant Dollar A				
S23   CCSRAWS   C/T 0 SY Percentage Change Constant Dollar Average Income   Constant Dollar Avera				
SSA   CCCSRAVE   CYT 0.57 Percentage Change Constant Dollar Average Income   Constant Dollar Average Income Change				
1556   YINNIKAMO   2015 Current Dollar Household Average Income   Current Dollar Average Inc		CC5RAVG		Constant Dollar Average Income Change
171 NINCAMS   2016 Current Dollar Household Awerage Income	354	CC10RAVG	CY To 10Y Percentage Change Constant Dollar Household Average Income	Constant Dollar Average Income Change
Sample   Sample   Current Dollar Household Average Income   Current Dollar Average Income	355	Y16NINCAVG	2016 Current Dollar Household Average Income	Current Dollar Average Income Trend
129NINCAVIG   2020 Current Dollar Household Average Income				
1999   1/20NINCAVIG   2012 Current Dollar Household Average Income				
121NINCAVIG   2021 Current Dollar Novarage Income   Current Dollar Average Income Tend				
122NINCAWG   2022 Current Dollar Novarage Income   Current Dollar Average Income Trend				
1923 NINKAWG   2023 Current Dollar Novarage Income   Current Dollar Average Income Tend			•	
1634   Y25MINCAWG   2025 Current Dollar Household Average Income				
1958   Y25MINCAWG   2025 Current Dollar Household Average Income   Current Dollar Average Income Trend				
1565   YZ6NINCAWG   2025 Current Dollar Household Average Income   Current Dollar Average In				
128NINCAVG   2028 Current Dollar Household Average Income   Current Dollar Average Income Trend				
1981   1981   1982   1982   1983	366	Y27NINCAVG	2027 Current Dollar Household Average Income	Current Dollar Average Income Trend
1930NINCAWG   2030 Current Dollar Household Average Income   Current Dollar Average Income Trend	367	Y28NINCAVG	2028 Current Dollar Household Average Income	Current Dollar Average Income Trend
371   V32NINCAVG   2032 Current Dollar Household Average Income   Current Dollar Average Income Trend   372   Y33NINCAVG   2032 Current Dollar Household Average Income   Current Dollar Average Income Trend   373   Y33NINCAVG   2034 Current Dollar Household Average Income   Current Dollar Average Income Trend   374   Y35NINCAVG   2035 Current Dollar Household Average Income   Current Dollar Average Income Trend   375   Y35NINCAVG   2035 Current Dollar Household Average Income   Current Dollar Average Income Trend   376   Y35NINCAVG   2035 Current Dollar Household Average Income   Current Dollar Average Income Trend   377   Y35NINCAVG   2035 Current Dollar Household Average Income   Current Dollar Average Income Trend   378   Y35NINCAVG   2035 Current Dollar Household Average Income   Current Dollar Average Income Trend   379   Y35NINCAVG   2035 Current Dollar Household Average Income   Current Dollar Average Income Trend   379   Y40NINCAVG   2035 Current Dollar Household Average Income   Current Dollar Average Income Trend   379   Y40NINCAVG   2035 Current Dollar Household Average Income   Current Dollar Average Income Trend   380   Y41NINCAVG   2041 Current Dollar Household Average Income   Current Dollar Average Income Trend   381   Y42NINCAVG   2042 Current Dollar Household Average Income   Current Dollar Average Income Trend   382   Y43NINCAVG   2043 Current Dollar Household Average Income   Current Dollar Average Income Trend   383   Y43NINCAVG   2045 Current Dollar Household Average Income   Current Dollar Average Income Trend   384   Y43NINCAVG   2015 To 2017 Percentage Change Current Dollar Household Average Income   Current Dollar Average Income Change   385   C151NAVG   2015 To 2017 Percentage Change Current Dollar Household Average Income   Current Dollar Average Income Change   386   C152DANAG   2015 To 2017 Percentage Change Current Dollar Household Average Income   Current Dollar Average Income Change   387   C2021NAVG   2021 To 2022 Percentage Change Current Dollar Household Average Income   Cur			Ÿ	
372   373				
V33NINCAVG   2034 Current Dollar Household Average Income   Current Dollar Average Income Trend   373   Y34NINCAVG   2035 Current Dollar Household Average Income   Current Dollar Average Income Trend   374   Y35NINCAVG   2035 Current Dollar Household Average Income   Current Dollar A				
Y34MINCAVG   2034 Current Dollar Household Average Income   Current Dollar Average Income Trend   Y35MINCAVG   2035 Current Dollar Household Average Income   Current Dollar Average Income Trend   Y35MINCAVG   2036 Current Dollar Household Average Income   Current Dollar Average Income Trend   Current Dollar Average Income Trend   Y35MINCAVG   2037 Current Dollar Household Average Income   Current Dollar Average Income Trend   Current Dollar Average Income Trend   Current Dollar Average Income Trend   Current Dollar Average Income   Current Dollar Average Income Trend   Current Dollar Average Income   Current Dollar Average Income   Current Dollar Average Income Trend   Y35MINCAVG   2039 Current Dollar Household Average Income   Current Dollar Average Income Trend   Current Dollar Average Income Trend   Current Dollar Average Income   Current Dollar Average Income Trend   Y45MINCAVG   2042 Current Dollar Household Average Income   Current Dollar Average Income Trend   Current Dollar Average Income Trend   Y43MINCAVG   2042 Current Dollar Household Average Income   Current Dollar Average Income Trend   Current Dollar Average Income Change   Cur			Ÿ	
V35NINCAVG   2035 Current Dollar Household Average Income   Current Dollar Average Income Trend				
Y36NINCAVG   2037 Current Dollar Household Average Income   Current Dollar Average Income Trend			Ÿ	
Y37NINCAVIG   2037 Current Dollar Household Average Income   Current Dollar Average Income   Current Dollar Average Income   Current Dollar Average Income   Current Dollar Average Income   Trend				
Y38NINCAVG   2038 Current Dollar Household Average Income   Current Dollar Average Income Trend				
Y40NINCAVG   2040 Current Dollar Household Average Income   Current Dollar Average Income Trend				
Y41NINCAVG   2041 Current Dollar Household Average Income   Current Dollar Average Income				Š
Y42NINCAVG   2042 Current Dollar Household Average Income   Current Dollar Average Income				
382Y43NINCAVG2043 Current Dollar Household Average IncomeCurrent Dollar Average Income Trend383C1617NAVG2016 To 2017 Percentage Change Current Dollar Household Average IncomeCurrent Dollar Average Income Change384C1718NAVG2018 Percentage Change Current Dollar Household Average IncomeCurrent Dollar Average Income Change385C1819NAVG2018 To 2019 Percentage Change Current Dollar Household Average IncomeCurrent Dollar Average Income Change386C1920NAVG2019 To 2020 Percentage Change Current Dollar Household Average IncomeCurrent Dollar Average Income Change387C2021NAVG2020 To 2021 Percentage Change Current Dollar Household Average IncomeCurrent Dollar Average Income Change388C2122NAVG2021 To 2022 Percentage Change Current Dollar Household Average IncomeCurrent Dollar Average Income Change389C2223NAVG2022 To 2023 Percentage Change Current Dollar Household Average IncomeCurrent Dollar Average Income Change390C324NAVG2023 To 2024 Percentage Change Current Dollar Household Average IncomeCurrent Dollar Average Income Change391C2425NAVG2024 To 2025 Percentage Change Current Dollar Household Average IncomeCurrent Dollar Average Income Change391C2526NAVG2025 To 2026 Percentage Change Current Dollar Household Average IncomeCurrent Dollar Average Income Change393C2627NAVG2025 To 2026 Percentage Change Current Dollar Household Average IncomeCurrent Dollar Average Income Change394C2728NAVG2027 To 2028 Percentage Change Current Dollar Household Average Income				
C1617NAVG 2016 To 2017 Percentage Change Current Dollar Household Average Income Current Dollar Average Income Change Current Dollar Household Average Income Current Dollar Average Income Change Current Dollar Household Average Income Current Dollar Average Income Change Current Dollar Household Average Income Current Dollar Average Income Change Current Dollar Household Average Income Current Dollar Average Income Change Current Dollar Average Income Change Current Dollar Average Income Current Dollar Average Income Current Dollar Average Income Change Current Dollar Average Income Change Current Dollar Average Income Current Dollar Average Income Change Current Dollar Average Income Current Dollar Average Income Change				
2017 To 2018 Percentage Change Current Dollar Household Average Income  Current Dollar Average Income Change  385 C1819NAVG 2018 To 2019 Percentage Change Current Dollar Household Average Income  Current Dollar Average Income Change  386 C1920NAVG 2019 To 2020 Percentage Change Current Dollar Household Average Income  Current Dollar Average Income Change  387 C2021NAVG 2020 To 2021 Percentage Change Current Dollar Household Average Income  388 C2122NAVG 2021 To 2022 Percentage Change Current Dollar Household Average Income  Current Dollar Average Income Change  389 C223NAVG 2021 To 2023 Percentage Change Current Dollar Household Average Income  390 C2324NAVG 2023 To 2024 Percentage Change Current Dollar Household Average Income  391 C2425NAVG 2023 To 2024 Percentage Change Current Dollar Household Average Income  392 C2526NAVG 2025 To 2025 Percentage Change Current Dollar Household Average Income  393 C2627NAVG 2025 To 2026 Percentage Change Current Dollar Household Average Income  394 C2728NAVG 2025 To 2026 Percentage Change Current Dollar Household Average Income  395 C2829NAVG 2025 To 2026 Percentage Change Current Dollar Household Average Income  396 C2728NAVG 2025 To 2026 Percentage Change Current Dollar Household Average Income  Current Dollar Average Income Change  397 C2728NAVG 2025 To 2028 Percentage Change Current Dollar Household Average Income  Current Dollar Average Income Change  398 C2829NAVG 2028 To 2029 Percentage Change Current Dollar Household Average Income  Current Dollar Average Income Change  399 C2330NAVG 2029 To 2030 Percentage Change Current Dollar Household Average Income  Current Dollar Average Income Change  C				
2018 To 2019 Percentage Change Current Dollar Household Average Income  Current Dollar Average Income Change  386 C1920NAVG 2019 To 2021 Percentage Change Current Dollar Household Average Income  Current Dollar Average Income Change  387 C2021NAVG 2020 To 2021 Percentage Change Current Dollar Household Average Income  Current Dollar Average Income Change  388 C2122NAVG 2021 To 2022 Percentage Change Current Dollar Household Average Income  Current Dollar Average Income Change  389 C223NAVG 2022 To 2023 Percentage Change Current Dollar Household Average Income  Current Dollar Average Income Change  390 C2324NAVG 2023 To 2024 Percentage Change Current Dollar Household Average Income  Current Dollar Average Income Change  391 C2425NAVG 2023 To 2024 Percentage Change Current Dollar Household Average Income  Current Dollar Average Income Change  392 C2526NAVG 2025 To 2026 Percentage Change Current Dollar Household Average Income  Current Dollar Average Income Change  393 C2627NAVG 2025 To 2026 Percentage Change Current Dollar Household Average Income  Current Dollar Average Income Change  394 C2728NAVG 2026 To 2027 Percentage Change Current Dollar Household Average Income  Current Dollar Average Income Change  395 C2829NAVG 2028 To 2029 Percentage Change Current Dollar Household Average Income  Current Dollar Average Income Change  396 C2930NAVG 2028 To 2039 Percentage Change Current Dollar Household Average Income  Current Dollar Average Income Change  397 C3031NAVG 2030 To 2031 Percentage Change Current Dollar Household Average Income  Current Dollar Average Income Change  398 C3132NAVG 2031 To 2032 Percentage Change Current Dollar Household Average Income  Current Dollar Average Income Change  Current Dollar Averag				
2019 To 2020 Percentage Change Current Dollar Household Average Income Current Dollar Average Income Change C2021NAVG C2021NAVG C2021 To 2022 Percentage Change Current Dollar Household Average Income Current Dollar Average Income Change C2223NAVG C223NAVG C225 Percentage Change Current Dollar Household Average Income Current Dollar Average Income Change C272NAVG C225 To 2026 Percentage Change Current Dollar Household Average Income Current Dollar Average Income Change Current Dol				
2021 NAVG 2021 Percentage Change Current Dollar Household Average Income Current Dollar Average Income Change Current Dollar Average Income Current Dollar Average Income Change Current Dollar Average Income Current Dollar Average Income Change Current Dollar Average Income Change Current Dollar Average Income Current Dollar Average Income Change Current Dollar Average Income Current Dollar Average Income Change Current Dollar Average Income Current Dollar Average Income Change Current Dol				
2021 To 2022 Percentage Change Current Dollar Household Average Income  389 C2223NAVG 2022 To 2023 Percentage Change Current Dollar Household Average Income  390 C2324NAVG 2023 To 2024 Percentage Change Current Dollar Household Average Income  391 C2425NAVG 2023 To 2024 Percentage Change Current Dollar Household Average Income  392 C2526NAVG 2025 To 2025 Percentage Change Current Dollar Household Average Income  393 C2627NAVG 2025 To 2026 Percentage Change Current Dollar Household Average Income  394 C2728NAVG 2025 To 2027 Percentage Change Current Dollar Household Average Income  395 C2829NAVG 2025 To 2028 Percentage Change Current Dollar Household Average Income  396 C2728NAVG 2025 To 2029 Percentage Change Current Dollar Household Average Income  397 C2728NAVG 2025 To 2028 Percentage Change Current Dollar Household Average Income  398 C2829NAVG 2025 To 2029 Percentage Change Current Dollar Household Average Income  399 C2830NAVG 2025 To 2030 Percentage Change Current Dollar Household Average Income  399 C333NAVG 2030 To 2031 Percentage Change Current Dollar Household Average Income  398 C3132NAVG 2031 To 2032 Percentage Change Current Dollar Household Average Income  399 C3233NAVG 2032 To 2033 Percentage Change Current Dollar Household Average Income  399 C3233NAVG 2032 To 2033 Percentage Change Current Dollar Household Average Income  399 C3233NAVG 2032 To 2033 Percentage Change Current Dollar Household Average Income  399 C3233NAVG 2032 To 2033 Percentage Change Current Dollar Household Average Income  399 C3233NAVG 2032 To 2033 Percentage Change Current Dollar Household Average Income  390 C2728NAVG 2032 To 2033 Percentage Change Current Dollar Household Average Income  390 C2728NAVG 2075 To 2075 Percentage Change Current Dollar Household Average Income  390 C2728NAVG 2075 To 2075 Percentage Change Current Dollar Household Average Income  390 C2728NAVG 2075 To 2075 Percentage Change Current Dollar Household Average Income  390 C2728NAVG 2075 To 2075 Percentage Change Current Dollar Household Average Incom				
2022 To 2023 Percentage Change Current Dollar Household Average Income  Current Dollar Average Income Change  390 C2324NAVG 2023 To 2024 Percentage Change Current Dollar Household Average Income  391 C2425NAVG 2025 To 2025 Percentage Change Current Dollar Household Average Income  Current Dollar Average Income Change  392 C2526NAVG 2025 To 2026 Percentage Change Current Dollar Household Average Income  393 C2627NAVG 2025 To 2026 Percentage Change Current Dollar Household Average Income  394 C2728NAVG 2025 To 2027 Percentage Change Current Dollar Household Average Income  395 C2829NAVG 2027 To 2028 Percentage Change Current Dollar Household Average Income  396 C2930NAVG 2028 To 2029 Percentage Change Current Dollar Household Average Income  397 C3031NAVG 2029 To 2030 Percentage Change Current Dollar Household Average Income  398 C3132NAVG 2031 To 2031 Percentage Change Current Dollar Household Average Income  399 C3233NAVG 2032 To 2033 Percentage Change Current Dollar Household Average Income  Current Dollar Average Income Change  398 C3132NAVG 2031 To 2032 Percentage Change Current Dollar Household Average Income  Current Dollar Average Income Change				
391 C2425NAVG 2024 To 2025 Percentage Change Current Dollar Household Average Income Current Dollar Average Income Change Current Dollar Average Income Current Dollar Average Income Change Current Dollar Average Income				
2025 To 2026 Percentage Change Current Dollar Household Average Income  Current Dollar Average Income Change  2026 To 2027 Percentage Change Current Dollar Household Average Income  Current Dollar Average Income Change  2027 To 2028 Percentage Change Current Dollar Household Average Income  Current Dollar Average Income Change  2028 To 2029 Percentage Change Current Dollar Household Average Income  Current Dollar Average Income Change  2028 To 2029 Percentage Change Current Dollar Household Average Income  Current Dollar Average Income Change  2029 To 2030 Percentage Change Current Dollar Household Average Income  Current Dollar Average Income Change  2031 NAVG  2030 To 2031 Percentage Change Current Dollar Household Average Income  Current Dollar Average Income Change  Current Dollar Average Income Change  Current Dollar Average Income Change  2031 To 2032 Percentage Change Current Dollar Household Average Income  Current Dollar Average Income Change				
2026 To 2027 Percentage Change Current Dollar Household Average Income  Current Dollar Average Income Change  2027 To 2028 Percentage Change Current Dollar Household Average Income  Current Dollar Average Income Change  2028 To 2029 Percentage Change Current Dollar Household Average Income  Current Dollar Average Income Change  2029 To 2030 Percentage Change Current Dollar Household Average Income  Current Dollar Average Income Change				
2027 To 2028 Percentage Change Current Dollar Household Average Income  Current Dollar Average Income Change  2028 To 2029 Percentage Change Current Dollar Household Average Income  Current Dollar Average Income Change  2029 To 2030 Percentage Change Current Dollar Household Average Income  Current Dollar Average Income Change				
395 C2829NAVG 2028 To 2029 Percentage Change Current Dollar Household Average Income Current Dollar Average Income Current Dol				
396     C2930NAVG     2029 To 2030 Percentage Change Current Dollar Household Average Income     Current Dollar Average Income Change       397     C3031NAVG     2030 To 2031 Percentage Change Current Dollar Household Average Income     Current Dollar Average Income Change       398     C3132NAVG     2031 To 2032 Percentage Change Current Dollar Household Average Income     Current Dollar Average Income Change       399     C3233NAVG     2032 To 2033 Percentage Change Current Dollar Household Average Income     Current Dollar Average Income Change				
397     C3031NAVG     2030 To 2031 Percentage Change Current Dollar Household Average Income     Current Dollar Average Income Change       398     C3132NAVG     2031 To 2032 Percentage Change Current Dollar Household Average Income     Current Dollar Average Income Change       399     C3233NAVG     2032 To 2033 Percentage Change Current Dollar Household Average Income     Current Dollar Average Income Change				
398 C3132NAVG 2031 To 2032 Percentage Change Current Dollar Household Average Income Current Dollar Average Income Current Dol				
399 C3233NAVG 2032 To 2033 Percentage Change Current Dollar Household Average Income Current Dollar Average Income				
400   Current Dollar Average Income   Current Dollar Average I		C3334NAVG	2033 To 2034 Percentage Change Current Dollar Household Average Income	Current Dollar Average Income Change



Order	Variable	Description	Category
401	C3435NAVG	2034 To 2035 Percentage Change Current Dollar Household Average Income	Current Dollar Average Income Change
402	C3536NAVG	2035 To 2036 Percentage Change Current Dollar Household Average Income	Current Dollar Average Income Change
403	C3637NAVG	2036 To 2037 Percentage Change Current Dollar Household Average Income	Current Dollar Average Income Change
404	C3738NAVG	2037 To 2038 Percentage Change Current Dollar Household Average Income	Current Dollar Average Income Change
405	C3839NAVG	2038 To 2039 Percentage Change Current Dollar Household Average Income	Current Dollar Average Income Change
406	C3940NAVG	2039 To 2040 Percentage Change Current Dollar Household Average Income	Current Dollar Average Income Change
407	C4041NAVG	2040 To 2041 Percentage Change Current Dollar Household Average Income	Current Dollar Average Income Change
408	C4142NAVG	2041 To 2042 Percentage Change Current Dollar Household Average Income	Current Dollar Average Income Change
409	C4243NAVG	2042 To 2043 Percentage Change Current Dollar Household Average Income	Current Dollar Average Income Change
410	CHCNAVG	HY To CY Percentage Change Current Dollar Household Average Income	Current Dollar Average Income Change
411	CC3NAVG	CY To 3Y Percentage Change Current Dollar Household Average Income	Current Dollar Average Income Change
412	CC5NAVG	CY To 5Y Percentage Change Current Dollar Household Average Income	Current Dollar Average Income Change
413	CC10NAVG	CY To 10Y Percentage Change Current Dollar Household Average Income	Current Dollar Average Income Change



## DaytimePop 2023

Order	Variable	Description	Category
1	ECYTOTPOPD	<u> </u>	Daytime Population
2	ECYDAYPOP		Daytime Population
3	ECYHOMEPOP	Total Daytime Population at Home	Daytime Population
4	ECYHOM014	Total Daytime Population at Home Aged 0-14	Daytime Population
5	ECYHOM1564	Total Daytime Population at Home Aged 15-64	Daytime Population
6	ECYHOM65P	Total Daytime Population at Home Aged 65 and Over	Daytime Population
7	ECYWORKPOP	Total Daytime Population at Work	Daytime Population
8	ECYWKPUSP	Total Daytime Population at Work at Usual Place	Daytime Population
9	ECYWKPMOB	Total Daytime Population at Work Mobile	Daytime Population
10	ECYWKPHOM	Total Daytime Population at Work at Home	Daytime Population



## **PRIZM 2023**

		- 1 of	
Order	Variable	Description 2023 Total PRIZM HHs	Catergory PRIZM Household Count
2	PZML70_HHD	01 The A-List HHs	PRIZM Household Count
3	PZML01_HHD		PRIZM Household Count
4	PZML02_HHD PZML03 HHD	02 Wealthy & Wise HHs 03 Asian Sophisticates HHs	PRIZM Household Count
5	PZML03_HHD	03 Asian Sopinsticates rins 04 Turbo Burbs HHs	PRIZM Household Count
6	PZML05_HHD	05 First-Class Families HHs	PRIZM Household Count
7	PZML06 HHD	06 Downtown Verve HHs	PRIZM Household Count
8	PZML07 HHD	07 Mature & Secure HHs	PRIZM Household Count
9	PZML08 HHD	08 Multiculture-ish HHs	PRIZM Household Count
10	PZML09 HHD	09 Boomer Bliss HHs	PRIZM Household Count
11	PZML10 HHD	10 Asian Achievement HHs	PRIZM Household Count
12	PZML11_HHD	11 Modern Suburbia HHs	PRIZM Household Count
13	PZML12_HHD	12 Eat, Play, Love HHs	PRIZM Household Count
14	PZML13_HHD	13 Vie de Rêve HHs	PRIZM Household Count
15	PZML14_HHD	14 Kick-Back Country HHs	PRIZM Household Count
16	PZML15_HHD	15 South Asian Enterprise HHs	PRIZM Household Count
17	PZML16_HHD	16 Savvy Seniors HHs	PRIZM Household Count
18	PZML17_HHD	17 Asian Avenues HHs	PRIZM Household Count
19	PZML18_HHD	18 Multicultural Corners HHs	PRIZM Household Count
20	PZML19_HHD	19 Family Mode HHs	PRIZM Household Count
21	PZML20_HHD	20 New Asian Heights HHs	PRIZM Household Count
22	PZML21_HHD	21 Scenic Retirement HHs	PRIZM Household Count
23	PZML22_HHD	22 Indieville HHs	PRIZM Household Count
24	PZML23_HHD	23 Mid-City Mellow HHs	PRIZM Household Count
25	PZML24_HHD	24 All-Terrain Families HHs	PRIZM Household Count
26	PZML25_HHD	25 Suburban Sports HHs	PRIZM Household Count
27 28	PZML26_HHD PZML27 HHD	26 Country Traditions HHs 27 Diversité Nouvelle HHs	PRIZM Household Count PRIZM Household Count
29	PZML27_HHD	28 Latte Life HHs	PRIZM Household Count
30	PZML29 HHD	29 C'est Tiguidou HHs	PRIZM Household Count
31	PZML30 HHD	30 South Asian Society HHs	PRIZM Household Count
32	PZML31 HHD	31 Metro Melting Pot HHs	PRIZM Household Count
33	PZML32 HHD	32 Diverse & Determined HHs	PRIZM Household Count
34	PZML33 HHD	33 New Country HHs	PRIZM Household Count
35	PZML34 HHD	34 Familles Typiques HHs	PRIZM Household Count
36	PZML35_HHD	35 Vie Dynamique HHs	PRIZM Household Count
37	PZML36_HHD	36 Middle-Class Mosaic HHs	PRIZM Household Count
38	PZML37_HHD	37 Keep on Trucking HHs	PRIZM Household Count
39	PZML38_HHD	38 Stressed in Suburbia HHs	PRIZM Household Count
40	PZML39_HHD	39 Évolution Urbaine HHs	PRIZM Household Count
41	PZML40_HHD	40 Les Énerjeunes HHs	PRIZM Household Count
42	PZML41_HHD	41 Down to Earth HHs	PRIZM Household Count
43	PZML42_HHD	42 Banlieues Tranquilles HHs	PRIZM Household Count
44	PZML43_HHD	43 Happy Medium HHs	PRIZM Household Count
45	PZML44_HHD	44 Un Grand Cru HHs	PRIZM Household Count
46	PZML45_HHD	45 Slow-Lane Suburbs HHs	PRIZM Household Count
47	PZML46_HHD	46 Patrimoine Rustique HHs	PRIZM Household Count
48	PZML47_HHD	47 Social Networkers HHs	PRIZM Household Count
49	PZML48_HHD	48 Agri-Biz HHs	PRIZM Household Count
50	PZML49_HHD	49 Backcountry Boomers HHs	PRIZM Household Count
51 52	PZML50_HHD PZML51 HHD	50 Country & Western HHs 51 On Their Own Again HHs	PRIZM Household Count PRIZM Household Count
53	PZML51_HHD PZML52 HHD	51 On Their Own Again HHS 52 Friends & Roomies HHs	PRIZM Household Count PRIZM Household Count
54	PZML52_HHD	53 Silver Flats HHs	PRIZM Household Count
55	PZML54_HHD	54 Vie au Village HHs	PRIZM Household Count
56	PZML55_HHD	55 Enclaves Multiethniques HHs	PRIZM Household Count
57	PZML56_HHD	56 Jeunes Biculturels HHs	PRIZM Household Count
58	PZML57_HHD	57 Juggling Acts HHs	PRIZM Household Count
59	PZML58 HHD	58 Old Town Roads HHs	PRIZM Household Count
60	PZML59_HHD	59 La Vie Simple HHs	PRIZM Household Count
61	PZML60_HHD	60 Value Villagers HHs	PRIZM Household Count
62	PZML61_HHD	61 Came From Away HHs	PRIZM Household Count
63	PZML62 HHD	62 Suburban Recliners HHs	PRIZM Household Count
64	PZML63_HHD	63 Amants de la Nature HHs	PRIZM Household Count
65	PZML64_HHD	64 Midtown Movers HHs	PRIZM Household Count
66	PZML65_HHD	65 Ã,gés & Traditionnels HHs	PRIZM Household Count
67	PZML66_HHD	66 Indigenous Families HHs	PRIZM Household Count
CO	PZML67 HHD	67 Just Getting By HHs	PRIZM Household Count
68			




Order	Variable	Description	Catergory
70	DOMPRIZM	2023 Dom PRIZM Segment	PRIZM Household Count
71	PRIZMNUM	2023 Dom PRIZM Number	PRIZM Household Count
72	PRIZMNAME	2023 Dom PRIZM Name	PRIZM Household Count
73	PZML70_HPP	2023 Total PRIZM POP	PRIZM Population Count
74 75	PZML01_HPP PZML02 HPP	01 The A-List POP 02 Wealthy & Wise POP	PRIZM Population Count PRIZM Population Count
76	PZML02_HPP	03 Asian Sophisticates POP	PRIZM Population Count
77	PZML03_HFF	04 Turbo Burbs POP	PRIZM Population Count
78	PZML05 HPP	05 First-Class Families POP	PRIZM Population Count
79	PZML06 HPP	06 Downtown Verve POP	PRIZM Population Count
80	PZML07 HPP	07 Mature & Secure POP	PRIZM Population Count
81	PZML08_HPP	08 Multiculture-ish POP	PRIZM Population Count
82	PZML09_HPP	09 Boomer Bliss POP	PRIZM Population Count
83	PZML10_HPP	10 Asian Achievement POP	PRIZM Population Count
84	PZML11_HPP	11 Modern Suburbia POP	PRIZM Population Count
85	PZML12_HPP	12 Eat, Play, Love POP	PRIZM Population Count
86	PZML13_HPP	13 Vie de Rêve POP	PRIZM Population Count
87	PZML14_HPP	14 Kick-Back Country POP	PRIZM Population Count
88	PZML15_HPP	15 South Asian Enterprise POP	PRIZM Population Count
89	PZML16_HPP	16 Savvy Seniors POP	PRIZM Population Count
90	PZML17_HPP	17 Asian Avenues POP	PRIZM Population Count
91 92	PZML18_HPP PZML19 HPP	18 Multicultural Corners POP 19 Family Mode POP	PRIZM Population Count
93	PZML19_HPP PZML20 HPP	20 New Asian Heights POP	PRIZM Population Count PRIZM Population Count
94	PZML21 HPP	21 Scenic Retirement POP	PRIZM Population Count
95	PZML21_HPP	22 Indieville POP	PRIZM Population Count
96	PZML23 HPP	23 Mid-City Mellow POP	PRIZM Population Count
97	PZML24 HPP	24 All-Terrain Families POP	PRIZM Population Count
98	PZML25_HPP	25 Suburban Sports POP	PRIZM Population Count
99	PZML26_HPP	26 Country Traditions POP	PRIZM Population Count
100	PZML27_HPP	27 Diversité Nouvelle POP	PRIZM Population Count
101	PZML28_HPP	28 Latte Life POP	PRIZM Population Count
102	PZML29_HPP	29 C'est Tiguidou POP	PRIZM Population Count
103	PZML30_HPP	30 South Asian Society POP	PRIZM Population Count
104	PZML31_HPP	31 Metro Melting Pot POP	PRIZM Population Count
105	PZML32_HPP	32 Diverse & Determined POP	PRIZM Population Count
106	PZML33_HPP	33 New Country POP	PRIZM Population Count
107 108	PZML34_HPP PZML35 HPP	34 Familles Typiques POP 35 Vie Dynamique POP	PRIZM Population Count PRIZM Population Count
109	PZML35_HPP	36 Middle-Class Mosaic POP	PRIZM Population Count
110	PZML37 HPP	37 Keep on Trucking POP	PRIZM Population Count
111	PZML38 HPP		PRIZM Population Count
112	PZML39 HPP	39 Évolution Urbaine POP	PRIZM Population Count
113	PZML40_HPP	40 Les Énerjeunes POP	PRIZM Population Count
114	PZML41_HPP	41 Down to Earth POP	PRIZM Population Count
115	PZML42_HPP	42 Banlieues Tranquilles POP	PRIZM Population Count
116	PZML43_HPP	43 Happy Medium POP	PRIZM Population Count
117	PZML44_HPP	44 Un Grand Cru POP	PRIZM Population Count
118	PZML45_HPP	45 Slow-Lane Suburbs POP	PRIZM Population Count
119	PZML46_HPP	46 Patrimoine Rustique POP	PRIZM Population Count
120	PZML47_HPP	47 Social Networkers POP	PRIZM Population Count
121	PZML48_HPP	48 Agri-Biz POP	PRIZM Population Count
122	PZML49_HPP	49 Backcountry Boomers POP	PRIZM Population Count
123 124	PZML50_HPP PZML51_HPP	50 Country & Western POP 51 On Their Own Again POP	PRIZM Population Count PRIZM Population Count
125	PZML51_HPP	52 Friends & Roomies POP	PRIZM Population Count
126	PZML53_HPP	53 Silver Flats POP	PRIZM Population Count
127	PZML54_HPP	54 Vie au Village POP	PRIZM Population Count
128	PZML55_HPP	55 Enclaves Multiethniques POP	PRIZM Population Count
129	PZML56_HPP	56 Jeunes Biculturels POP	PRIZM Population Count
130	PZML57_HPP	57 Juggling Acts POP	PRIZM Population Count
131	PZML58_HPP	58 Old Town Roads POP	PRIZM Population Count
132	PZML59_HPP	59 La Vie Simple POP	PRIZM Population Count
133	PZML60_HPP	60 Value Villagers POP	PRIZM Population Count
134	PZML61_HPP	61 Came From Away POP	PRIZM Population Count
135	PZML62_HPP	62 Suburban Recliners POP	PRIZM Population Count
136	PZML63_HPP	63 Amants de la Nature POP	PRIZM Population Count
137	PZML64_HPP	64 Midtown Movers POP	PRIZM Population Count
138	PZML65_HPP	65 Ã, gà ©s & Traditionnels POP	PRIZM Population Count
139	PZML66_HPP	66 Indigenous Families POP	PRIZM Population Count
140 141	PZML67_HPP PZML68 HPP	67 Just Getting By POP 68 Unclassified POP	PRIZM Population Count PRIZM Population Count
T+T	I TIVILUO_LIFF	oo ondaaameu i Oi	i mair opulation could



## HouseholdSpend 2023


Order	Variable	Description	Category
1	HSBASHHD	Total Households	Basics
2	HSHNIAGG HSAGDISPIN	Household Income	Basics Basics
4	HSAGDISPIN	Household Disposable Income Household Discretionary Income	Basics
5	HSTT001	Total expenditure	Household Expenditures (Category Summary)
6	HSTE001	Total current consumption and financial transfers	Household Expenditures (Category Summary)
7	HSTC001	Total current consumption	Household Expenditures (Category Summary)
8	HSSH001S	Shelter	Household Expenditures (Category Summary)
9	HSFD001S	Food	Household Expenditures (Category Summary)
10	HSHO001S	Household operation	Household Expenditures (Category Summary)
11 12	HSHC001S HSHF001S	Health care  Household furnishings and equipment	Household Expenditures (Category Summary) Household Expenditures (Category Summary)
13	HSTR001S	Transportation	Household Expenditures (Category Summary)
14	HSRE001S	Recreation	Household Expenditures (Category Summary)
15	HSPC001S	Personal care	Household Expenditures (Category Summary)
16	HSCL001S	Clothing	Household Expenditures (Category Summary)
17	HSED002S	Education	Household Expenditures (Category Summary)
18	HSRO001S	Reading materials and other printed matter	Household Expenditures (Category Summary)
19 20	HSTA001S HSGC001S	Tobacco products and alcoholic beverages  Games of chance	Household Expenditures (Category Summary)
21	HSME001S	Miscellaneous expenditures	Household Expenditures (Category Summary) Household Expenditures (Category Summary)
22	HSTX001	Income tax	Household Expenditures (Category Summary)
23	HSEP001S	Total personal insurance premiums and retirement/pension contributions	Household Expenditures (Category Summary)
24	HSMG001S	Total money gifts, contributions and support payments	Household Expenditures (Category Summary)
25	HSTE001Z	Total non-current consumption	Household Expenditures (Category Summary)
26	HSWH002S	Improvements and alterations to owned principal residence	Household Expenditures (Category Summary)
27	HSWH028S	Improvements and alterations to vacation homes	Household Expenditures (Category Summary)
28	HSWH040S	Net purchase price of owned residences	Household Expenditures (Category Summary)
29 30	HSWH041S HSWH042S	Net purchase price of owned secondary residences  Net purchase price of other owned properties	Household Expenditures (Category Summary) Household Expenditures (Category Summary)
31	HSSH001	Shelter	Shelter
32	HSSH002	Principal accommodation	Shelter
33	HSSH003	Rented living quarters	Shelter
34	HSSH004	Total expenditure for rent	Shelter
35	HSSH053	Rent	Shelter
36	HSSH054	Additional amounts paid to the landlord	Shelter
37	HSSH005	Tenants' repairs and improvements	Shelter
38 39	HSSH006 HSSH007	Tenants' insurance premiums Parking at place of residence	Shelter Shelter
40	HSSH010	Owned living quarters	Shelter
41	HSSH011	Regular mortgage payments	Shelter
42	HSSH014	Property taxes	Shelter
43	HSSH013	Condominium charges	Shelter
44	HSSH015	Premiums for homeowners' insurance	Shelter
45	HSSH016	Other expenditures for owned living quarters	Shelter
46	HSSH017	Real estate commissions on homes sold	Shelter
47 48	HSSH018 HSSH019	Legal fees related to the dwelling  Premiums for mortgage, life and/or disability insurance	Shelter Shelter
49	HSSH021	Registration & renewal fees and mortgage penalties	Shelter
50	HSSH020	Other expenses related to the dwelling	Shelter
51	HSSH022	Land transfer taxes and land registration fees	Shelter
52	HSSH012	Repairs and maintenance to owned principal residence	Shelter
53	HSRM002A	Exterior painting or staining	Shelter
54	HSRM002B	Interior painting or wallpapering	Shelter
55	HSRM003A	Interior walls and ceilings	Shelter
56 57	HSRM003B HSRM004	Caulking and weather stripping Insulation	Shelter Shelter
58	HSRM005	Fences, driveways, patios, swimming pools, hot tubs and ponds	Shelter
59	HSRM006	Roofs	Shelter
60	HSRM007	Eavestroughing	Shelter
61	HSRM008M	Exterior walls, siding, soffits, facia, chimneys and concrete basement floor	Shelter
62	HSRM009A	Windows and exterior doors	Shelter
63	HSRM009B	Interior doors	Shelter
64	HSRM010	Hard surface flooring and wall-to-wall carpeting	Shelter
65	HSRM011	Plumbing fixtures and equipment Septic systems and wells	Shelter Shelter
66 67	HSRM012 HSRM013	Septic systems and weils  Heating and/or air conditioning equipment	Shelter Shelter
68	HSRM015M	Electrical fixtures and equipment and home security devices	Shelter
69	HSRM016	Other	Shelter
70	HSSH012B	Repairs and maintenance to owned principal residence	Shelter
71	HSO1020	Contract work or hired labour for repairs and maintenance	Shelter
72	HSOI020Z	Non-contract work or hired labour for repairs and maintenance	Shelter
73	HSSH030	Water, fuel and electricity for principal accommodation	Shelter
74	HSSH031	Water and sewage	Shelter
75 76	HSSH031A	Water and sewage charges for owned principal residence	Shelter
76 77	HSSH031B HSSH032	Water and sewage charges for rented principal residence Electricity	Shelter Shelter
78	HSSH032A	Electricity Electricity charges for owned principal residence	Shelter
79	HSSH032B	Electricity charges for rented principal residence	Shelter
80	HSSH033	Natural gas	Shelter




		Description  Natural gas sharges for award principal residence	Category
	HSSH033A HSSH033B	Natural gas charges for owned principal residence	Shelter
83	HSSH033B	Natural gas charges for rented principal residence Other fuel	Shelter Shelter
	HSSH035	Heating oil	Shelter
	HSSH035A	Heating oil charges for owned principal residence	Shelter
86	HSSH035B	Heating oil charges for rented principal residence	Shelter
	HSSH036	Propane for heating and cooking	Shelter
	HSSH036A	Propane for heating and cooking for owned principal residence	Shelter
89	HSSH036B	Propane for heating and cooking for rented principal residence	Shelter
90	HSSH037	Wood and other fuel for heating and cooking	Shelter
91	HSSH037A	Wood and other fuel for heating and cooking for owned principal residence	Shelter
92	HSSH037B	Wood and other fuel for heating and cooking for rented principal residence	Shelter
	HSSH040	Other accommodation	Shelter
	HSSH041	Vacation homes or other secondary residences	Shelter
	HSSH042	Mortgage paid on vacation homes	Shelter
	HSSH043	Property taxes and sewage charges for owned vacation homes or other secondary residences	Shelter
	HSSH044	Property Insurance for owned vacation homes or other secondary residences	Shelter
	HSSH045	Electricity, water and fuel for owned vacation homes or other secondary residences	Shelter
99	HSSH046	Other expenses associated with secondary residences	Shelter
	HSSH046C HSSH046M	Repairs and maintenance for owned vacation homes or other secondary residences	Shelter
	HSSH046M HSSH047	Real estate comm. paid for the sale and other exp. assoc. with vacation homes and other sec. res.  Other owned properties	Shelter Shelter
_	HSSH047A	Mortgage paid on other property	Shelter
	HSSH047C	Repairs and improvements to other property	Shelter
_	HSSH047M	Real estate comm. paid for the sale and other exp. Assoc. with other owned property	Shelter
	HSSH050	Accommodation away from home	Shelter
	HSSH051	Hotels and motels	Shelter
	HSSH052	Other accommodation while away from home overnight or longer	Shelter
109	HSFD001	Food	Food
110	HSFD003	Food purchased from stores	Food
111	HSFD990	Food purchased from restaurants	Food
	HSFD991	Restaurant meals	Food
113	HSFD992	Restaurant dinners	Food
114	HSFD993	Restaurant lunches	Food
_	HSFD994	Restaurant breakfasts	Food
	HSFD995	Restaurant snacks and beverages	Food
	HSHO001	Household operation	Household Operation
-	HSHO002	Housekeepers, cleaners, house-sitters	Household Operation
	HSHO003 HSHO004	Pet expenses Pet food	Household Operation
_	HSHO005	Purchase of pets and related pet goods	Household Operation Household Operation
	HSHO006	Veterinarian and other services	Household Operation
_	HSHO010	Household cleaning supplies and equipment	Household Operation
	HSHO011	Detergent and other soaps	Household Operation
125	HSHO012	Other household cleaning supplies	Household Operation
	HSHO013	Cleaning equipment (non-electric)	Household Operation
	HSHO014	Paper, plastic and foil supplies	Household Operation
128	HSHO015	Stationery (excluding school supplies)	Household Operation
129	HSHO016	Other paper supplies	Household Operation
130	HSHO017	Plastic and foil supplies	Household Operation
131	HSHO018	Garden supplies and services	Household Operation
	HSHO019	Nursery and greenhouse stock (flowers, plants, seeds)	Household Operation
133	HSHO020	Fertilizers, herbicides, insecticides, pesticides, soil and soil conditioners	Household Operation
	HSHO021	Horticultural services, snow and garbage removal	Household Operation
	HSHO022	Other household supplies	Household Operation
	HSCC001	Child care expenditures	Household Operation
	HSCC002	Child care outside the home	Household Operation
	HSCC013	Day care centres Other child care outside the home	Household Operation
	HSCC013 HSCC011	Other child care outside the home	Household Operation
	HSCC011	Child care offered in school  Child care offered in private households	Household Operation Household Operation
	HSCC012	Child care in the home	Household Operation
_	HSCS001	Communications	Household Operation
	HSCS003	Purchase, installation and operation of telephones	Household Operation
_	HSCS004	Landline telephone services	Household Operation
	HSCS005	Cell phone services	Household Operation
	HSCS011	Telephones and equipment	Household Operation
	HSCS012	Landline telephone equipment	Household Operation
	HSCS013	Mobile telephone equipment	Household Operation
	HSCS007	Internet services	Household Operation
	HSCS008	On-line services (e.g.: subscriptions to stock trading, genealogy databases)	Household Operation
	HSCS010	Postal, courier and other communication services	Household Operation
153	HSHC001	Health care	Health Care
	HSHC002	Total direct costs to household for health care	Health Care
_	HSHC003	Prescribed medicines and pharmaceutical products	Health Care
	HSHC004	Non-prescribed medicines and pharmaceutical products	Health Care
_	HSHC004A	Health care supplies	Health Care
	HSHC004B	Other medicines and pharmaceutical products	Health Care
159	HSHC005	Health care services	Health Care
_	HSHC006	Health care practitioners	Health Care



Medical Content   Medical Co				I
Best Case   Best Case a sectioners   Best Case   Bes			Description  Health care practitioners in the home	Category Health Care
Medical Content of Proceedings of the Content of Procedure of Proced		_		
150   150				
Main Care   Main				
Section   Processing   Proces	165	HSHC009	Hospital care, nursing homes, and other residential care facilities	Health Care
Idea				
Section   Comment   Section   Comment   Section   Sect				
Section   Sect				
Meditical Care				
Medit Care				
Processor   Proc				
1975   1987/032   Household furnishings and experient   Household furnishings requirement	173	HSHC024	Dental plan premiums	Health Care
Procedure   Mousehold furnishings and Equipment		HSHC025		
September   Sept				
1978   OSPITOCO   Mag. mells and under padding   South-bit Furnishings and Equipment				
1999   1994   1995				<del>-</del>
1979   1979				
1957   1957				
Septimble   Other household furnishings and Equipment   Household furnishings and Equipment				
Section   Household equipment   Household Farmishings and Equipment	182	HSHF006	Linens	Household Furnishings and Equipment
155   1594002   Household appliances   Household Furnishings and Equipment				
Section				š 1.
Microwave overs				
188 INSTECTION Conting appliances   Southern and dryes   Southern and dr				<del> </del>
Institution   Washers and dryers				
District				<del>-</del>
Rose	190	HSHE007	Dishwashers	Household Furnishings and Equipment
1934 SISPEDIO Other household equipment Household Furnishings and Equipment 1954 SISPEDIO Home and workshop tools and equipment Household Furnishings and Equipment 1956 SISPEDIA Hardware Household Furnishings and Equipment 1967 SISPEDIA Hardware Household Furnishings and Equipment 1977 SISPEDIA Hardware Household Furnishings and Equipment 1978 SISPEDIA Power tools and equipment 400 Household Furnishings and Equipment 1979 Historical Power tools and equipment and tools 1979 Historical Power Household Furnishings and Equipment 1970 Hi				
Home and workshop tools and equipment				<del>-</del>
Inspect   Insp				
196 NSH0018 Other tools 197 NSH0018 Other tools 198 NSH0012				
1937   1941031   Power tools and sequipment   Household Furnishings and Equipment   1938   1941022   Lawn, garden and snow-removal equipment and tools   Household Furnishings and Equipment   1938   1941022   Parts and accessories for garden tools and other equipment, tools, accessories and parts   Household Furnishings and Equipment   1938   1941022   1941032   Power lawn, garden and snow-removal equipment   Household Furnishings and Equipment   1941032   1941032   Household Furnishings and Equipment   1941032   1941032   1941032   1941033   Non-dectric kitchen and cooking equipment   1941033   19				
1986   Institution   1996				
Power lawn, garden and snow removal equipment   Household Furnishings and Equipment	198	HSHE012		
Non-electric kitchen and cooking equipment   Household Furnishings and Equipment	199	HSHE012M	Parts and accessories for garden tools and other equipment, tools, accessories and parts	Household Furnishings and Equipment
WishE015   Other household equipment, parts and accessories   Household Furnishings and Equipment   Nousehold Furnishings and Equipment   Nouseh				
Mished   Maintenance and repairs of household furnishings and equipment   Household Furnishings and Equipment				<del>-</del>
HSH6020   Services related to household furnishings and equipment   Household Furnishing Furnishing				
MSHE021   Rental of heating equipment   Household Furnishings and Equipment				<del>-</del>
HSHE023   Household Furnishings and Equipment				
ISTR002   Private transportation   Transportation   Transportation   Private use automobiles, vans and trucks   Transportation   Private use automobiles, trucks and vans   Transportation   Transportation   Private use automobiles   Transportation   Private use automobiles   Transportation   Private use automobiles   Transportation   Private use automobiles   Transportation   Private use of vans, and mini-vans   Transportation   Private use of vans, and mini-vans   Transportation   Private use of valves and sports utility vehicles   Transportation   Private use of valves   Private use of valves   Private use of valves   Private use of valves   Private use use use use use use use use use us	206	HSHE023	Home security services	Household Furnishings and Equipment
HSTR003				
ISTRO05				
HSTR005   Purchases of automobiles   Transportation		_		
HSTR006 Purchases of trucks and sports utility vehicles Transportation  133 HSTR007 Purchases of trucks and sports utility vehicles Transportation  134 HSTR008 Accessories for automobiles, vans and trucks Transportation  135 HSTR009 Car seats or booster seats for children Transportation  136 HSTR008 Accessories for automobiles, was and trucks excluding car/booster seats Transportation  137 HSTR010 Regular and other leasing fees for automobiles, trucks and vans Transportation  138 HSTR011 Regular leasing fees for automobiles, trucks and vans Transportation  139 HSTR012 Regular fees for leased automobiles  130 HSTR014 Regular fees for leased automobiles  131 HSTR015 Other leasing cost for wehicles  132 HSTR016 Other leasing cost for wehicles  133 HSTR017 Other leasing cost for wehicles  145 HSTR018 Transportation  145 HSTR019 Transportation  150 Operation of owned and leased automobiles, trucks and vans  151 Transportation  152 HSTR030 Operation of owned and leased automobiles, trucks and vans  152 HSTR031 Total expenditure for rented vehicles  153 HSTR031 Total expenditure for rented vehicles  154 HSTR031 Total expenditure for rented vehicles  155 HSTR032 Vehicle insurance premiums for automobiles, trucks and vans  156 HSTR033 Transportation  157 HSTR034 Maintenance and repairs of vehicles  158 HSTR035 Security and communication services for vehicles  158 HSTR036 Gas and other fuels (all vehicles and tools)  159 HSTR036 Gas and other fuels (all vehicles and tools)  150 HSTR037 Other automobile, van and truck operation services  158 HSTR039 Drivers' licences and tests, and driving lessons  158 HSTR039 Drivers' licences and tests, and driving lessons  159 HSTR030 Drivers' licences and tests, and driving lessons  150 HSTR050 Public transportation  150 HSTR051 Driving lessons  150 HSTR052 Transportation  150 HSTR053 Other local passenger transportation services  150 HSTR050 Transportation  150 HSTR050 Transportation  151 HSTR050 Transportation  152 HSTR050 Transportation  153 HSTR050 Transportation  154 HSTR050 Tran				
HSTR007				
HSTR009   Car seats or booster seats for children   Transportation				
HSTROSB   Accessories for automobiles, vans and trucks excluding car/booster seats   Transportation	214	HSTR008	Accessories for automobiles, vans and trucks	Transportation
HSTR010 Regular and other leasing fees for automobiles, trucks and vans  Regular leasing fees for automobiles, trucks and vans  Regular fees for leased automobiles  Regular fees for leased automobiles  Regular fees for leased automobiles  HSTR012 Regular fees for leased automobiles  Regular fees for leased automobiles  Transportation				
HSTR011 Regular leasing fees for automobiles, trucks and vans Transportation Regular fees for leased automobiles HSTR012 Regular fees for leased automobiles Transportation				
HSTR012   Regular fees for leased automobiles   Transportation				
HSTR014M   Regular fees for leased trucks and vans   Transportation				
HSTR015   Other leasing cost for vehicles   Transportation				
Transportation   Tran				
Total vehicle registration fees for automobiles, trucks and vans   Transportation				
225HSTR032Vehicle insurance premiums for automobiles, trucks and vansTransportation226HSTR033Tires, batteries, and other parts and supplies for vehiclesTransportation227HSTR034Maintenance and repairs of vehiclesTransportation228HSTR035Security and communication services for vehiclesTransportation229HSTR036Gas and other fuels (all vehicles and tools)Transportation230HSTR037Other automobile, van and truck operation servicesTransportation231HSTR038Parking costs at work, at school, park-ride and parking metersTransportation232HSTR039Drivers' licences and tests, and driving lessonsTransportation233HSTR040Drivers' licences and testsTransportation234HSTR041Driving lessonsTransportation235HSTR050Public transportationTransportation236HSTR051Bus, subway, street car and commuter trainTransportation237HSTR052Transportation by taxiTransportation238HSTR053Other local passenger transportation servicesTransportation239HSTR054Transportation by airplaneTransportation				
HSTR033   Tires, batteries, and other parts and supplies for vehicles   Transportation		_		
HSTR034   Maintenance and repairs of vehicles   Transportation				
HSTR035   Security and communication services for vehicles   Transportation				
ASTRO36   Gas and other fuels (all vehicles and tools)   Transportation				
230 HSTR037 Other automobile, van and truck operation services Transportation 231 HSTR038 Parking costs at work, at school, park-ride and parking meters Transportation 232 HSTR039 Drivers' licences and tests, and driving lessons Transportation 233 HSTR040 Drivers' licences and tests Transportation 234 HSTR041 Driving lessons Transportation 235 HSTR050 Public transportation 236 HSTR051 Bus, subway, street car and commuter train Transportation 237 HSTR052 Transportation by taxi 238 HSTR053 Other local passenger transportation services Transportation 239 HSTR054 Transportation by airplane Transportation 230 Transportation 231 Transportation 232 Transportation Transportation				
231     HSTR038     Parking costs at work, at school, park-ride and parking meters     Transportation       232     HSTR039     Drivers' licences and tests, and driving lessons     Transportation       233     HSTR040     Drivers' licences and tests     Transportation       234     HSTR041     Driving lessons     Transportation       235     HSTR050     Public transportation     Transportation       236     HSTR051     Bus, subway, street car and commuter train     Transportation       237     HSTR052     Transportation by taxi     Transportation       238     HSTR053     Other local passenger transportation services     Transportation       239     HSTR054     Transportation by airplane     Transportation				
233     HSTR040     Drivers' licences and tests     Transportation       234     HSTR041     Driving lessons     Transportation       235     HSTR050     Public transportation     Transportation       236     HSTR051     Bus, subway, street car and commuter train     Transportation       237     HSTR052     Transportation by taxi     Transportation       238     HSTR053     Other local passenger transportation services     Transportation       239     HSTR054     Transportation by airplane     Transportation				
234     HSTR041     Driving lessons     Transportation       235     HSTR050     Public transportation     Transportation       236     HSTR051     Bus, subway, street car and commuter train     Transportation       237     HSTR052     Transportation by taxi     Transportation       238     HSTR053     Other local passenger transportation services     Transportation       239     HSTR054     Transportation by airplane     Transportation				
235     HSTR050     Public transportation     Transportation       236     HSTR051     Bus, subway, street car and commuter train     Transportation       237     HSTR052     Transportation by taxi     Transportation       238     HSTR053     Other local passenger transportation services     Transportation       239     HSTR054     Transportation by airplane     Transportation		_		
236     HSTR051     Bus, subway, street car and commuter train     Transportation       237     HSTR052     Transportation by taxi     Transportation       238     HSTR053     Other local passenger transportation services     Transportation       239     HSTR054     Transportation by airplane     Transportation				
237     HSTR052     Transportation by taxi     Transportation       238     HSTR053     Other local passenger transportation services     Transportation       239     HSTR054     Transportation by airplane     Transportation				
238     HSTR053     Other local passenger transportation services     Transportation       239     HSTR054     Transportation by airplane     Transportation				
239 HSTR054 Transportation by airplane Transportation				
240 H51KU55 Iransportation by nighway bus Transportation		HSTR055	Transportation by highway bus	Transportation



		Description	Category
241	HSTR056 HSTR056A	Other inter-city passenger transportation services  All other inter-city passenger transportation services	Transportation Transportation
243	HSTR056B	Transportation by train	Transportation
244	HSTR057	Household moving, storage services and delivery services	Transportation
245	HSRE001	Recreation	Recreation
246	HSRE002	Recreation equipment and associated services	Recreation
247	HSRE005M	Children's toys and outdoor play equipment and accessories	Recreation
248	HSRE006	Video game systems and accessories (excluding for computers)	Recreation
249 250	HSRE007 HSRE008	Arts and craft materials  Sports and athletic equipment	Recreation Recreation
251	HSRE010	Computer equipment and supplies	Recreation
252	HSRE011	Computer hardware	Recreation
253	HSRE012	Computer software	Recreation
254	HSRE015	Computer supplies and other equipment	Recreation
255	HSRE110	Tablet computers	Recreation
256	HSRE016	Photographic goods and services	Recreation
257 258	HSRE017 HSRE020	Cameras and accessories  Photographers' services and other photographic services	Recreation Recreation
259	HSRE022	Collectors' items	Recreation
260	HSRE026	Other recreational equipment and related services	Recreation
261	HSRE021	Musical instruments, parts and accessories	Recreation
262	HSRE023	Camping, picnic equipment and accessories (excluding BBQs)	Recreation
263	HSRE024	Supplies and parts for recreational equipment	Recreation
264	HSRE040	Home entertainment equipment and services	Recreation
265 266	HSRE041 HSRE042	Home entertainment equipment  Audio equipment	Recreation Recreation
267	HSRE042	Portable audio equipment	Recreation
268	HSRE044	Non-portable audio equipment	Recreation
269	HSRE045	Video equipment	Recreation
270	HSRE046	Blu-ray players	Recreation
271	HSRE047	DVD players	Recreation
272	HSRE048	TVs, VCRs, video cameras, other TV/video components	Recreation
273 274	HSRE049 HSRE076	Home theatre systems  Pre-recorded media, downloads and audio/video media	Recreation Recreation
274	HSRE050	Pre-recorded audio and video cassette tapes, CDs and DVDs	Recreation
276	HSRE051M	Blank audio and video tapes, CDs, DVDs and iTunes and other music downloads	Recreation
277	HSRE052	Home entertainment services	Recreation
278	HSRE060	Recreation services	Recreation
279	HSRE061	Entertainment	Recreation
280	HSRE062	Movie theatres	Recreation
281 282	HSRE063 HSRE066	Live sporting and performing arts events Other admission fees (e.g. museums, zoos)	Recreation Recreation
283	HSRE067	Cablevision and satellite services	Recreation
284	HSRE070	Use of recreation facilities	Recreation
285	HSRE071	Fees for sports, sports and recreation facilities, and health clubs	Recreation
286	HSRE073	Children's camps	Recreation
287	HSRE074	Package trips	Recreation
288 289	HSRE078 HSRV001	Other recreational activities and services Recreation vehicles and associated services	Recreation Recreation
290	HSRV001	Purchase of recreational vehicles	Recreation
291	HSRV003	Purchase of motorcycles and snowmobiles	Recreation
292	HSRV001A	Motorcycles	Recreation
293	HSRV001B	Snowmobiles	Recreation
	HSRV004	All-terrain vehicles (ATVs)	Recreation
295	HSRV005	Purchase of other recreational vehicles	Recreation
296 297	HSRV001D HSRV001M1	Travel trailers  Non-motorized watercrafts and Motorized watercrafts	Recreation Recreation
298	HSRV001M1		Recreation
299	HSRV001M2	Bicycles, parts and accessories	Recreation
300	HSRV010	Operation of recreational vehicles	Recreation
301	HSRV011	Insurance premiums for recreational vehicles	Recreation
302	HSRV012	Registration fees and licenses for recreational vehicles	Recreation
303	HSRV016	Parking, airport fees; boat storage and harbour dues	Recreation
304 305	HSRV013 HSRV015M	Rented and leased recreational vehicles  Supplies and parts for recreational vehicles and other expenses for operation of recreational vehicle	Recreation
305	HSPC001	Personal care	Recreation Personal Care
307	HSPC002	Personal care products	Personal Care
308	HSPC003	Hair care products	Personal Care
309	HSPC004	Makeup, skin care, manicure and fragrance products	Personal Care
310	HSPC004A	Makeup, skin care and manicure products	Personal Care
311	HSPC004B	Fragrance products	Personal Care
312	HSPC005	Personal deodorants	Personal Care
313 314	HSPC006 HSPC007	Body soaps Oral hygiene products	Personal Care Personal Care
314	HSPC007	Disposable diapers	Personal Care Personal Care
316	HSPC030	Other personal care supplies and equipment	Personal Care
317	HSPC009	Electric hair-styling and personal care appliances	Personal Care
318	HSPC011	Feminine hygiene product	Personal Care
	HSPC012	All other personal care supplies and equipment	Personal Care
320	HSPC020	Personal care services	Personal Care



			1.
Order		Description Hair grouping services	Category
321 322	HSPC021 HSPC023	Hair grooming services Other personal care services	Personal Care Personal Care
323	HSCL001	Clothing	Clothing
324	HSCF001	Women's and girls' clothing (4 years and over)	Clothing
325	HSCF101	Women's and Girls' wear (4 to 14 years old)	Clothing
326	HSCF001G	Girls (aged 4 to 14): Clothing	Clothing
327	HSCF001H	Girls (aged 4 to 14): Athletic footwear	Clothing
328	HSCF001I	Girls (aged 4 to 14): Other footwear	Clothing
329 330	HSCF001J HSCF001M	Girls (aged 4 to 14): Accessories	Clothing
331	HSCF201	Girls (aged 4 to 14): Watches and Jewellery  Women's and Girls' wear (15 years old and over)	Clothing Clothing
332	HSCF001A	Women (aged 15 and over): Clothing	Clothing
333	HSCF001B	Women (aged 15 and over): Athletic footwear	Clothing
334	HSCF001C	Women (aged 15 and over): Other footwear	Clothing
335	HSCF001D	Women (aged 15 and over): Accessories	Clothing
336	HSCF001E	Women (aged 15 and over): Watches	Clothing
337	HSCF001F	Women (aged 15 and over): Jewellery	Clothing
338 339	HSCM001 HSCM101	Men's and boys' clothing (4 years and over)  Men's and Boys' wear (4 to 14 years old)	Clothing
340	HSCM001G	Boys (aged 4 to 14): Clothing	Clothing
341	HSCM001H	Boys (aged 4 to 14): Athletic footwear	Clothing
342	HSCM001I	Boys (aged 4 to 14): Other footwear	Clothing
343	HSCM001J	Boys (aged 4 to 14): Accessories	Clothing
344	HSCM001M	Boys (aged 4 to 14): Watches and Jewellery	Clothing
345	HSCM201	Men's and Boys' wear (15 years old and over)	Clothing
346 347	HSCM001A HSCM001B	Men (aged 15 and over): Clothing  Men (aged 15 and over): Athletic footwear	Clothing Clothing
348	HSCM001C	Men (aged 15 and over): Other footwear	Clothing
349	HSCM001D	Men (aged 15 and over): Accessories	Clothing
350	HSCM001E	Men (aged 15 and over): Watches	Clothing
351	HSCM001F	Men (aged 15 and over): Jewellery	Clothing
352	HSCI001	Children's wear (under 4 years)	Clothing
353	HSCI002	Children's clothing (under 4 years old)	Clothing
354 355	HSCI004 HSCT010	Children's footwear (under 4 years old)  Clothing gifts to non-household members	Clothing Clothing
356	HSCT010	Gifts of footwear for non-household members (aged 12 and under)	Clothing
357	HSCT012	Gifts of footwear for non-household members (aged 12 and uniter)	Clothing
358	HSCT013	Gifts of clothing, accessories or jewellery for non-household members	Clothing
359	HSCL007	Clothing fabric, yarn, thread, and other notions	Clothing
360	HSCL010	Clothing services	Clothing
361	HSCL011	Laundry and dry-cleaning services	Clothing
362	HSCL012	Laundromats and self-service dry cleaning	Clothing
363 364	HSCL013 HSED002	Clothing rental, tailoring, alteration and other services Education	Clothing Education
365	HSED003	Total tuition fees	Education
366	HSED004	Tuition fees for kindergarten, elementary and secondary schools	Education
367	HSED005	Tuition fees for university	Education
368	HSED006	Tuition fees for other post-secondary education	Education
369	HSED007	Other educational service expenditures	Education
370	HSED008	Other courses and lessons Textbooks and school supplies	Education
371 372	HSED030 HSED010	School supplies	Education Education
373	HSED020	Textbooks	Education
374	HSRO001	Reading materials and other printed matter	Reading Materials and Other Printed Matter
375	HSRO002	Newspapers	Reading Materials and Other Printed Matter
376	HSRO003	Magazines and periodicals	Reading Materials and Other Printed Matter
377	HSRO004	Books and pamphlets (excluding school books)	Reading Materials and Other Printed Matter
378	HSRO005	Maps, sheet music and other printed matter	Reading Materials and Other Printed Matter
379 380	HSRO006 HSTA001	Services related to reading materials (e.g. library fees)  Tobacco products and alcoholic beverages	Reading Materials and Other Printed Matter Tobacco and Alcohol
381	HSTA001	Tobacco products and arconoric beverages  Tobacco products and smokers' supplies	Tobacco and Alcohol
382	HSTA002A	Cigarettes	Tobacco and Alcohol
383	HSTA002B	Other tobacco products and smokers' supplies	Tobacco and Alcohol
384	HSTA005	Alcoholic beverages	Tobacco and Alcohol
385	HSTA006	Alcoholic beverages served on licensed premises	Tobacco and Alcohol
386	HSTA007	Alcoholic beverages purchased from stores	Tobacco and Alcohol
387	HSGC001	Games of chance	Games of Chance
388 389	HSGC002 HSGC003	Government-run lotteries Other games of chance	Games of Chance Games of Chance
390	HSGC003C	Non-government lotteries and raffle tickets	Games of Chance
391	HSGC010	Casinos, bingos and gaming machines	Games of Chance
392	HSME001	Miscellaneous expenditures	Miscellaneous Expenditures
393	HSME002	Financial services	Miscellaneous Expenditures
394	HSME003	Service charges for banks and other financial institutions	Miscellaneous Expenditures
395	HSME004	Stock and bond commissions	Miscellaneous Expenditures
396	HSME005	Administration fees for brokers and others	Miscellaneous Expenditures
397	HSME006	Other financial services	Miscellaneous Expenditures
398 399	HSME010 HSME011	Total of other miscellaneous goods and services  Deposits, fines, and lost or stolen money	Miscellaneous Expenditures Miscellaneous Expenditures
400	HSME012	Legal services not related to dwellings	Miscellaneous Expenditures
			Jenancous Expenditures



	Variable	Description	Category
	HSME013	Dues to unions and professional associations	Miscellaneous Expenditures
	HSME014	Contributions and dues for social clubs and other social organisations	Miscellaneous Expenditures
	HSME015	Funeral services, cemetery plots and upkeep, and tombstones	Miscellaneous Expenditures
	HSME115	Funeral services (excluding pre-paid funeral services)	Miscellaneous Expenditures
405	HSME215	Pre-paid funeral services	Miscellaneous Expenditures
406	HSME016	Government services	Miscellaneous Expenditures
407	HSME017	Wholesale/retail memberships	Miscellaneous Expenditures
408	HSME019	Recycling fees and other environmental fees	Miscellaneous Expenditures
409	HSME020	Other general expenditures	Miscellaneous Expenditures
410	HSME021	Other goods and services	Miscellaneous Expenditures
411	HSEP001	Total personal insurance premiums and retirement/pension contributions	Personal Insurance and Pension
412	HSEP002	Employment and Quebec parental insurance premiums	Personal Insurance and Pension
413	HSEP008	Employment insurance premiums	Personal Insurance and Pension
414	HSEP009	Quebec parental insurance premiums	Personal Insurance and Pension
415	HSEP003	Retirement and pension fund payments	Personal Insurance and Pension
416	HSEP004	Total Canada/Quebec Pension Plan payments	Personal Insurance and Pension
	HSEP005	Payments to retirement or pension funds	Personal Insurance and Pension
	HSEP006	Annuity contracts and transfers to RRIFs	Personal Insurance and Pension
	HSEP007	Premiums on life, term and endowment insurance	Personal Insurance and Pension
	HSMG001	Total money gifts, contributions and support payments	Gifts of Money and Contributions
	HSMG002	Total money gifts and support payments	Gifts of Money and Contributions
	HSMG003	Gifts, contributions and support payments to non-household members, living in Canada	Gifts of Money and Contributions
	HSMG004	Gifts, contributions and support payments to non-household members, living outside Canada	Gifts of Money and Contributions
	HSMG005	Support payments to a former spouse or partner	Gifts of Money and Contributions
	HSMG006	Total charitable contributions	Gifts of Money and Contributions
	HSMG007		·
	HSMG008	Charitable contributions to religious organizations  Contributions to other charitable organizations	Gifts of Money and Contributions Gifts of Money and Contributions
		Total non-current consumption	
	HSTE001ZB		Real Estate
	HSWH002	Improvements and alterations to owned principal residence	Real Estate
	HSWH003A	Exterior additions or extensions	Real Estate
	HSWH003B	Interior additions or extensions	Real Estate
	HSWH005	Insulation	Real Estate
	HSWH006	Fences, driveways, patios, swimming pools, hot tubs and major landscaping projects	Real Estate
	HSWH007	Complete re-roofing	Real Estate
	HSWH008	Eavestroughing	Real Estate
	HSWH009M	Concrete basement floor, exterior walls, siding, soffits, facia, chimneys and foundations	Real Estate
	HSWH010A	Windows and exterior doors	Real Estate
	HSWH010B	Interior windows and doors	Real Estate
	HSWH011	Hard surface flooring	Real Estate
	HSWH012	Plumbing fixtures and equipment	Real Estate
	HSWH013	Septic systems and wells	Real Estate
	HSWH014	Heating and/or air conditioning equipment	Real Estate
443	HSWH015	Home Security Devices	Real Estate
	HSWH016	Central vacuums	Real Estate
	HSWH017	Other	Real Estate
446	HSWH100	Renovating/remodelling of rooms	Real Estate
447	HSWH101	Finishing the basement	Real Estate
448	HSWH002B	Improvements and alterations to owned principal residence	Real Estate
449	HSOI010	Contract work or hired labour for improvements and alterations	Real Estate
450	HSOI010Z	Non-contract work or hired labour for improvements and alterations	Real Estate
451	HSWH028	Improvements and alterations to vacation homes	Real Estate
	HSWH040	Net purchase price of owned residences	Real Estate
	HSWH021	Purchase of home(s)	Real Estate
	HSWH022	Sale of home(s)	Real Estate
	HSWH041	Net purchase price of owned secondary residences	Real Estate
	HSWH026	Purchase of vacation home(s)	Real Estate
	HSWH027	Sale of vacation home(s)	Real Estate
	HSWH042	Net purchase price of other owned properties	Real Estate
	HSWH031	Purchase of other property(ies)	Real Estate
	HSWH032	Sale of other property(ies).	Real Estate
	HSTT001B	Total expenditure	Goods and Services by Purchase Method
	113110018		
	neceuna	Goods and sorvices purchased outside Canada	Goods and Services by Burchase Mathed
462	HSGS002 HSGS000Z	Goods and services purchased outside Canada Other	Goods and Services by Purchase Method Goods and Services by Purchase Method